











For more than 50 years, FLEXELEC has specialized in the design and production of flexible heating elements for all kinds of temperature maintenance.

The flexible heating elements designed by FLEXELEC owe their efficiency to three main characteristics:

- They can physically adapt to the most complex shapes for optimal energy and heat efficiency.
- They are easy to fit, which means that they can be used quickly to equip installations in which space is at a premium.
- In most situations their operating costs, in relation to the investment involved, make them the most economical option. This is due to the fact that they are made to measure.

As a back-up to its production facility, FLEXELEC provides you with attentive and reactive staff who will assist you in your projects from start to finish. From design stage to the production of prototypes, we help you find the best solutions from both the technical and economic standpoints.

Our skills have been built up through constant product development. This means that today we can provide our customers with innovative solutions for a wide range of applications.

The refrigeration, building, transport, petrochemical and aeronautical industries are just some of the sectors to benefit from our know-how.

Choose Flexelec, and you'll soon see that you are at the focus of our attention.









Every day our engineering and technical staff work on developing new versions of our products to meet with the most demanding needs. Our ability to understand and adapt to the problems you are confronted with means that our product ranges are constantly being renewed and enriched in the quest for relevant and longlasting solutions.

teamwork



COMMITTED to INNOVATION and QUALITY

FLEXELEC's range of flexible heating elements is manufactured in accordance with quality requirements, not only from the technical standpoint, but also in the way in which our different departments work closely with each other and with our clients.

FLEXELEC has held ISO 9001 certification since 1994 and is proud to add every year to the list of countries in which its products are certified. This is just reward for our active policy and everyone's involvement.

The thermal, electrical, chemical and mechanical characteristics of our products are designed, validated and checked in our laboratory throughout the manufacturing process and then monitored during the years they are in production for optimum safety and traceability.



innovation

quality































A REFERENCE GUIDE

Our catalogue is available on request in several languages and is up-dated on our website. It is intended to provide help with solving your technical issues.

You'll find our complete range of cables and flexible heating elements for temperature maintenance systems.

After the contents page, a guide organised by type of application will help you find your way around the catalogue and identify the products you're interested in.

The body of the catalogue presents the technical specifications for each product, including the following essential aspects:

- the main application
- $\,\blacksquare\,$ an illustration of the product and the way it is built
- the characteristics and options available as standard
- $\,\blacksquare\,\,$ the main ways in which the product can be used
- highlights of relevant certifications or standards
- any accessories or related technical advice

In the final part of the catalogue, glossaries and segmented questionnaires will help you take the first steps towards choosing the product which corresponds to your needs, and to find the answers to a number of technical questions for yourselves.



Icons used

REFRIGERATION



windows, cabinets and wine storage units



Refrigerating compressors



Cold rooms doors



Refrigerating units and air conditioning







Heat pumps

Cold room floors

BUILDING INDUSTRY



Cold water supply



Gutters and roofing



Hot water supply



Inside / outside flooring



Tunnels and pits



Access ramps



Fire networks and safety



Stadiums



Roads and circuits



Skating rinks



Heliports

INDUSTRY



Petrochemical



Plastic and composite materials



Chemical



Adhesives





Electric motors

and cosmetics







Aeronautics



Medical, pharmaceutical



TRANSPORT



Railway



Metros



MISCELLANEOUS APPLICATIONS



Aquariums and terrariums



Aerials



Special machines and instrumentation



Cash dispensers



Laboratories



Wind generators



Drinking troughs



Vacuum pumps



Printing industry



Batteries



Weather forecasting

Sports equipment



Billiard tables



Horticulture



BRAND NAMES USED

All the brand names given below are registered trademarks of FLEXELEC, Omerin group:

FLEXELEC®

: COMPANY NAME AND GENERAL TRADEMARK OF ALL PRODUCTS MADE BY FLEXELEC SAS.

FLEXCORD®

: HEATING CORDS

FLEXUNIT®

: HEATING CABLES

FLEXDRAIN®

: DRAIN-LINE CABLES

FLEXTAPE®

: HEATING TAPES

STOPGEL®

: READY-TO-USE CABLES ANTIFREEZE®: READY-TO-USE CABLES

FLEXTRACE®: ELECTRIC HEAT TRACING CABLES

FLEXFLOOR®: UNDERFLOOR HEATING

FLEXBELT® FLEXMAT®

: HEATING BELTS : HEATING MATS

FLEXPLATE®

FLEXDRUM®

: HEATING PLATES

: DRUM HEATERS

FLEXKIT®

: ACCESSORIES



All brands, trade names, photos and illustrations in this catalogue are the property of FLEXELEC SAS and the Omerin group. All rights reserved, in keeping with industrial property laws. Any unauthorised use will lead to prosecution.





CONTENTS

GUIDE BY TYPE OF APPLICATION		10
REFRIGERATION		10
BUILDING INDUSTRY		12
INDUSTRY		14
TRANSPORT		16
MISCELLANEOUS APPLICATIONS		18
FLEXCORD®	HEATING CORDS	21
C1P - C1P/T - C1P/I	PVC INSULATED CORDS	22
C1S - C1S/T - C1S/I	SILICON ELASTOMER INSULATED CORDS	23
C1F - C1F/T - C1F/I	FLUOROPOLYMER INSULATED CORDS	24
FLEXUNIT®	HEATING CABLES	25
CP - CP/T - CP/TW - CP/I - CP/IW	PVC INSULATED CABLES	26
CS - CS/T - CS/TW - CS/I - CS/IW CP1	SILICON ELASTOMER INSULATED CABLES TERMINATED PVC INSULATED CABLES	27 28
CS1	TERMINATED FVC INSULATED CABLES TERMINATED SILICON ELASTOMER INSULATED CABLES	
CS2 - CS2/T - CS2/TW- CS2/I- CS2/IW	SILICON ELASTOMER INSULATED CABLES	30
CV/I	GLASS FIBRE INSULATED CABLES	31
TUY	FLEXIBLE HEATED HOSES	32
FLEXDRAIN [®]	DRAIN-LINE CABLES	33
CSC - CSC/T - CSC/I - CSC/TS	SILICON ELASTOMER INSULATED DRAIN-LINE CABLES	34
CSC2 CSC2K	SILICON ELASTOMER INSULATED DRAIN-LINE CABLES SILICON ELASTOMER INSULATED DRAIN-LINE CABLES WITH INTEGRATED THERMOSTAT	35 36
CSC2M	SILICON ELASTOMER INSULATED DRAIN-LINE CABLES	
FLEXTAPE®	MICRO SIZE FOR REFRIGERATION HEATING TAPES	38
RP - RP/T - RP/I	PVC INSULATED TAPES	39
RS - RS/T - RS/I RSV	SILICON ELASTOMER INSULATED TAPES ANTI-CONDENSATION TAPES FOR ELECTRIC MOTORS	40 41
RV/I	GLASS FIBRE INSULATED TAPES	42
RVR	SILICA FIBRE INSULATED TAPES	43
STOPGEL® - ANTIFREEZE	. ®	O 44
STOPGEL - ANTIFREEZE	READY-TO-USE CABLES	45
FLEXTRACE®	ELECTRIC HEAT-TRACING CABLES	46
FSH2/TP	SELF-REGULATING CABLES FOR TEMPERATURE MAINTENAN	NCE 47
FSJ - FSJ/T - FSJ/TP	SELF-REGULATING CABLES	48
FSO - FSO/T - FSO/TP	SELF-REGULATING CABLES	49
FST - FST/T - FST/I - FST/TP - FST/TF FSX - FSX/T - FSX/I - FSX/TF	SELF-REGULATING CABLES SELF-REGULATING CABLES	50 51
FTC	CONSTANT POWER CABLES FOR GUTTERS	52
FTP - FTP/T - FTP/I - FTP/TP	PVC INSULATED CONSTANT POWER CABLES	53
FTP0 - FTP0/T - FTP0/TP	PVC INSULATED CONSTANT POWER CABLES	
	FOR REFRIGERATION	54



	SILICON ELASTOMER INSULATED CONSTANT POWER CABLES SILICON ELASTOMER INSULATED CONSTANT POWER CABLES	55
TS0 - FTS0/T - FTS0/TS	FOR REFRIGERATION	56
TSL/TF - FTSL/TS	CONSTANT POWER CABLES WITH SELF-LIMITING EFFECT	57
TSM - FTSM/T	SILICON ELASTOMER INSULATED CONSTANT POWER CABLES	37
TOW TOWN	MICRO SIZE FOR REFRIGERATION	58
TS3/IS - FTS3/IF	HIGH POWER CONSTANT POWER CABLES	59
TTH - FTTH/T - FTTH/I - FTTH/TF- FTTH/IS	FLUOROPOLYMER INSULATED CONSTANT POWER CABLES	60
TX1	POLYETHYLEN INSULATED CONSTANT POWER CABLES	61
C1FS/I - C2FS/I - C3FS/I	LONG CABLES AND TAPES	62
24FS/IS	LONG CABLES AND TAPES	63
SR - SRHT	LONG CABLES AND TAPES	64-65
FE/CGE/ATEX - ZFA/CGA/ATEX	ATEX FLUOROPOLYMER INSULATED CONSTANT POWER CABLES	66
FLEXFLOOR®	UNDERFLOOR HEATING CABLES	67
(Y - KYCY	CABLES FOR UNDERFLOOR HEATING	68
(YCYR	SERIES CABLES FOR UNDERFLOOR HEATING	69
(YX	SERIES CABLES FOR ROAD HEATING	70
FLEXBELT [®]	HEATING BELTS	71
FCH FCHK	HEATING BELTS FOR REFRIGERATION COMPRESSORS HEATING BELTS WITH INTEGRATED THERMOSTAT	72
	FOR REFRIGERATION COMPRESSORS	73
FLEXMAT®	HEATING MATS	74
4	ALUMINIUM MATS	75
т - TA - TV - TP	SILICON ELASTOMER INSULATED MATS	76-77
FLEXPLATE®	HEATING PLATES	<u>78</u>
PLA	HEATING PLATES	79
EL EXDELIM®	DDIIM HEATEDS	80
	DRUM HEATERS SILICON ELASTOMED INSULATED DOLIM HEATERS	80
FLEXDRUM®	DRUM HEATERS SILICON ELASTOMER INSULATED DRUM HEATERS	80 81
CF - TCF/TV	SILICON ELASTOMER INSULATED DRUM HEATERS	81
CF - TCF/TV		
CF - TCF/TV	SILICON ELASTOMER INSULATED DRUM HEATERS	81
CF - TCF/TV FLEXKIT® FERMINATION	SILICON ELASTOMER INSULATED DRUM HEATERS ACCESSORIES	81
TCF - TCF/TV FLEXKIT® TERMINATION MOUNTING	SILICON ELASTOMER INSULATED DRUM HEATERS ACCESSORIES CONNECTION KITS	81 82 83
FLEXKIT® FERMINATION MOUNTING FX/AT2 - FX/AT - FX/ST	SILICON ELASTOMER INSULATED DRUM HEATERS ACCESSORIES CONNECTION KITS FITTING ACCESSORIES	81 82 83 84
FLEXKIT® FERMINATION MOUNTING FX/AT2 - FX/AT - FX/ST FX/TM3	SILICON ELASTOMER INSULATED DRUM HEATERS ACCESSORIES CONNECTION KITS FITTING ACCESSORIES THERMOSTATS	81 82 83 84 85
FLEXKIT® FERMINATION MOUNTING FX/AT2 - FX/AT - FX/ST FX/TM3 FX/CDM2	SILICON ELASTOMER INSULATED DRUM HEATERS ACCESSORIES CONNECTION KITS FITTING ACCESSORIES THERMOSTATS ELECTRONIC THERMOSTATS	81 82 83 84 85 86
FLEXKIT® FERMINATION MOUNTING FX/AT2 - FX/AT - FX/ST FX/TM3 FX/CDM2 FX/CDM3	SILICON ELASTOMER INSULATED DRUM HEATERS ACCESSORIES CONNECTION KITS FITTING ACCESSORIES THERMOSTATS ELECTRONIC THERMOSTATS HYGROTHERMOSTATS	82 83 84 85 86 87
FLEXKIT® FERMINATION MOUNTING FX/AT2 - FX/AT - FX/ST FX/TM3 FX/CDM2 FX/CDM3	SILICON ELASTOMER INSULATED DRUM HEATERS ACCESSORIES CONNECTION KITS FITTING ACCESSORIES THERMOSTATS ELECTRONIC THERMOSTATS HYGROTHERMOSTATS HYGROTHERMOSTATS HYGROTHERMOSTATS	81 82 83 84 85 86 87 88 89
FLEXKIT® TERMINATION MOUNTING FX/AT2 - FX/AT - FX/ST FX/CDM2 FX/CDM3 FX/DC1P FECHNICAL GUIDE	ACCESSORIES CONNECTION KITS FITTING ACCESSORIES THERMOSTATS ELECTRONIC THERMOSTATS HYGROTHERMOSTATS HYGROTHERMOSTATS POWER MODULATORS	81 82 83 84 85 86 87 88 89
FLEXKIT® FLEXKIT® FERMINATION MOUNTING FEX/AT2 - FX/AT - FX/ST FEX/CDM2 FEX/CDM2 FEX/CDM3 FEX/DC1P FECHNICAL GUIDE GENERAL INSTALLATION CONDIT	ACCESSORIES CONNECTION KITS FITTING ACCESSORIES THERMOSTATS ELECTRONIC THERMOSTATS HYGROTHERMOSTATS HYGROTHERMOSTATS POWER MODULATORS	81 82 83 84 85 86 87 88 89
FLEXKIT® FERMINATION MOUNTING FX/AT2 - FX/AT - FX/ST FX/CDM2 FX/CDM3 FX/DC1P FECHNICAL GUIDE GENERAL INSTALLATION CONDIT PIPING QUESTIONNAIRES	ACCESSORIES CONNECTION KITS FITTING ACCESSORIES THERMOSTATS ELECTRONIC THERMOSTATS HYGROTHERMOSTATS HYGROTHERMOSTATS POWER MODULATORS	81 82 83 84 85 86 87 88 89 90 90-93 94
FLEXKIT® FERMINATION MOUNTING FX/AT2 - FX/AT - FX/ST FX/CDM2 FX/CDM3 FX/DC1P FECHNICAL GUIDE GENERAL INSTALLATION CONDIT PIPING QUESTIONNAIRES VESSEL - HOPPER QUESTIONNA	ACCESSORIES CONNECTION KITS FITTING ACCESSORIES THERMOSTATS ELECTRONIC THERMOSTATS HYGROTHERMOSTATS HYGROTHERMOSTATS POWER MODULATORS	81 82 83 84 85 86 87 88 89 90 90-93 94 95
FLEXKIT® FLEXKIT® FERMINATION MOUNTING FX/AT2 - FX/AT - FX/ST FX/CDM2 FX/CDM3 FX/DC1P FECHNICAL GUIDE GENERAL INSTALLATION CONDIT PIPING QUESTIONNAIRES VESSEL - HOPPER QUESTIONNAIRES	ACCESSORIES CONNECTION KITS FITTING ACCESSORIES THERMOSTATS ELECTRONIC THERMOSTATS HYGROTHERMOSTATS HYGROTHERMOSTATS POWER MODULATORS	81 82 83 84 85 86 87 88 89 90 90-93 94 95 96
FLEXKIT® FERMINATION MOUNTING FX/AT2 - FX/AT - FX/ST FX/CDM2 FX/CDM3 FX/DC1P FECHNICAL GUIDE GENERAL INSTALLATION CONDIT PIPING QUESTIONNAIRES VESSEL - HOPPER QUESTIONNA	ACCESSORIES CONNECTION KITS FITTING ACCESSORIES THERMOSTATS ELECTRONIC THERMOSTATS HYGROTHERMOSTATS HYGROTHERMOSTATS POWER MODULATORS	81 82 83 84 85 86 87 88 89 90 90-93 94 95

REFRIGERATION



WINDOWS, DISPLAY CABINETS and WINE STORAGE

Prevent mist or frost forming when opening glass doors by fitting a heating flex in the frames.

FLEXELEC products:

FLEXUNIT	CP - CP/T - CP/TW - CP/I - CP/IW	p 26
	CS - CS/T - CS/TW - CS/I - CS/IW	. p 27
	CP1	p 28
	CS1	p 29
	CS2 - CS2/T - CS2/TW	p 30

Prevent seals from sticking due to freezing in equipment running at below-zero temperatures and enable doors to open and close by fitting a heating element in the frames.

FLEXELEC products:

FLEXUNIT	CP - CP/T - CP/TW - CP/I - CP/IW CS - CS/T - CS/TW - CS/I - CS/IW CP1 CS1 CS2 - CS2/T - CS2/TW	p 27 p 28 p 29
FLEXTRACE	FTS0 - FTS0/T - FTS0/TS	p 56

Allow water from defrost cycles to flow freely or help it to evaporate by internal or external tracing of piping, collector spouts or trays.

FTSM - FTSM/T

FLEXELEC products:

FLEXDRAIN	CSC - CSC/T - CSC/I - CSC/TS	p 34
	CSC2	p 35
	CSC2M	p 37



COLD ROOM DOORS

Heat seals to allow doors to open and close by including a heating flex in a groove made in the frame opposite the seal. This stops the door from sticking due to freezing.

FLEXELEC products:

FLEXUNIT	CP - CP/T - CP/TW - CP/I - CP/IW CS - CS/T - CS/TW - CS/I - CS/IW CP1 CS1 CS2 - CS2/T - CS2/TW	p 27 p 28 p 29
FLEXTRACE	FSJ - FSJ/T - FSJ/TP FTS0 - FTS0/T - FTS0/TS FTSM - FTSM/T	p 54



p 58

EVAPORATORS

Allow water from defrost cycles to flow: an aluminium heating fabric is laid inside the collector tray. When the outlet pipe is located inside the cold room, a special heating flex is laid inside it

FLEXELEC products:

FLEXDRAIN	CSC - CS	C/T - CSC/I	p 34
	CSC2	180	p 35
	CSC2M	The second second	p 37

FLEXMAT A

675

Flexible heating elements are used for many applications in the refrigeration industry, which is a major area of innovation and development for FLEXELEC products. These heating elements are always essential for the equipment to function properly, whether they are fitted in cold rooms, refrigerated vehicles or in supermarkets.



COLD ROOM FLOORS

- Maintain the temperature of concrete sub-bases by making a thermal barrier under the insulation. This prevents condensation which, as it expands due to freezing, could damage the floor of the building.
- Prevent ice from forming on the surface of the floor by laying the heating cable in the top concrete slab above the insulation, at the entrances and exits of freezing tunnels, unloading docks, etc...

FLEXELEC products:

FLEXFLOOR	KYCY	p 6	86
	KYCYR	p 6	39



REFRIGERATING COMPRESSOR

Separate the coolant from the lubricating oil by fitting a heating collar around the compressor: this will protect against the absorption phenomenon caused by the low temperatures.

FLEXELEC products:

FLEXBELT	FCHK	•
FLEXMAT	A	p 75



REFRIGERATING UNITS and AIR CONDITIONING

Protect fluids circulating in exchangers, pumps, collectors, tanks and piping from freezing, to guard against malfunctioning and flow interference.

FLEXELEC products:

FLEXDRAIN	CSC2 CSC2K CSC2M	p 36
FLEXTRACE	FSJ - FSJ/T - FSJ/TP FTP0 - FTP0/T - FTP0/TP FTS0 - FTS0/T - FTS0/TS FTSM - FTSM/T	p 54
FLEXBELT	FCH FCHK	p 72
FLEXMAT	Α	p 75



HEAT PUMPS

Prevent ice from forming and assist evaporation by including a heating cable in the bottom of the tank or along drain pipes.

FLEXDRAIN	CSC2	p 35
	CSC2K	p 36
	CSC2M	
FLEXTRACE	FSJ - FSJ/T - FSJ/TP	
	FTP0 - FTP0/T - FTP0/TP	p 54
	FTS0 - FTS0/T - FTS0/TS	p 56
ELEVMAT	۸	75



GUIDE BY TYPE OF APPLICATION

CONSTRUCION



COLD WATER SUPPLY

Protect the water supply in housing, garages, car parks, gardens or on the roofs of buildings whose pipes need to be protected against freezing in winter. As heat insulation has made great progress, piping now runs through colder and colder areas. Not only do they need to be lagged, but also heat losses must be offset to prevent freezing.

FLEXELEC products:

FLEXTAPE	RP - RP/T - RP/I RS - RS/T - RS/I		
STOPGEL - A	ANTIFREEZE	р	45
FLEXTRACE	FSO - FSO/T - FSO/TP FST - FST/T - FST/I - FST/TP - FST/TF FTP - FTP/T - FTP/I - FTP/TP FTSH - FTSH/T - FTSH/I - FTSH/TS - FTSH/T	р р Fр	50 53



HOT WATER SUPPLY

Reduce water consumption when the tap-off point is distant from the boiler. In hotels, schools, leisure centers, offices and shopping centers, major savings can be made by not having to waste water while waiting until it runs hot. To achieve this, a heating cable is simply run along the piping under the lagging. This system can also be used in certain cases for periodic destruction of legionnaires' disease bacteria.

FLEXELEC products:

FLEXTRACE	FSH2/TP	p 47
	FTP - FTP/T - FTP/I - FTP/TP	p 53
	FTSH - FTSH/T - FTSH/I - FTSH/TS - FTSH/TF	n 55



TUNNELS AND PITS

As in the Channel Tunnel, flexible heating elements are used to keep fire mains and water mains up to temperature over very large distances.

FLEXELEC products:

FLEXTRACE	C1FS/I - C2FS/I - R3FS/I	p 62
	C4FS/IS	p 63
	SR - SRHT	p 64-65



FIRE NETWORKS and SAFETY SHOWERS

Make sure that water is supplied to fire hydrants and safety showers. Whatever the climate, it is vital that emergency services have operational equipment available, or automatic systems come into action as quickly and as efficiently as possible.

FLEXELEC products:

FLEXTAPE	RP - RP/T - RP/I RS - RS/T - RS/I	
FLEXTRACE	FSO - FSO/T - FSO/TP FST - FST/T - FST/I - FST/TP - FST/TF FTP - FTP/T - FTP/I - FTP/TP ETSH - FTSH/I - FTSH/I - FTSH/I - FTSH/I	p 50 p 53



ROADS and CIRCUITS

Prevent accidents on steep gradients of urban road networks, or enable vehicle testing circuits to be used for longer in the year by removing snow and stopping black ice from forming. Specially developed heating cables can be incorporated directly into the road surface while it is being laid.

FLEXELEC products:

FLEXFLOOR KYX

-- p 70

Fluidify bitumen and binder materials during road works by high temperature heat-tracing of piping, pumps and underpasses.

FLEXELEC products:

FTSL/TF - FTSL/TS p 60 FTSL/TF - FTSL/TS



HELISTATIONS

Make helicopter landing safer and make it easier for emergency medical teams to arrive on the scene by fitting heating cables that activate in the event of harsh weather conditions. Helistations or walkways are generally made of concrete or metal.

FLEXFLOOR	KYCY	p 68
	KYCYR	p 69

People working in the building and public works sectors have to handle a great many situations in which it is essential to maintain constant temperatures.

Flexible heating elements are needed for this, either during building work or afterwards when the buildings are being used.



GUTTERS and ROOFING

Stop snow and ice from building up in gutters, roof valleys, drainpipes or roofs. If these drainage systems are out of action, water could overflow and damage facades. Similarly, icicles that have formed along roof edges can be dangerous for passers-by, and snow building up on roofs with a small gradient can weaken the structure of the building.

FLEXELEC products:

FLEXTRACE	FTC FST/TP/30	•
FLEXFLOOR	KYCY KYCYR	•



INSIDE / OUTSIDE FLOORING

Make use of the accumulating capacity of concrete slabs to heat rooms or patios by means of heating cables set into the slab. Underfloor heating is very comfortable as the temperature is the same throughout the room with fewer fluctuations. The system also takes up less space than conventional heating systems.

FLEXELEC products:

FLEXFLOOR	KYCY	р	68
	KYCYR	p	69



ACCESS RAMPS

Keep accesses to shopping centers, hospitals, car park ramps, pedestrian crossings, walkways, bridges or loading dock platforms free from snow and black ice by using heating cables set into the concrete slab or asphalt.

FLEXELEC products:

FLEXFLOOR	KYCY	p 68
	KYCYR	p 69
	KYX	p 70



STADIUMS

Make sure that sports events or training sessions take place in the best possible conditions. By laying the heating cable under the playing field they can be used whatever the weather conditions. By keeping the grass free of snow as it falls and preventing it from freezing it will last significantly longer.

FLEXELEC products:

FLEXFLOOR KYX p 7)
-------------------	---



SKATING RINKS

Keep floor slabs at constant temperature by forming a thermal barrier under the insulation to prevent condensation from forming which, as it expands when freezing, could damage the floor of the building.

FLEXELEC products:

FLEXFLOOR	KYCY	р6	8
	KYCYR	p 6	9

Prevent ice removed during defrost cycles from building up and help it to run away by including a heating cable in the bottom of tanks, along gutters and drainpipes, etc...

FLEXTRACE	FTC	p 52
	FST/TP/30	p 50



GUIDE BY TYPE OF APPLICATION INDUSTRIE



PETROCHEMICAL

Keep process temperatures constant, often in extreme conditions on account of the hydrocarbons being transported, or if the environment has been classified as a dangerous zone. The electrical heat tracing has in this case to be ATEX-qualified as explosion-proof, both for the cable and the junction boxes.

The equipment traced can be gas or oil pipelines, conduits, tanks, pumps, etc...

FLEXELEC products:

FLEXTRACE	FSO - FSO/T - FSO/TP	p 49
	FST - FST/T - FST/I - FST/TP - FST/TF	p 50
	FSX - FSX/T - FSX/I - FSX/TF	p 51
	FTSH - FTSH/T - FTSH/I - FTSH/TS - FTSI	H/TF p 55
	FTSL/TF - FTSL/TS	p 57
	FTTH - FTTH/T - FTTH/I - FTTH/TF	р 59
	C1FS/I - C2FS/I - C3FS/I	p 61
	C4FS/IS	p 63
	SR - SRHT	p 64-65
	ZFE/CGE/ATEX - ZFA/CGA/ATEX	p 66



CHEMICAL

Heat or temper vessels and tanks containing corrosive substances by means of electrical heat tracing using heating cables or tapes that are highly resistant to different types of corrosion.

FLEXELEC products:

FLEXDRUM TCF - TCF/TV

FLEXTRACE	FSO - FSO/T - FSO/TP	
	FST - FST/T - FST/I - FST/TP - FST/TF	р 50
	FSX - FSX/T - FSX/I - FSX/TF	p 51
	FTSH - FTSH/T - FTSH/I - FTSH/TS - FTSH	H/TF p 55
	FTSL/TF - FTSL/TS	p 57
	FTTH - FTTH/T - FTTH/I - FTTH/TF	p 60
	C1FS/I - C2FS/I - C3FS/I	p 62
	C4FS/IS	p 63
	SR - SRHT	p 64-65
	ZFE/CGE/ATEX - ZFA/CGA/ATEX	р 66



AGRO-FOOD

Provide professionals, craftsmen or industrialists with perfectly tempered tools so that they can work with delicate ingredients in ideal conditions. Temperature control is also very important, especially for chocolate, glucose and certain oils which could be damaged by overheating.

FLEXELEC products:

FLEXUNIT	TUY	p 32
FLEXTRACE	FST - FST/T - FST/I - FST/TP - FST/TF	p 51 p 55
FLEXDRUM	TCF - TCF/TV	p 81



MILITARY

Protect on-board electronics in ships or planes, simulate heat sources for fine-tuning thermo-guided missiles: for such sensitive applications, customised flexible heating elements are used to attain extreme levels of performance and reliability.

FLEXELEC products:

FLEXMAT	T - TA - TV - TP	n 76-77



p 81

AERONAUTICAL

Control the manufacturing process for helicopter blades to check material uniformity by placing silicon heating mats provided with temperature probes during in situ repair or maintenance operations.

FLEXELEC products:///

FLEXMAT T - TA - TV - TP p 76-77

In an industrial environment, temperature control systems are essential for a number of manufacturing processes.

FLEXELEC product ranges meet with the most demanding quality, precision and durability criteria.



PLASTICS and COMPOSITE MATERIALS

Improve casting and drying during operations involving plastic moulding or resin impregnation of composite materials. Heating by means of flexible elements optimizes output rates and also quality by moulding to the complex shapes of the supports used.

FLEXELEC products:

FLEXCORD	C1S - C1S/T - C1S/I C1F - C1F/T - C1F/I	
FLEXUNIT	CS - CS/T - CS/TW - CS/I - CS/IW	•
FLEXMAT	T - TA - TV - TP	р 76-77



ADHESIVES

Control the temperature of adhesives, especially on flexible moving parts so that viscosity is always ideal without wasting time or materials when starting cycles. For this, hoses pipes are used to combine temperature and pressure constraints throughout the material transfer process.

FLEXELEC products:

FLEXUNIT	TUY	p 32	,
----------	-----	------	---



ELECTRIC MOTORS

Prevent short-circuit risks caused by condensation during cooling after using electric motors and occurring when restarting them. The special glass fibre heating tapes are approved for use in ATEX explosive environments.

FLEXELEC products:

FLEXTAPE	RSV	p 41



HOUSEHOLD ELECTRICAL

Produce a temperature cycle for a yoghurt maker, a towel dryer or, more surprisingly, for a portable footbath. The household electrical sector is a promising one for developing technical solutions using heating cords or cables.

FLEXELEC products:

FLEXCORD	C1P - C1P/T - C1P/I C1S - C1S/T - C1S/I C1F - C1F/T - C1F/I	p 23
FLEXUNIT	CP - CP/T - CP/TW - CP/I - CP/IW CS - CS/T - CS/TW - CS/I - CS/IW CP1 CS1 CS2 - CS2/T - CS2/TW	p 27 p 28 p 29



MEDICAL, PHARMACEUTICAL AND COSMETICS

Prepare optimum conditions in which to develop, produce or administer medicines, prostheses or creams by keeping control of molecule conservation temperature indicators and excipient viscosity.

FLEXUNIT	CP - CP/T - CP/TW - CP/I - CP/IW CS - CS/T - CS/TW - CS/I - CS/IW CP1 CS1 CS2 - CS2/T - CS2/TW	p 27 p 28 p 29
FLEXMAT	T - TA - TV - TP	р 76-77
FLEXDRUM	TCF - TCF/TV	p 81





RAILWAY SWITCHES


Prevent snow and ice from building up on railway switches to allow them to operate properly. The switches are heated by means of a heating cable held in place by a composite strip.

Guard rails and slides are heated with plates fitted in strings so that the distance between them can be adjusted to focus power at critical points.

This system makes it possible to reduce the installed power for each set of switches. Cables and plates for switches are fully sealed, with a particularly high insulation resistance.

FLEXELEC products:

FLEXPLATE	PLA	р	79
FI FXTRACE	FTS3/IS - FTS3/IF	n	50







METROS

FLEXELEC has developed a complete range of heating cables and fitting systems especially for heating metro tracks.

The cables are customised for each project. They can be powered at 750V, which makes for very long circuits.

Operating conditions are very severe and require maximum flexibility. The solution chosen must be precisely tailored to meet with this need..

For over 30 years, FLEXELEC has been designing, supplying and fitting systems for number of transport networks in France and abroad. Cities such as Turin relied on these technologies for their new infrastructures for the prestigious 2006 Winter Olympics.

Prevent ice or frost from forming on the third rail (pick-up rail) which drives the power car. Poor contact can lead to unscheduled stops and safety problems.

FLEXELEC products:

FLEXTRACE FTS3/IS -	FTS3/IF	p 59
		p 62
C4FS/IS		p 63
SR - SRH	Τ	p 64-65

Make sure that tyres adhere properly to tracks, especially on overhead sections.

FLEXTRACE	FTS3/IS - FTS3/IF	p 59
	C1FS/I - C2FS/I - C3FS/I	p 62
	C4FS/IS	p 63
	SR - SRHT	n 64-65



Rail transport is one of FLEXELEC's key areas of expertise. Innovatory solutions are proposed for an environment in which reliability and safety are paramount.









TRAINS

From the power car to the coaches, modern trains need efficient heating systems for several very special applications.

The driver's hands and feet need to be kept comfortably warm in and around his immediate environment. Heating mats placed on the floor and on the dashboard provide close-up warmth to counter the fact that ambient heating in the locomotive is not enough in the harsh climate of many countries.

FLEXELEC products:

FLEXMAT	T - TA - TV - TP	n 76 77
FLEXIVIAI	I - IA - IV - IP .	p 76-77

In coach entrance vestibules a build-up of snow and ice is a source of risk for passengers as the floor becomes slippery. Heating cables fitted in the floor eliminate this danger while also improving comfort for those passengers travelling in the vestibule.

FLEXELEC products:

FLEXUNIT	CP - CP/T - CP/TW - CP/I - CP/IW CS - CS/T - CS/TW - CS/I - CS/IW CP1 CS1 CS2 - CS2/T - CS2/TW	p 27 p 28 p 29
FLEXPLATE	PLA	p 79

Under the train, the speed and the outside temperature may cause piping and drinking water or waste water tanks to freeze. This can cause the toilets to seriously malfunction.

FLEXELEC products:

FLEXMAT	T - TA - TV - TP	p 76-77

The system that unfolds the pantograph is a sensitive part of the train since it is of prime importance in supplying electric power to it. Silicon fabrics are vulcanised directly to the stainless steel to ensure maximum power transfer.

FLEXELEC products:

FLEXMAT	T - TA - TV - TP	p 76-77
FLEXIVIAI	I - IA - IV - IP	D / 0-/ /

The coupling, and the cover plate which protects it, between coaches and locomotives must be accessible and easy to manoeuvre even in winter when freezing must be prevented.

FLEXMAT	T - TA - TV - TP	p 76-77
---------	------------------	---------





AQUARIUMS and TERRARIUMS

Reproduce climate conditions identical to those of the original environment of the most fragile fish and reptile species. Heating cables provide homogeneity and perfect safety for any type of installation.

FLEXELEC products:

FLEXUNIT	CP - CP/T - CP/TW - CP/I - CP/IW	
FLEXDRAIN	CSC - CSC/T - CSC/I - CSC/TS p 34	



SPECIAL MACHINES and INSTRUMENTATION

Work on the design of special machines as closely as possible to the desired temperatures, temper the finest and most fragile sensors or acquisition conduits so that they generate as few uncertainties as possible. Heating pipes are used by designers and developers working in these niche markets.

FLEXELEC products:

FLEXUNIT	TUY	p 32
FLEXDRAIN	CSC - CSC/T - CSC/I - CSC/TS	p 34
FLEXTAPE	RS - RS/T - RS/I	p 40
FLEXMAT	T - TA - TV - TP p	



LABORATORIES

■ Bring gas piping, vacuum pumps or baking analysis stands up to 450°C or 900°C, using the properties of glass fibre and silica fibre flexes and tapes. Prevent condensation at critical points in particle accelerators. State-of-the-art research laboratories are pushing FLEXELEC innovation to ever more high-performance developments.

FLEXELEC products:

FLEXUNIT	CV/I	p 31
FLEXTAPE	RS - RS/T - RS/I RV/I RVR	p 42
FLEXMAT	T - TA - TV - TP	p 76-77



DRINKING TROUGHS

Supply drinking water to animals, studs and farms, both inside unheated buildings and in fields. Electrical trace heating must be used in conjunction with electrical and mechanical protection to ensure safety for the animals.

FLEXTAPE	RP - RP/T - RP/I RS - RS/T - RS/I	
STOPGEL - ANTIFREEZE		p 45
FLEXTRACE	E FSO - FSO/T - FSO/TP FST - FST/T - FST/I - FST/TP - FST/TF FTP - FTP/T - FTP/I - FTP/TP FTSH - FTSH/T - FTSH/I - FTSH/TS - FTSH/T	p 50 p 53





FLEXELEC's strength lies in its ability to discover and innovate. Customised manufacturing is often a necessity.

Flexible heating elements continue to surprise by the range of new applications made possible, as well as more and more exotic future developments!



PRINTING INDUSTRY

Activate drying, preheat media or ink tanks. The printing industry requires flexible heating elements to optimise output and the quality of its publications, often by means of customised resistors designed to fit the dimensions and requirements of each process.

FLEXELEC products:

FLEXMAT	T - TA - TV - TP	p 76-77
	A	p 75



WEATHER FORECASTING

Eliminating problems of frost on wind and rain gauges and other weather-forecasting equipment is a delicate technical challenge. So as not to influence readings, the heating elements are integrated into spaces or on very special shapes.

FLEXELEC products:

FLEXMAT	T - TA - TV - TP	p 76-77
---------	------------------	---------



SPORTS EQUIPMENT

Sports equipment materials or the uses to which they are put are often a source of very special applications in which the flexible heating element is a real plus for manufacturers and users alike.

Example: drying amateur or professional ski boots, manufacturing ice hockey sticks.

FLEXELEC products:

FLEXTRACE	FSO - FSO/T - FSO/TP FST - FST/T - FST/I - FST/TP - FST/TF	
FLEXMAT	T - TA - TV - TP	76-77



AERIALS

Defrosting satellite dishes is essential to ensure continuous broadcasting on radio, TV or military channels. Cable or fabric heating elements are laid out on the back of the receiver.

FLEXELEC products:

FLEXCORD	C1S - C1S/T - C1S/I	p 23
FLEXTRACE	FSO - FSO/T - FSO/TP FST - FST/T - FST/I - FST/TP - FST/TF FTP - FTP/T - FTP/I - FTP/TP FTSH - FTSH/T - FTSH/I - FTSH/TS - FTSH/T	p 50 p 53

T - TA - TV - TP

p 76-77



GUIDE BY TYPE OF APPLICATION

APPLICATIONS DIVERSES



CASH DISPENSERS

Distributing the right number of banknotes involves checking that condensation doesn't make them stick together. With this in view, heating cords or flexes keep the storage bay dry.

FLEXELEC products:

FLEXCORD	C1P - C1P/T - C1P/I	p 22
	C1S - C1S/T - C1S/I	p 23
	C1F - C1F/T - C1F/I	p 24



WIND GENERATORS

Speed up the drying process for the resin of wind generator blades during manufacture or on-site repairs after damage such as that caused by birds, for example. Silicon Heating mats are especially recommended for the uniform heating they provide.

FLEXELEC products:

FLEXMAT T - TA - TV - TP p 76-77



VACUUM PUMPS

Taking vacuum to its extremes requires the use of external means of raising the temperature of equipment using fabrics or tapes that heat the network as continuously as possible.

FLEXELEC products:

FLEXMAT	T - TA - TV - TP	р 76-77
FLEXTAPE	RV/I	p 42



BATTERIES

Keeping batteries from freezing, permanently or during programmed cycles is paramount for obtaining a reliable main or emergency electrical supply. This protection can significantly extend the lifetime of this equipment.

FLEXELEC products:

FLEXTRACE	FSO - FSO/T - FSO/TP FST - FST/T - FST/I - FST/TP - FST/TF	
FLEXMAT	T - TA - TV - TP	76-77 n 75



BILLIARD TABLES

Counter variations in air humidity and temperature differences in the slate, which are detrimental to the speed and trueness of billiard balls for high-level players, by fixing heating cables to the bottom of the frame. This has the additional advantage of making the tables smoother and quieter.

FLEXELEC products:

FLEXFLOOR KY p 68



HORTICULTURE

Force seedlings, or simulate the seasonal climate ahead of time to improve management of flower and vegetable production cycles, by inserting a network of heating cables in the ground to deliver heat as close as possible to the plants.

FLEXFLOOR KY - KYCY	p 68
	p 69





Flexible heating cables and elements temperature maintenance systems



FLEXCORD® HEATING CORDS

C1P - C1P/T - C1P/I	PVC INSULATED CORDS	22
C1S - C1S/T - C1S/I	SILICON ELASTOMER INSULATED CORDS	23
C1F - C1F/T - C1F/I	FLUOROPOLYMER INSULATED CORDS	24

FLEXCORD®

flexelection of the course of

TEMPERATURE MAINTENANCE SYSTEMS

www.flexelec.com

C1P - C1P/T - C1P/I PVC insulated cords



Characteristics

• Nu cords on request.

• C1P : PVC insulated cords.

• C1P/T : with tinned copper braid for mechanical

protection and earthing.

• C1P/I : with stainless steel braid for mechanical

protection and earthing.

· Special production on request.



C1P, C1P/T and C1P/I heating cables are mainly used in the household electrical or refrigeration industries, or in machines requiring protection against freezing or temperature maintenance.

To ensure that these heating elements enjoy a long service life, we recommend using a control device.



Standards

CEI 62395-1 CEI 62395-2 UL758 (UL) on request C22.2 N° 210 (cUL) on request

Fiber glass core

Heating wire

PRODUCTS	INSULATION CLASS
C1P	CLASS 0 (single insulated) CLASS III (if low voltage)
C1P/T - C1P/I	CLASS I (earthing)

PVC insulation 105°C (C1P)

Metal braid (C1P/T - C1P/I)

Fibre class Ø 0.7 or Ø 1.1 mm Support Heating wire Nickel-Copper or Nickel-Chrome Diameter 2.0 to 3.0 mm 2.3 to 3.3 mm 5000 Ω/m Max. ohmic value Max. power 15 W/m Max. voltage 600 V Permissible surface From - 30°C to + 105°C temperature Resistance : ± 10 % Diameter : + 0.2 / - 0.1 mm Tolerances Minimum bending radius 6 x the diameter

Use

Heating cords are series resistors. Consult the pages of the catalogue devoted to the corresponding general operating principles, general instructions for use and accessories.

FLEXELEC S.A.S 10, rue des frères Lumière Z.A. du Bois Rond 69720 ST BONNET DE MURE - FRANCE Tél: + 33 (0)4.72.48.30.90

E-mail : flexelec@omerin.com

FLEXELEC Dept OMERIN ASIA Pte Ltd

OMERIN ASIA Pte Ltd 51 Goldhill Plaza #08-11 SINGAPORE 308900 Tel: + 65.6255.4778 Fax: + 65.6255.4779 E-mail: sales@omerin.com.sq FLEXELEC (UK) Ltd Unit 11 Kings Park Industrial Estate Primrose Hill - KINGS LANGLEY Hertfordshire – WD4 8ST - UK Tel : + 44 (0) 1923.274477 Fax : + 44 (0) 1923.270264 E-mail : sales@omerin.co.uk FLEXELEC Dept
OMERIN GmbH
Buchwiese 16
D-65510 IDSTEIN - GERMANY
Tel: + 49 (0) 6126.94.31-0
Fax: + 49 (0) 6126.83.99
E-mail: omerinambh@omerin.com

FLEXCORD®



TEMPERATURE MAINTENANCE SYSTEMS

www.flexelec.com

C1S - C1S/T - C1S/I Silicon elastomer cords

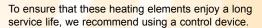


Characteristics

- Nu cords on request.
- C1S : silicon elastomer cords.
- C1S/T : with tinned copper braid for mechanical
 - protection and earthing.
- : with stainless steel braid for mechanical C1S/I
 - protection and earthing.
- · Special production on request.

Applications

C1S, C1S/T and C1S/I heating cords are mainly usedin the household electrical or refrigeration industries, or in machines requiring protection against freezing or temperature maintenance.



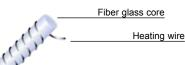




Standards

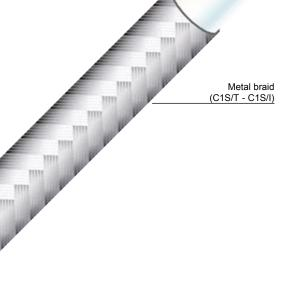
CEI 62395-1

CEI 62395-2 UL758 (UL) on request C22.2 N° 210 (cUL) on request



PRODUCTS	INSULATION CLASS
C1S	CLASS 0 (single insulated) CLASS III (if low voltage)
C1S/T - C1S/I	CLASS I (earthing)

Silicon elastomer Insulation (C1S)



Support Heating wire Diameter Max. ohmic value Max. power Max. voltage Permissible surface temperature Tolerances

Minimum bending radius

Fibre class Ø 0.7 or Ø 1.1 mm Nickel-Copper or Nickel-Chrome 2.4 to 3.5 mm 2.7 to 3.8 mm 5000 Ω/m 30 W/m 600 V from - 70°C to + 200°C Resistance : ± 10 % Diameter : + 0.2 / - 0.1 mm

6 x the diameter

Use

Heating cords are series resistors. Consult the pages of the catalogue devoted to the corresponding general operating principles, general instructions for use and accessories.

FLEXELEC S.A.S

10, rue des frères Lumière Z.A. du Bois Rond 69720 ST BONNET DE MURE - FRANCE Tél : + 33 (0)4.72.48.30.90

E-mail : flexelec@omerin.com

FLEXELEC Dept

OMERIN ASIA Pte Ltd 51 Goldhill Plaza #08-11 SINGAPORE 308900 Tel: + 65.6255.4778 Fax: + 65.6255.4779 E-mail: sales@omerin.com.sg

FLEXELEC (UK) Ltd

PLEAELEU (UM) LTd Unit 11 Kings Park Industrial Estate Primrose Hill - KINGS LANGLEY Hertfordshire – WD4 8ST - UK Tel : + 44 (0) 1923.274477 Fax : + 44 (0) 1923.270264 E-mail : sales@omerin.co.uk

FLEXELEC Dept OMERIN GmbH

Buchwiese 16 D-65510 IDSTEIN - GERMANY Tel: + 49 (0) 6126.94.31-0 Fax: + 49 (0) 6126.83.999 E-mail: omeringmbh@omerin.com

FLEXCORD®

TEMPERATURE MAINTENANCE SYSTEMS

www.flexelec.com

C1F - C1F/T - C1F/I Fluoropolymer insulated cords

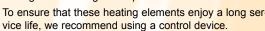


Characteristics

- su cords on request.
- : Fluoropolymer insulated cords.
- C1F/T : with tinned copper braid for mechanical protection and earthing.
- : with stainless steel braid for mechanical C1F/I
 - protection and earthing.
- · Special production on request.

Applications


C1F, C1F/T and C1F/I heating cords are mainly used in corrosive environments, or in machines requiring protection against freezing or temperature maintenance.





Standards

CEI 62395-1 CEI 62395-2



Heating wire

Fiber glass core

PRODUCTS	INSULATION CLASS
C1F	CLASS 0 (single insulated) CLASS III (if low voltage)
C1F/T - C1F/I	CLASS I (earthing)

Fluoropolymer insulation (C1F)

Metal braid (C1F/T - C1F/I)

Support Heating wire Diameter Max. ohmic value Max. power Max. voltage

Permissible surface temperature

Tolerances Minimum bending radius

Fibre class Ø 0.7 or Ø 1.1 mm Nickel-Copper or Nickel-Chrome 1.7 to 2.1 mm 2.0 to 2.4 mm 5000 Ω/m 30 W/m 600 V from - 70°C to + 200°C

Resistance : ± 10 % Diameter : + 0.2 / - 0.1 mm 6 x the diameter

Use

Heating cords are series resistors. Consult the pages of the catalogue devoted to the corresponding general operating principles, general instructions for use and accessories.

> FLEXELEC S.A.S 10, rue des frères Lumière Z.A. du Bois Rond 69720 ST BONNET DE MURE - FRANCE Tél : + 33 (0)4.72.48.30.90

FLEXELEC Dept OMERIN ASIA Pte Ltd

51 Goldhill Plaza #08-11 SINGAPORE 308900 Tel: + 65.6255.4778 Fax: + 65.6255.4779 E-mail: sales@omerin.com.sq

FLEXELEC (UK) Ltd PLEABLEC (UK) LTG
Unit 11 Kings Park Industrial Estate
Primrose Hill - KINGS LANGLEY
Hertfordshire – WD4 8ST - UK
Tel : + 44 (0) 1923.274477
Fax : + 44 (0) 1923.270264
E-mail : sales@omerin.co.uk

FLEXELEC Dept OMERIN GmbH OMERIN GmbH
Buchwiese 16
D-65510 IDSTEIN - GERMANY
Tel: + 49 (0) 6126.94.31-0
Fax: + 49 (0) 6126.83.999
E-mail: omeringmbh@omerin.com



Flexible heating cables and elements temperature maintenance systems



CP1 TERMINATED PVC INSULATED CABLES CS1 TERMINATED SILICON ELASTOMER INSULATED CABLES CS2 - CS2/T - CS2/TW - CS2/I - CS2/IW SILICON ELASTOMER INSULATED CABLES CV/I GLASS FIBRE INSULATED CABLES 31 TUY FLEXIBLE HEATED HOSES 32

TEMPERATURE MAINTENANCE SYSTEMS

www.flexelec.com

CP - CP/T - CP/TW - CP/I - CP/IW **PVC** insulated cables



Characteristics

• Power cable: standard length: 1 m.

• CP : PVC insulated cables.

· CP/T : with tinned copper braid and earthing conductor.

• CP/TW : with tinned copper braid no earthing conductor.

• CP/I : with stainless steel braid and earthing conductor.

: with stainless steel braid CP/IW no earthing conductor.

· Special production on request.

Applications

CP, CP/T, CP/TW, CP/I and CP/IW heating cables are mainly used in the household electrical and refrigeration industries and for equipment where protection against freezing or temperature maintenance is necessary.

To ensure that these heating elements enjoy a long service life, we recommend using a control device.

Standards

CEI 62395-1 СР CEI 62395-2

> CP/TW • CP/IW Power cable **PVC** insulation

CP/T • CP/I

Heat-shrink sheath

Metal braid

PVC insulation 105°C

Heating wire

Fiber glass core

PRODUCTS	INSULATION CLASS
CP - CP/TW CP/IW	CLASS 0 (single insulated) CLASS III (if low voltage)
CP/T – CP/I	CLASS I (earthing)

Nickel-Copper or Nickel-Chrome 3 to 4 mm 2.3 to 3.5 mm 15 W/m Any voltage on request up to 500 V from - 30°C to + 105°C Power : ± 10 % Diameter : + 0.2 / - 0.1 mm Length: ± 1 % Heat-shrink sheath with adhesive IP 55

6 x the diameter

Use

Heating cables are series resistors. Consult the pages of the catalogue devoted to the corresponding general operating principles, general instructions for use and accessories.

Heating wire Diameter Max. power Voltage Permissible surface

temperature Tolerances

Connection insulation Ingress protection code Minimum bending radius

FLEXELEC S.A.S

10, rue des frères Lumière Z.A. du Bois Rond 69720 ST BONNET DE MURE - FRANCE Tél : + 33 (0)4.72.48.30.90

E-mail : flexelec@omerin.com

FLEXELEC Dept OMERIN ASIA Pte Ltd

OMERIN ASIA Pte Ltd 51 Goldhill Plaza #08-11 SINGAPORE 308900 Tel: + 65.6255.4778 Fax: + 65.6255.4779 E-mail: sales@omerin.com.sg

FLEXELEC (UK) Ltd
Unit 11 Kings Park Industrial Estate
Primrose Hill - KINGS LANGLEY
Hertfordshire - WD4 8ST - UK
Tel: + 44 (0) 1923.274477
Fax: + 44 (0) 1923.270264
E-mail: sales@omerin.co.uk

FLEXELEC Dept OMERIN GmbH

OMERIN GIIDH Buchwiese 16 D-65510 IDSTEIN - GERMANY Tel: + 49 (0) 6126.94.31-0 Fax: + 49 (0) 6126.83.999 E-mail: omeringmbh@omerin.com



TEMPERATURE MAINTENANCE SYSTEMS

www.flexelec.com

CS - CS/T - CS/TW - CS/I - CS/IW Silicon elastomer insulated cables



Characteristics

· Connection insulated with a silicon moulding.

· Power cable: standard length: 1 m.

 CS : silicon elastomer insulated cables.

· CS/T : with tinned copper braid

and earthing conductor.

· CS/TW : with tinned copper braid for mechanical

protection, no earthing conductor.

· CS/I : with stainless steel braid and earthing conductor.

· Special production on request.

· CS/IW : with stainless steel braid for mechanical protection,

no earthing conductor.

Applications

CS, CS/T, CS/TW, CS/I and CS/IW heating cables are mainly used in the household electrical and refrigeration industries and for equipment where protection against freezing or temperature maintenance is necessary.

To ensure that these heating elements enjoy a long service life, we recommend using a control device.





CEI 62395-1 CEI 62395-2

> CS/TW CS/IW

Power cable silicon elastomer insulation

Silicon elastomer moulded part

CS

CS/T · CS/I

Metal braid

Silicon elastomer insulation

Heating wire

Fiber glass core

PRODUCTS	INSULATION CLASS
CS - CS/TW - CS/IW	CLASS 0 (single insulated) CLASS III (if low Voltage)
CP/T - CP/I	CLASS I (earthing)

Nickel-Copper or Nickel-Chrome 2.3 to 3.5 mm 3 to 4 mm 30 W/m

Any voltage on request up to 500 V

from - 70°C to + 200°C

Power : ± 10 % Diameter : + 0.2 / - 0.1 mm Length: ± 1 % Sealed silicon moulding

IP 66

6 x the diameter

Use

Heating cables are series resistors. Consult the pages of the catalogue devoted to the corresponding general operating principles, general instructions for use and accessories.

FLEXELEC S.A.S

10, rue des frères Lumière Z.A. du Bois Rond 69720 ST BONNET DE MURE - FRANCE Tél : + 33 (0)4.72.48.30.90

E-mail : flexelec@omerin.com

FLEXELEC Dept OMERIN ASIA Pte Ltd

51 Goldhill Plaza #08-11 SINGAPORE 308900 Tel: + 65.6255.4778 Fax: + 65.6255.4779 E-mail: sales@omerin.com.sg

FLEXELEC (UK) Ltd

Unit 11 Kings Park Industrial Estate
Primrose Hill - KINGS LANGLEY
Hertfordshire - WD4 8ST - UK
Tel : + 44 (0) 1923.270264
Fast + 44 (0) 1923.270264 E-mail: sales@omerin.co.uk

Heating wire

Max. power Voltage

temperature

Tolerances

Permissible surface

Connection insulation

Ingress protection code

Minimum bending radius

Diameter

FLEXELEC Dept

OMERIN GmbH

D-65510 IDSTEIN - GERMANY Tel: + 49 (0) 6126.94.31-0 Fax: + 49 (0) 6126.83.999 E-mail: omeringmbh@omerin.com

TEMPERATURE MAINTENANCE SYSTEMS

www.flexelec.com

CP1

Terminated PVC insulated cables



Characteristics

The main characteristic of this type of cable is that there is no extra thickness at the cold junction, identified with a black mark

- sales on request.
- · Special production on request.

Applications

CP1 heating cables are mainly incorporated in household electrical or refrigeration equipment and special, mass-produced machines requiring protection against freezing or temperature maintenance.



To ensure that these heating elements enjoy a long service life, we recommend using a control device.

Other possible options

Standards CEI 62395-1

CEI 62395-2 UL758 (UL) on request C22.2 N° 210 (cUL) on request CP1 Termination

Wire terminated in the cold tail

Black mark

PVC insulation 105°C

Heating wire

Fiber glass core



Caution

These cables must never be cut to shorten the cold tails.

PRODUCTS	INSULATION CLASS
CP1	CLASS 0 (single insulated) CLASS III (if low voltage)

Use

Heating cables are series resistors. Consult the pages of the catalogue devoted to the corresponding general operating principles, general instructions for use and accessories. Heating wiret Diameter Max. power Voltage

Permissible surface temperature

Tolerances

Max. current Ingress protection code Minimum bending radius Nickel-Copper or Nickel-Chrome

2.3 to 3.5 mm 15 W/m

Any voltage on request up to 500 V

from - 30°C to + 105°C

Power : ± 10 % Diameter : + 0.2 / - 0.1 mm Length: ± 1 %

IP 66

6 x the diameter

FLEXELEC S.A.S

10, rue des frères Lumière Z.A. du Bois Rond 69720 ST BONNET DE MURE - FRANCE Tél : + 33 (0)4.72.48.30.90

E-mail : flexelec@omerin.com

FLEXELEC Dept OMERIN ASIA Pte Ltd

OMERIN ASIA Pte Ltd 51 Goldhill Plaza #08-11 SINGAPORE 308900 Tel: + 65.6255.4778 Fax: + 65.6255.4779 E-mail: sales@omerin.com.sg

FLEXELEC (UK) Ltd
Unit 11 Kings Park Industrial Estate
Primrose Hill - KINGS LANGLEY
Hertfordshire - WD4 8ST - UK
Tel: + 44 (0) 1923.274477
Fax: + 44 (0) 1923.270264
E-mail: sales@omerin.co.uk

FLEXELEC Dept OMERIN GmbH

OMERIN GmbH
Buchwiese 16
D-65510 IDSTEIN - GERMANY
Tel: + 49 (0) 6126.94.31-0
Fax: + 49 (0) 6126.83.999
E-mail: omeringmbh@omerin.com

flexelection of the company of the c

TEMPERATURE MAINTENANCE SYSTEMS

www.flexelec.com

CS₁

Terminated silicon elastomer insulated cables

FL (6

Characteristics

The main characteristic of this type of cable is that there is no extra thickness at the cold junction, identified with a black mark.

Other

possible options

- sales on request.
- · Special production on request.

Applications

CS1 heating cables are mainly incorporated in household electrical or refrigeration equipment and special, mass-produced machines requiring protection against freezing or temperature maintenance.



To ensure that these heating elements enjoy a long service life, we recommend using a control device.

Standards

CEI 62395-1 CEI 62395-2 UL758 (UL) on request C22.2 N° 210 (cUL) on request

CS1

Termination

Wire terminated in the cold tail

Black mark

Silicon elastomer insulation

Heating wire

Fiber glass core



Caution

These cables must never be cut to shorten the cold tails.

PRODUCTS	INSULATION CLASS
CS1	CLASS 0 (single insulated) CLASS III (if low Voltage)

Heating wiret Diameter Max. power Voltage

Permissible surface temperature

Tolerances

Max.current
Ingress protection code
Minimum bending radius

CS1

Nickel-Copper or Nickel-Chrome
2.3 to 3.5 mm

30 W/m

Any voltage on request up to 500 V

from - 70°C to + 200°C

Power: ± 10 % Diameter: + 0.2 / - 0.1 mm Length: ± 1 % 2 A

IP 66 6 x the diameter

Use

Heating cables are series resistors. Consult the pages of the catalogue devoted to the corresponding general operating principles, general instructions for use and accessories.

FLEXELEC S.A.S

10, rue des frères Lumière Z.A. du Bois Rond 69720 ST BONNET DE MURE - FRANCE Tél : + 33 (0)4.72.48.30.90

E-mail : flexelec@omerin.com

FLEXELEC Dept OMERIN ASIA Pte Ltd

OMERIN ASIA FIE EU
51 Goldhill Plaza #08-11
SINGAPORE 308900
Tel: + 65.6255.4778
Fax: + 65.6255.4779
E-mail: sales@omerin.com.sq

FLEXELEC (UK) Ltd FLEXE

PLEACLEC (UN) LT0
Unit 11 Kings Park Industrial Estate
Primrose Hill - KINGS LANGLEY
Hertfordshire - WD4 8ST - UK
Tel : + 44 (0) 1923.274477
Fax : + 44 (0) 1923.270264
E-mail : sales@omerin.co.uk

FLEXELEC Dept OMERIN GmbH

OMERIN GIBDE Buchwiese 16 D-65510 IDSTEIN - GERMANY Tel : + 49 (0) 6126.94.31-0 Fax : + 49 (0) 6126.83.999 E-mail : omeringmbh@omerin.com

TEMPERATURE MAINTENANCE SYSTEMS

www.flexelec.com

CS2 - CS2/T - CS2/TW - CS2/I - CS2/IW Silicon elastomer insulated cables



Characteristics

· Power cable: standard length: 1 m.

• CS2 : Silicon elastomer insulated cables

 CS2/T : with tinned copper braid

and earthing conductor. · CS2/I: : with stainless steel braid

and earthing conductor.

• CS2/TW: with tinned copper braid for mechanical protection, no earthing conductor.

· CS2/IW: with stainless steel braid for mechanical protection, no earthing conductor.


· Special production on request.

Applications

CS2, CS2/T, CS2/I, CS2/TW and CS2/IW heating cables are mainly used in the household electrical and refrigeration industries and for machines where protection against freezing or temperature maintenance is necessary.

To ensure that these heating elements enjoy a long service life, we recommend using a control device.

Standards



Heat-shrink sheath

Metal braid

Silicon elastomer insulation

Heating wire

Fiber glass core

PRODUCTS	INSULATION CLASS
CS2 - CS2/TW - CS2/IW	CLASS 0 (single insulated) CLASS III (if low Voltage)
CS2/T - CS2/I	CLASS I (earthing)

Nickel-Copper or Nickel-Chrome 2.3 to 3.5 mm 3 to 4 mm 30 W/m Any voltage on request up to 500 V from - 70°C to + 200°C Power: ± 10 % Diameter: + 0.2 / - 0.1 mm Length: ± 1 % Heat-shrink sheath with adhesive

temperature

IP 54 6 x the diameter

Permissible surface

Use

Heating cables are series resistors. Consult the pages of the catalogue devoted to the corresponding general operating principles, general instructions for use and accessories.

FLEXELEC S.A.S 10, rue des frères Lumière Z.A. du Bois Rond

69720 ST BONNET DE MURE - FRANCE Tél : + 33 (0)4.72.48.30.90

E-mail : flexelec@omerin.com

FLEXELEC Dept OMERIN ASIA Pte Ltd

51 Goldhill Plaza #08-11 SINGAPORE 308900 Tel: + 65.6255.4778 Fax: + 65.6255.4779 E-mail: sales@omerin.com.sq

Heating wire Diameter

Max. power

Tolerances

Connection insulation

Ingress protection code

Minimum bending radius

Voltage

FLEXELEC (UK) Ltd
Unit 11 Kings Park Industrial Estate
Primrose Hill - KINGS LANGLEY
Hertfordshire – WD4 8ST - UK
Tel : + 44 (0) 1923.274477
Fax : + 44 (0) 1923.270264
E-mail : sales@omerin.co.uk

FLEXELEC Dept OMERIN GmbH

OMERIN GIIDH Buchwiese 16 D-65510 IDSTEIN - GERMANY Tel: + 49 (0) 6126.94.31-0 Fax: + 49 (0) 6126.83.999 E-mail: omeringmbh@omerin.com



TEMPERATURE MAINTENANCE SYSTEMS

www.flexelec.com

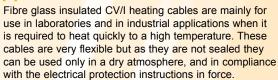
CV/I Fibre glass insulated cables



Characteristics

- · Highly flexible.
- · High power: 125 W/m.
- · High temperature, up to 450°C.
- · Not protected against humidity.
- · Minimum bend greater than 10 mm.
- Power cable : standard length 500 mm.
- · Fibre glass insulated cables with stainless steel braid and earthing conductor.
- · Special production on request.

Applications



To ensure that these heating elements enjoy a long service life, we recommend using a control device.

Standards

CEI 62395-1 CEI 62395-2

Metal braid

Fibre glass braid (several layers)

Heating wire

Ceramic fibre core

Standard models

Heating length (m)	1	2	4	6	8	10
Power (W)	125	250	500	750	1000	1250

PRODUCTS	INSULATION CLASS
CVI	CLASS I (earthing)

Heating wire Nickel-Copper or Nickel-Chrome Diameter 5 mm 125 W/m Max. power Voltage Any voltage on request up to 230 V Permissible surface up to + 450°C temperature Power : ± 10 % Tolerances Diameter: ± 0.5 mm Length: ± 1 % Connection insulation Fibre class With earth Protection IP 40 Ingress protection code

Use

Heating cables are series resistors. Consult the pages of the catalogue devoted to the corresponding general operating principles, general instructions for use and accessories.

FLEXELEC S.A.S

10, rue des frères Lumière Z.A. du Bois Rond 69720 ST BONNET DE MURE - FRANCE Tél : + 33 (0)4.72.48.30.90

E-mail : flexelec@omerin.com

FLEXELEC Dept

OMERIN ASIA Pte Ltd 51 Goldhill Plaza #08-11 SINGAPORE 308900 Tel: + 65.6255.4778 Fax: + 65.6255.4779 E-mail: sales@omerin.com.sg

FLEXELEC (UK) Ltd

PLEAELEU (UM) LTd Unit 11 Kings Park Industrial Estate Primrose Hill - KINGS LANGLEY Hertfordshire – WD4 8ST - UK Tel : + 44 (0) 1923.274477 Fax : + 44 (0) 1923.270264 E-mail : sales@omerin.co.uk

FLEXELEC Dept

OMERIN GmbH OMERIN GITIDI Buchwiese 16 D-65510 IDSTEIN - GERMANY Tel : + 49 (0) 6126.94.31-0 Fax : + 49 (0) 6126.83.999

E-mail: omeringmbh@omerin.com



TEMPERATURE MAINTENANCE SYSTEMS

www.flexelec.com

TUY Flexible heated hoses



Characteristics

· Temperature range

: 100°C, 200°C and 250°C.

Hose

: PTFE reinforced with a stainless

steel braid.

Heating cable

: PTFE insulation with braid. : PT 100 or thermocouple J or K.

Temperature sensorHeat insulation

: Silicon foam.

Outer sheath

: Polyamid braid.

• End pieces

: Silicon caps with device to protect output cable from being ripped out.

Voltage

: 230 V, other on request.

Connection

: Revolving nuts, UNF, BSP/DKR connections, or with smooth end-

pieces.

Ingress protection code

: IP 40.

Options

Applications

- · Stainless steel connection.
- Outer stainless or galvanised steel braid.
- Pilot lines can pass through the heated hose.

Flexible heated hoses are used as connecting parts

between fixed and moving machine parts when it is

Gluing applications, hotmelt adhesive installations, the

food industry, labeling machines, polyurethane foam spraying installations, oil burner conduits, gas sampling


To ensure that these heating elements enjoy a long

service life, we recommend using a control device.

vital to maintain these at constant temperature.

conduits for measuring purposes, etc.

- · Special designs on request.
- · Electronic regulator.



Nominal diameter (mm)	4		8	10	13	16	20	25
External diameter (mm)	40	40	40	40	40	40	59	59
Power (W/m)	80	90	100	150	170	200	280	300
Burst pressure (bar)	1000	900	800	600	500	400	280	220
Max. service pressure Up to 24°C (bar) Up to 100°C (bar) Up to 200°C (bar)	250 225 200	225 202 180	200 180 160	150 135 120	125 112 100	100 90 80	70 63 56	55 49 44
Minimum bend with polyamide braid (mm)	160	160	160	250	250	250	450	500
Minimum bend with metal braid (mm)	200	200	200	290	290	290	500	550

Use

Consult the pages of the catalogue devoted to the corresponding general operating principles, general instructions for use and accessories.

E-mail : flexelec@omerin.com



Flexible heating cables and elements temperature maintenance systems



FLEXDRAIN®

DRAIN-LINE HEATERS

CSC - CSC/T - CSC/I - CSC/TS	SILICON ELASTOMER INSULATED DRAIN-LINE HEATERS	34
CSC2	SILICON ELASTOMER INSULATED DRAIN-LINE HEATERS	35
CSC2K	SILICON ELASTOMER INSULATED DRAIN-LINE HEATERS WITH INTEGRATED THERMOSTAT	36
CSC2M	SILICON ELASTOMER INSULATED DRAIN-LINE HEATERS MICRO SIZE FOR REFRIGERATION	37

FLEXDRAIN®

TEMPERATURE MAINTENANCE SYSTEMS

www.flexelec.com

CSC - CSC/T - CSC/I - CSC/TS Silicon elastomer insulated drain-line heaters



Characteristics

- · Fully sealed.
- · Extremely flexible.
- · Any voltage on request.
- Power cable: standard length: 1m.
- · CSC : silicon elastomer insulated drain-line heaters.
- · CSC/T : with tinned copper braid for
 - earthing and mechanical protection.
- · CSC/I : with stainless steel braid for
 - earthing and mechanical protection.
- · CSC/TS: : with tinned copper braid and silicon elastomer insulated
- · Special production on request.




CSC, CSC/T, CSC/I and CSC/TS heaters are designed to be laid inside pipes for draining water from thawing refrigeration equipment installed in cold rooms. They operate only during thawing cycles.




To ensure that these heating elements enjoy a long service life, we recommend using a control device.

Standards

CEI 62395-1 CFI 62395-2



Silicon elastomer moulding



Silicon elastomer Insulation (CSC)

Heating wire

Heating wire

Max. power Voltage

temperature

Tolerances

End insulation

Minimum bending

Ingress protection code

Permissible surface

Diameter

Conductor

Metal braid (CSC/T - CSC/I)

Silicon elastomer Insulation (CSC/TS)

PRODUCTS INSULATION CLASS CSC CLASS 0 (single insulated) CLASS III (if low Voltage) CSC/T - CSC/I CLASS I (earthing) CSC/TS

Nickel-Copper or Nickel-Chrome 6 mm 50 W/m Any voltage on request up to 500 V from - 70°C to + 200°C Power : ± 10 % Diameter : + 0.2 / - 0.1 mm Length: ± 1 % Sealed silicon moulding

IP66

6 x the diameter

Use

Drain-line heaters are serie resistors. Consult the pages of

the catalogue devoted to the corresponding general operating principles, general instructions for use and accessories.

FLEXELEC S.A.S

10, rue des frères Lumière Z.A. du Bois Rond 69720 ST BONNET DE MURE - FRANCE Tél : + 33 (0)4.72.48.30.90

E-mail : flexelec@omerin.com

FLEXELEC Dept OMERIN ASIA Pte Ltd

51 Goldhill Plaza #08-11 SINGAPORE 308900 Tel: + 65.6255.4778 Fax: + 65.6255.4779 E-mail: sales@omerin.com.sq

FLEXELEC (UK) Ltd
Unit 11 Kings Park Industrial Estate
Primrose Hill - KINGS LANGLEY
Hertfordshire – WD4 8ST - UK
Tel : + 44 (0) 1923.274477
Fax : + 44 (0) 1923.270264
E-mail : sales@omerin.co.uk

FLEXELEC Dept OMERIN GmbH

OMERIN GIIDH Buchwiese 16 D-65510 IDSTEIN - GERMANY Tel: + 49 (0) 6126.94.31-0 Fax: + 49 (0) 6126.83.999 E-mail: omeringmbh@omerin.com

FLEXDRAIN®



TEMPERATURE MAINTENANCE SYSTEMS

www.flexelec.com

CSC₂ Silicon elastomer insulated drain-line heaters



Characteristics

- · Fully sealed.
- · Extremely flexible.
- · Voltage 230 V as standard.
- Power cable : Length 1m.
- · Special production on request.



They operate only during thawing cycles.

To ensure that these heating elements enjoy a long service life, we recommend using a control device.

Note: The most commonly used power rating is

50 W/m. However, for plastic pipes, we strongly recommend using the 40W/m range.



Standards

Applications

CEL 62395-1 CEI 62395-2





Wire terminated in the cold tail

Heating wire

Permissible surface

Ingress protection code

Minimum bending radius

Section

Power

Voltage

temperature

Tolerances

Black mark

Silicon elastomer insulation

insulation

Silicon elastomer Heating wire Fiber glass core Conductor cable

Standard models

	CSC2			
Length (m)	40 W/m	50 W/m		
1	40 W	50 W		
1.3	52 W	65 W		
1.5	60 W	75 W		
2	80 W	100 W		
3	120 W	150 W		
4	160 W	200 W		
5	200 W	250 W		
6	240 W	300 W		

Nickel-Copper or Nickel-Chrome

5 x 7 mm 40 or 50 W/m

Standard 230 V

from - 70°C to + 200°C

Power: ± 10 % Diameter: + 0.2 / - 0.1 mm

Length: ± 1 %

IP67

6 x the thickness

Silicon elastomer moulding 9 x 7 mm Length 20 mm



These cables must never be cut to shorten

Use

Drain-line heaters are serie resistors. Consult the pages of the catalogue devoted to the corresponding general operating principles, general instructions for use and accessories.

FLEXELEC S.A.S

10, rue des frères Lumière Z.A. du Bois Rond 69720 ST BONNET DE MURE - FRANCE Tél : + 33 (0)4.72.48.30.90

E-mail : flexelec@omerin.com

FLEXELEC Dept OMERIN ASIA Pte Ltd

51 Goldhill Plaza #08-11 SINGAPORE 308900 Tel: + 65.6255.4778 Fax: + 65.6255.4779 E-mail: sales@omerin.com.sq

FLEXELEC (UK) Ltd

PLEAELEU (UM) LTd Unit 11 Kings Park Industrial Estate Primrose Hill - KINGS LANGLEY Hertfordshire – WD4 8ST - UK Tel : + 44 (0) 1923.274477 Fax : + 44 (0) 1923.270264 E-mail : sales@omerin.co.uk

OMERIN GmbH

D-65510 IDSTEIN - GERMANY Tel: + 49 (0) 6126.94.31-0 Fax: + 49 (0) 6126.83.999 E-mail: omeringmbh@omerin.com

FLEXELEC Dept

FLEXDRAIN®

flexelection of the course of

TEMPERATURE MAINTENANCE SYSTEMS

www.flexelec.com

CSC2K Silicon elastomer insulated drain-line heaters with integrated thermostat



Characteristics

- · Integrated thermostat.
- · Heating section fully sealed.
- · Double insulation.
- · Extremely flexible.
- · Voltage 230 V as standard.
- Power cable length: 1m.as standard
- · Special production on request.

Applications

CSC2K heaters are designed to be placed at the bottom of collector trays inside refrigeration equipment in cold rooms, to prevent freezing and to allow condensate water to flow freely.



The integrated thermostat makes them fully autonomous. It must not be immersed.

Note: The most commonly used power rating is 50 W/m. However, for plastic trays, we strongly recommend using the 40W/m range.

Standards

CEI 62395-1

CEI 62395-2

Wire terminated in the cold tail

Black mark

Silicon elastomer insulation

Silicon elastomer insulation

Heating wire

Fiber glass core

Conductor cable

Standard models

	CSC2K		
Length (m)	40 W/m	50 W/m	
1	40 W	50 W	
1.3	52 W	65 W	
1.5	60 W	75 W	
2	80 W	100 W	
3	120 W	150 W	
4	160 W	200 W	
5	200 W	250 W	
6	240 W	300 W	

Termination 18 x 16 mm with thermostat

Caution

These cables must never be cut to shorten the cold tail. The round part of the thermostat (sensor) must be placed in the best position to collect information so that the cable can operate as required.

Heating wiret
Section
Power
Voltage
Permissible surface
temperature

Tolerances

End insulation
Thermostat
Ingress protection code
Minimum bending radius

Nickel-Copper or Nickel-Chrome 5 x 7 mm 40 or 50 W/m

230 V as standard from - 40°C to + 110°C

Power : ± 10 % Diameter : + 0.2 / - 0.1 mm Length : ± 1 %

Heat-shrink sheath with adhesive Pre-set to + 5°C/+ 15°C as standard Cable IP67 - Thermostat IP54

6 x the thickness

Use

Drain-line heaters are serie resistors. Consult the pages of the catalogue devoted to the corresponding general operating principles, general instructions for use and accessories.

FLEXELEC S.A.S 10, rue des frères Lumière Z.A. du Bois Rond

Z.A. du Bois Rond 69720 ST BONNET DE MURE - FRANCE Tél : + 33 (0)4.72.48.30.90

E-mail : flexelec@omerin.com

FLEXELEC Dept OMERIN ASIA Pte Ltd

OMERIN ASIA FIE LIG 51 Goldhill Plaza #08-11 SINGAPORE 308900 Tel: + 65.6255.4778 Fax: + 65.6255.4779 E-mail: sales@omerin.com.sg FLEXELEC (UK) Ltd Unit 11 Kings Park Industrial Estate Primrose Hill - KINGS LANGLEY Hertfordshire – WD4 8ST - UK Tel : + 44 (0) 1923.274477 Fax : + 44 (0) 1923.270264 E-mail : sales@omerin.co.uk

FLEXELEC Dept OMERIN GmbH

FLEXDRAIN®



TEMPERATURE MAINTENANCE SYSTEMS

www.flexelec.com

CSC₂M Silicon elastomer insulated drain-line heaters "micro" size for refrigeration

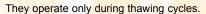


Characteristics

- · Fully sealed.
- · Double insulation.
- · Extremely flexible.
- · Voltage 230 V as standard.
- · Power cable : length 1m.
- · Very small size.
- · Round shape.
- · Special production on request.

Applications

CSC2M heaters are designed to be laid inside pipes for draining water from thawing refrigeration equipment installed in cold rooms.



To ensure that these heating elements enjoy a long service life, we recommend using a control device.





Standards

CEI 62395-1 CEI 62395-2







Wire terminated in the cold tail

> Support Diameter

> > Power Voltage

Permissible surface

Ingress protection code

Minimum bending radius

temperature

Tolerances

Black mark

Silicon elastomer insulation

Silicon elastomer insulation Heating wire Fiber glass core Conductor cable

Standard models

	CSC2M
Length (m)	40 W/m
1	40 W
1.3	52 W
1.5	60 W
2	80 W
3	120 W
4	160 W
5	200 W
6	240 W

Nickel-Copper or Nickel-Chrome

4.8mm

40 W/m

Standard 230 V

From - 70°C to + 200°C

Power: ± 10 % Diameter: + 0.2 / - 0.1 mm

Length: ± 1 %

IP67

6 x the diameter

Silicon elastomer moulding Diameter 7.2 mm Length 33 mm



These cables must never be cut to shorten the cold tail.

Use

Drain-line heaters are serie resistors. Consult the pages of the catalogue devoted to the corresponding general operating principles, general instructions for use and accessories.

FLEXELEC S.A.S

10, rue des frères Lumière Z.A. du Bois Rond 69720 ST BONNET DE MURE - FRANCE Tél : + 33 (0)4.72.48.30.90

E-mail : flexelec@omerin.com

FLEXELEC Dept OMERIN ASIA Pte Ltd

OMERIN ASIA Pte Ltd 51 Goldhill Plaza #08-11 SINGAPORE 308900 Tel: + 65.6255.4778 Fax: + 65.6255.4779 E-mail: sales@omerin.com.sg

FLEXELEC (UK) Ltd PLEAELEU (UM) LTd Unit 11 Kings Park Industrial Estate Primrose Hill - KINGS LANGLEY Hertfordshire – WD4 8ST - UK Tel : + 44 (0) 1923.274477 Fax : + 44 (0) 1923.270264 E-mail : sales@omerin.co.uk FLEXELEC Dept OMERIN GmbH

D-65510 IDSTEIN - GERMANY Tel: + 49 (0) 6126.94.31-0 Fax: + 49 (0) 6126.83.999 E-mail: omeringmbh@omerin.com



Flexible heating cables and elements temperature maintenance systems



FLEXTAPE® HEATING TAPES

RP - RP/T - RP/I	PVC INSULATED TAPES	39
RS - RS/T - RS/I	SILICON ELASTOMER INSULATED TAPES	40
RSV	ANTI-CONDENSATION TAPES FOR ELECTRIC MOTORS	41
RV/I	FIBRE GLASS INSULATED TAPES	42
RVR	SILICA FIBRE INSULATED TAPES	43

TEMPERATURE MAINTENANCE SYSTEMS

www.flexelec.com

RP - RP/T - RP/I **PVC** insulated tape

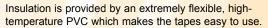


Characteristics

- · Max. power 20 W/m.
- · Power cable: length 1m as standard
- RP : PVC insulated heating tape.
- RP/T : with tinned copper braid for earthing
 - and mechanical protection.
- · RP/I : with stainless steel braid
 - for earthing and mechanical protection.
- · Special production on request.

Applications

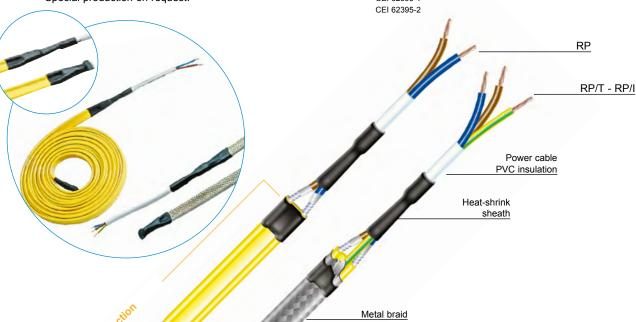
RP, RP/T and RP/I heating tapes are mainly used to protect piping from freezing, but they can also be used to maintain temperatures up to 60°C.



To ensure that these heating elements enjoy a long service life, we recommend using a control device.

Standards

CEI 62395-1



PVC insulation 105°C

Heating wire

Fiber glass core

Heating wiret

Max. power

Diameter

Voltage Permissible surface temperature

Tolerances

Connection and end insulation Ingress protection code Minimum bending radius **PRODUCTS INSULATION CLASS** CLASS 0 (single insulated) RP CLASS III (if low Voltage) RP/T - RP/I CLASS I (earthing)

> Nickel-Copper or Nickel-Chrome 3 x 12 mm 3.5 x 12.5 mm 10 W/m to maintain at 60°C 20 W/m to maintain at 45°C Any voltage on request up to 500 V from - 30°C to + 90°C Power : ± 10 % Diameter : + 0.2 / - 0.1 mm Length: ± 1 %

Heat-shrink sheath with adhesive

IP55 6 x the thickness

Use

Heating tapes are series resistors. Consult the pages of the catalogue devoted to the corresponding general operating principles, general instructions for use and accessories.

Heat-shrink

sheath

FLEXELEC S.A.S

10, rue des frères Lumière Z.A. du Bois Rond 69720 ST BONNET DE MURE - FRANCE Tél : + 33 (0)4.72.48.30.90

E-mail : flexelec@omerin.com

FLEXELEC Dept

OMERIN ASIA Pte Ltd 51 Goldhill Plaza #08-11 SINGAPORE 308900 Tel: + 65.6255.4778 Fax: + 65.6255.4779 E-mail: sales@omerin.com.sg

FLEXELEC (UK) Ltd

Unit 11 Kings Park Industrial Estate Primrose Hill - KINGS LANGLEY Hertfordshire – WD4 8ST - UK Tel : + 44 (0) 1923.270264 Fast + 44 (0) 1923.270264 E-mail: sales@omerin.co.uk

FLEXELEC Dept OMERIN GmbH

D-65510 IDSTEIN - GERMANY Tel: + 49 (0) 6126.94.31-0 Fax: + 49 (0) 6126.83.999 E-mail: omeringmbh@omerin.com

TEMPERATURE MAINTENANCE SYSTEMS

www.flexelec.com

RS - RS/T - RS/I Silicon elastomer insulated tape



Characteristics

- · Max. power 60 W/m.
- · Power cable : Length 1m as standard
- RS : silicon elastomer insulated tapes.
- · RS/T : with tinned copper braid for
 - earthing and mechanical protection.
- · RS/I : with stainless steel braid for
 - earthing and mechanical protection.

· Special production on request.

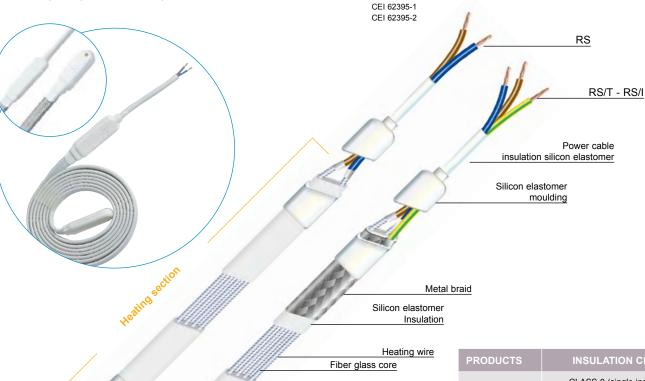
Applications

RS, RS/T and RS/I heating tapes are designed for maintaining temperatures of up to 140°C. They are insulated with a completely sealed silicon elastomer.



To ensure that these heating elements enjoy a long service life, we recommend using a control device.

Standards



PRODUCTS	INSULATION CLASS
RS	CLASS 0 (single insulated) CLASS III (if low Voltage)
RS/T - RS/I	CLASS I (earthing)

Silicon elastomer moulding Heating wire Diameter

Max. power

Voltage Permissible surface temperature

Tolerances

Connection and end insulation Ingress protection code Minimum bending radius

Nickel-Copper or Nickel-Chrome 3 x 12 mm 3.5 x 12.5 mm 20 W/m to maintain at 140°C 40 W/m to maintain at 105°C 60 W/m to maintain at 80°C Any voltage on request up to 500 V from - 70°C to + 200°C Power : ± 10 % Diameter : + 0.2 / - 0.1 mm Length: ± 1 % Sealed silicon elastomer moulding IP66

6 x the thickness

Use

Heating tapes are series resistors. Consult the pages of the catalogue devoted to the corresponding general operating principles, general instructions for use and accessories.

FLEXELEC S.A.S

10, rue des frères Lumière Z.A. du Bois Rond 69720 ST BONNET DE MURE - FRANCE Tél : + 33 (0)4.72.48.30.90

E-mail : flexelec@omerin.com

FLEXELEC Dept OMERIN ASIA Pte Ltd

OMERIN ASIA Pte Ltd 51 Goldhill Plaza #08-11 SINGAPORE 308900 Tel: + 65.6255.4778 Fax: + 65.6255.4779 E-mail: sales@omerin.com.sg

FLEXELEC (UK) Ltd
Unit 11 Kings Park Industrial Estate
Primrose Hill - KINGS LANGLEY
Hertfordshir - WD4 8ST - UK
Tel: + 44 (0) 1923.274477
Fax: + 44 (0) 1923.270264
E-mail: sales@omerin.co.uk

FLEXELEC Dept OMERIN GmbH



TEMPERATURE MAINTENANCE SYSTEMS

Anti-condensation tapes for electric motors

www.flexelec.com

RSV









Characteristics

- Very flexible.
- · Maximum heat transfer.
- · Damp-proof.
- · Extended range of lengths and power ratings.
- · Power cable: length 500 mm as standard.
- Voltage 230 V as standard (115 V on request).
- · Approved for use in motors running in explosive atmospheres.
- ATEX certificate: Sira N° 02ATEX3410U.
- IECEx certificate: SIR 10.0151U.
- · Special production on request.
- Production on request.

Applications

RSV heating tapes are specially designed for electric motors to prevent condensation.

These elements are ready to be incorporated into the motor coil with their fibre glass braid.

RSV tapes are practical to use and very efficient.

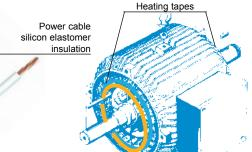
They transfer a maximum amount of heat as they are in direct contact with the stator. RSV tapes are generally energised when the motor stops.

To ensure that these heating elements enjoy a long service life, we recommend using a control device.

Standards

CEI 62395-1 NE EN 60079-30-1 CEI 62395-2 NF EN 60079-7 CAN/CSA-C22.2 n°130-03 NF EN IEC 60079-0





Fibre glass sheath

Heating wire

Dimensions

temperature Tolerances

Connection

External insulation

Permissible surface

and end insulation

Ingress protection code

Minimum bending radius

Fibre glass braid

Silicon elastomer Insulation

Heating wire

Fiber glass core

INSULATION CLASS RSV CLASS 0 (single insulated)

Standard models

Length (m)	Power (W)
0.30	25
0.43	25
0.68	40
0.79	26
1.01	42
1.06	50
1.47	65
1.70	75
1.70	100
1.85	100

Nickel-Copper or Nickel-Chrome

Fibre glass braid

3 x 11 mm

from - 70°C to + 200°C

Power: ± 10 %

Fibre glass sheath

IP53

6 x the thickness

Fibre class sheat

Use

Heating tapes are series resistors. Consult the pages of the catalogue devoted to the corresponding general operating principles, general instructions for use and accessories.

FLEXELEC S.A.S

10, rue des frères Lumière Z.A. du Bois Rond 69720 ST BONNET DE MURE - FRANCE Tél : + 33 (0)4.72.48.30.90

E-mail : flexelec@omerin.com

FLEXELEC Dept OMERIN ASIA Pte Ltd

51 Goldhill Plaza #08-11 SINGAPORE 308900 Tel: + 65.6255.4778 Fax: + 65.6255.4779 E-mail: sales@omerin.com.sg

FLEXELEC (UK) Ltd

Unit 11 Kings Park Industrial Estate Primrose Hill - KINGS LANGLEY Hertfordshire – WD4 8ST - UK Tel : + 44 (0) 1923.270264 Fast + 44 (0) 1923.270264 E-mail: sales@omerin.co.uk

FLEXELEC Dept

OMERIN GmbH

D-65510 IDSTEIN - GERMANY Tel: + 49 (0) 6126.94.31-0 Fax: + 49 (0) 6126.83.999 E-mail: omeringmbh@omerin.com

flexelection of the course of

TEMPERATURE MAINTENANCE SYSTEMS

www.flexelec.com

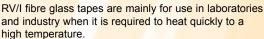
RV/I Fibre glass insulation tapes

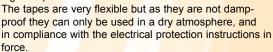


Characteristics

- · Highly flexible.
- · Minimum bending radius up to 15 mm.
- · High power rating: 250 W/m.
- High temperature: up to + 450°C.
- Not damp-proof
- · Voltage 230 V as standard.
- · Power cable : Length 500 mm as standard.
- Fibre glass insulation tapes with stainless steel braid.for mechanical protection earthing
- · Special production on request.

Applications

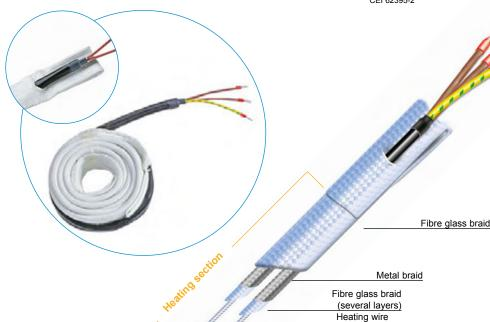




To ensure that these heating elements enjoy a long service life, we recommend using a control device.

Standards

CEI 62395-1 CEI 62395-2





Power (W)
125
250
500
750
1000
1250

PRODUCTS	INSULATION CLASS
RV/I	CLASS I (earthing)

Heating wire
Dimensions
Power
Permissible surface
temperature
Tolerances
Ingress protection code

RV/I

Nickel-Copper or Nickel-Chrome

5 x 30 mm

250 W/m

up to + 450°C

Power: ± 10 %

IP40

Use

Heating tapes are series resistors. Consult the pages of the catalogue devoted to the corresponding general operating principles, general instructions for use and accessories.

FLEXELEC S.A.S 10, rue des frères Lumière Z.A. du Bois Rond 69720 ST BONNET DE MURE - FRANCE Tél : + 33 (0)4.72.48.30.90

E-mail : flexelec@omerin.com

FLEXELEC Dept
OMERIN ASIA Pte Ltd
Unit 11 It

Ceramic fibre core

OMERIN ASIA FIE LLU
51 Goldhill Plaza #08-11
SINGAPORE 308900
Tel: + 65.6255.4778
Fax: + 65.6255.4779
E-mail: sales@omerin.com.sq

FLEXELEC (UK) Ltd Unit 11 Kings Park Industrial Estate Primrose Hill - KINGS LANGLEY Hertfordshire – WD4 8ST - UK Tel : + 44 (0) 1923.274477 Fax : + 44 (0) 1923.270264 E-mail : sales@omerin.co.uk

FLEXELEC Dept OMERIN GmbH



TEMPERATURE MAINTENANCE SYSTEMS

www.flexelec.com

RVR Silica fibre insulated tapes



Characteristics

- · Highly flexible.
- · Very high power rating 350 W/m.
- High temperature, up to + 900°C
- · Not damp-proof
- · Voltage 230 V as standard.
- Power cable: Length 400 mm as standard.
- · Special production on request.



Applications

RVR silica fibre tapes are mainly for use in laboratories and in industry if a high concentration of power is necessary or if it is required to work at high temperature, as the "silica fibre" enables the heating element to withstand temperatures of up to 900°C.

These heating tapes are for use only in dry buildings, provided extra electrical protection precautions are taken.

To ensure that these heating elements enjoy a long service life, we recommend using a control device.

Standards

Silica fibre insulation

Heating wire

Dimensions

temperature

Tolerances

Permissible surface

Ingress protection code

Power

Heating element insulation External insulation

CEI 62395-1 CEI 62395-2





Standard models

Length (m)	Power (W)
0.5	175
1	350
1.5	525
2	700
2.5	875
3	1050

INSULATION CLASS CLASS 0 (single insulated)

> Nickel-Copper or Nickel-Chrome Fibre glass braid

> > Silica fibre

8 x 30 mm

350 W/m

up to + 900°C

Power: ± 10 %

IP40

Use

Heating tapes are series resistors. Consult the pages of the catalogue devoted to the corresponding general operating principles, general instructions for use and accessories.

FLEXELEC S.A.S

10, rue des frères Lumière Z.A. du Bois Rond 69720 ST BONNET DE MURE - FRANCE Tél : + 33 (0)4.72.48.30.90

E-mail : flexelec@omerin.com

FLEXELEC Dept OMERIN ASIA Pte Ltd

OMERIN ASIA Pte Ltd 51 Goldhill Plaza #08-11 SINGAPORE 308900 Tel: + 65.6255.4778 Fax: + 65.6255.4779 E-mail: sales@omerin.com.sg

FLEXELEC (UK) Ltd

PLEAELEU (UM) LTd Unit 11 Kings Park Industrial Estate Primrose Hill - KINGS LANGLEY Hertfordshire – WD4 8ST - UK Tel : + 44 (0) 1923.274477 Fax : + 44 (0) 1923.270264 E-mail : sales@omerin.co.uk

FLEXELEC Dept OMERIN GmbH

D-65510 IDSTEIN - GERMANY Tel: + 49 (0) 6126.94.31-0 Fax: + 49 (0) 6126.83.999 E-mail: omeringmbh@omerin.com



Flexible heating cables and elements temperature maintenance systems



STOPGEL® - ANTIFREEZE®

STOPGEL - ANTIFREEZE

READY-TO-USE CABLES

STOPGEL® - ANTIFREEZE®



TEMPERATURE MAINTENANCE SYSTEMS

www.flexelec.com

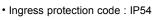
STOPGEL - ANTIFREEZE Ready-to-use cables

VERITAS certificate N° 1563016



Characteristics

- Voltage 230 V 50 Hz.
- · Double insulation.
- · Protection class II.
- Permissible service temperature from 30°C to + 80°C.
- · Complete kit for easy installation.
- · Power rating 15 W/m.
- Flat section 5 x 7 mm for better heat transfer.
- 1 meter long power supply at one end only.
- · Electrical connection plug included.
- Thermostat incorporated at the end of the cable.
- · Fitting accessories supplied.
- · 2 years guarantee.
- · Special production on request.



Applications

STOPGEL - ANTIFREEZE heating cables have been specially designed for protecting metal piping against freezing.

When properly fitted, the heating cables come into operation at + 5°C and will protect your installation against freezing.

Standards



Power supply section 1 m



PVC insulation 105°C

Silicon elastomer insulation Heating wire

Fiber glass core

Caution

These cables must never be cut to shorten

The domed part of the thermostat (sensor) must be in contact with the piping.

Standard models

	STOPGEL/3	STOPGEL/5	STOPGEL/7	STOPGEL/10	STOPGEL/15
Length (m)	3	5	7	10	15
Power (W ± 10 %)	45	75	105	150	225

External diameter of the metal piping 20 40 48 12 18 32 Thermal insulation thickness (mm) 13 19 19

Use

STOPGEL - ANTIFREEZE cables are series resistors. Consult the pages of the catalogue devoted to the corresponding general operating principles, general instructions for use and accessories.

Thermostat

FLEXELEC S.A.S

10, rue des frères Lumière Z.A. du Bois Rond 69720 ST BONNET DE MURE - FRANCE Tél : + 33 (0)4.72.48.30.90

E-mail : flexelec@omerin.com

FLEXELEC Dept OMERIN ASIA Pte Ltd

51 Goldhill Plaza #08-11 SINGAPORE 308900 Tel: + 65.6255.4778 Fax: + 65.6255.4779 E-mail: sales@omerin.com.sq

FLEXELEC (UK) Ltd


PLEAELEU (UM) LTd Unit 11 Kings Park Industrial Estate Primrose Hill - KINGS LANGLEY Hertfordshire – WD4 8ST - UK Tel : + 44 (0) 1923.274477 Fax : + 44 (0) 1923.270264 E-mail : sales@omerin.co.uk

FLEXELEC Dept OMERIN GmbH

D-65510 IDSTEIN - GERMANY Tel: + 49 (0) 6126.94.31-0 Fax: + 49 (0) 6126.83.999 E-mail: omeringmbh@omerin.com



Flexible heating cables and elements temperature maintenance systems



FLEXTRACE®

FSH2/TP

FSJ - FSJ/T - FSJ/TP	SELF-REGULATING CABLES	48
FSO - FSO/T - FSO/TP	SELF-REGULATING CABLES	49
FST - FST/T - FST/I - FST/TP - FST/TF	SELF-REGULATING CABLES	50
FSX - FSX/T - FSX/I - FSX/TF	SELF-REGULATING CABLES	51
FTC	CONSTANT POWER CABLES FOR GUTTERS	52
FTP - FTP/T - FTP/I - FTP/TP	PVC INSULATED CONSTANT POWER CABLES	53
FTP0 - FTP0/T - FTP0/TP	CONSTANT POWER CABLES FOR REFRIGERATION	54
FTSH - FTSH/T - FTSH/I - FTSH/TS - FTSH	TF SILICON ELASTOMER INSULATED CONSTANT POWER CABLES	55
FTS0 - FTS0/T - FTS0/TS	SILICON ELASTOMER INSULATED CONSTANT POWER CABLES FOR REFRIGERATION	56
FTSL/TF - FTSL/TS	CONSTANT POWER CABLES WITH SELF LIMITING EFFECT	57
FTSM - FTSM/T	SILICON ELASTOMER INSULATED CONSTANT POWER CABLES FOR REFRIGERATION	58
FTS3/IS - FTS3/IF	HIGH POWER CONSTANT POWER CABLES	59
FTTH - FTTH/T - FTTH/I - FTTH/TF - F	TTH/IS FLUOROPOLYMER INSULATED CONSTANT POWER CABLES	60
FTX1	POLYETHYLENE INSULATED CONSTANT POWER CABLES	61
C1FS/I - C2FS/I - C3FS/I	LONG CABLES AND TAPES	62
C4FS/IS	LONG CABLES AND TAPES	63
SR - SRHT	LONG CABLES AND TAPES	64-65
ZFE/CGE/ATEX - ZFA/CGA/ATEX	ATEX FLUOROPOLYMER INSULATED CONSTANT POWER CABLES	66



TEMPERATURE MAINTENANCE SYSTEMS

www.flexelec.com

FSH2/TP Self-regulating cables for temperature maintenance

Characteristics

- Withstands continuous at + 80°C.
- · Can be cut to length on site.
- · Will not self-destruct by overheating.
- Available as 40 W/m to + 10°C.
- Power supply 230 V.
- · Self-regulating cables, thermoplastic insulation with tinned copper braid and outer thermoplastic anticorrosion sheath.
- · Special production on request.





Consult the pages of the catalogue devoted to the corresponding general operating principles, general instructions for use and accessories.

10, rue des frères Lumière Z.A. du Bois Rond 69720 ST BONNET DE MURE - FRANCE Tél : + 33 (0)4.72.48.30.90

E-mail : flexelec@omerin.com

FLEXELEC S.A.S

FLEXELEC Dept OMERIN ASIA Pte Ltd

51 Goldhill Plaza #08-11 SINGAPORE 308900 Tel: + 65.6255.4778 Fax: + 65.6255.4779 E-mail: sales@omerin.com.sq

FLEXELEC (UK) Ltd

PLEAELEU (UM) LTd Unit 11 Kings Park Industrial Estate Primrose Hill - KINGS LANGLEY Hertfordshire – WD4 8ST - UK Tel : + 44 (0) 1923.274477 Fax : + 44 (0) 1923.270264 E-mail : sales@omerin.co.uk

FLEXELEC Dept OMERIN GmbH

D-65510 IDSTEIN - GERMANY Tel: + 49 (0) 6126.94.31-0 Fax: + 49 (0) 6126.83.999 E-mail: omeringmbh@omerin.com



Applications

This FSH2/TP range of self-regulating heating cables is designed for maintaining the hot water supply at a constant temperature up to +80°C.

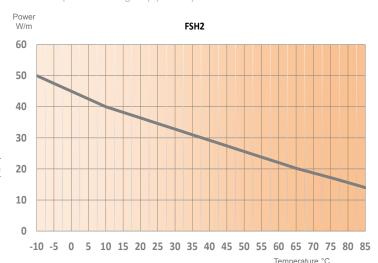
By tracing the piping network with an FSH2/TP self-regulating heating cable under the lagging, heat losses are eliminated and the water is kept at the right temperature. Other savings are obtained by doing away with the return piping, pumps, valves,

To ensure that these heating elements enjoy a long service life, we recommend using a control device.

Standards

CFI 62395-1 CEI 62395-2

Power output according to pipe temperature



	FSH2/TP 40	
Insulation	Thermoplastic	
Dimensions (Tol. +/-0.5mm)	6.8 x 13 mm	
Power at 10°C	40 W/m	
Permissible surface temperature	Unenergized circuit : max. + 100°C Energized circuit : max. + 80°C	
Max. circuit length		
16 A -10°C	75 m	
0°C	80 m	
20 A -10°C	100 m	
0°C 110 m		
Ingress protection code	IP54 with our kits	
Min. bending radius	6 x the thickness of cable	



TEMPERATURE MAINTENANCE SYSTEMS

www.flexelec.com

FSJ - FSJ/T - FSJ/TP **Self-regulating cables**



Characteristics

- · Can be cut to length on site.
- · Will not self-destruct by overheating.
- Power supply 230 V.
- Available as 15, 25 or 35 W/m at + 10°C.
- : self-regulating cables • FSJ thermoplastic insulation.
- FSJ/T : with tinned copper braid
 - for mechanical protection and hearting.
- FSJ/TP : with tinned copper braid and outer thermoplastic anticorrosion sheath.
- · Special production on request.

Applications

Self-regulating cables of the FSJ range are used to protect against freezing or to maintain moderate temperatures.

To ensure that these heating elements enjoy a long service life, we recommend using a control device

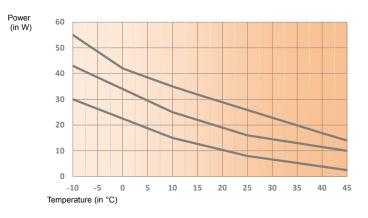


Standards

CEI 62395-1

CEI 62395-2

Power output according to pipe temperature





FSJ: 6 x 3.7 mm Dimensions FSJ/T: 6.85 x 4.15 mm tolerances +/- 0.3 mm FSJ/TP: 8.15 x 6.15 mm Power at 10°C 15 W/m 25 W/m 35 W/m Unenergized circuit : max. + 65°C Permissible surface température Energized circuit: max. + 50°C Max. circuit length 10A -20°C 80 m 50 m 40 m 10°C 100 m 70 m 60 m Ingress protection code IP54 with our kits Min. bending radius 6 x the thickness of cable

Consult the pages of our catalogue devoted to the corresponding general operating principles, general instructions for use and accessories.

> FLEXELEC S.A.S 10, rue des frères Lumière Z.A. du Bois Rond 69720 ST BONNET DE MURE - FRANCE Tél : + 33 (0)4.72.48.30.90

E-mail : flexelec@omerin.com

FLEXELEC Dept OMERIN ASIA Pte Ltd 51 Goldhill Plaza #08-11 SINGAPORE 308900 Tel: + 65.6255.4778 Fax: + 65.6255.4779 E-mail: sales@omerin.com.sg

FLEXELEC (UK) Ltd PLEABLEC (UK) LTG
Unit 11 Kings Park Industrial Estate
Primrose Hill - KINGS LANGLEY
Hertfordshire – WD4 8ST - UK
Tel : + 44 (0) 1923.274477
Fax : + 44 (0) 1923.270264
E-mail : sales@omerin.co.uk FLEXELEC Dept OMERIN GmbH

TEMPERATURE MAINTENANCE SYSTEMS

www.flexelec.com

FSO - FSO/T - FSO/TP **Self-regulating cables**



Characteristics

- · Can be cut to length on site.
- · Will not self-destruct by overheating.
- Power supply 230 V.
- Available as 10, 20, 30 or 40 W/m at + 10°C.
- : self-regulating cables • FSO
 - thermoplastic insulation.
- FSO/T : with tinned copper braid
 - for mechanical protection and hearting.
- FSO/TP: with tinned copper braid and outer thermoplastic anticorrosion sheath.
- · Special production on request.

Conductor 1.23 mm² Irradiated self-regulating material Thermoplastic insulation (FSO) Metal braid (FSO/T) Outer sheath (FSO/TP)

Consult the pages of our catalogue devoted to the corresponding general operating principles, general instructions for use and accessories..

FLEXELEC S.A.S

10, rue des frères Lumière Z.A. du Bois Rond 69720 ST BONNET DE MURE - FRANCE Tél : + 33 (0)4.72.48.30.90

E-mail : flexelec@omerin.com


FLEXELEC Dept OMERIN ASIA Pte Ltd

OMERIN ASIA Pte Ltd 51 Goldhill Plaza #08-11 SINGAPORE 308900 Tel: + 65.6255.4778 Fax: + 65.6255.4779 E-mail: sales@omerin.com.sg

long service life, we recommend using a control device.

temperatures.

Applications



Standards

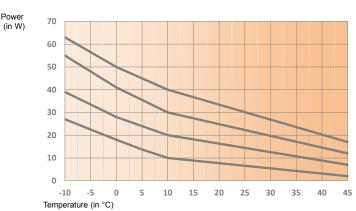
CEI 62395-1

CEI 62395-2

FLEXELEC (UK) Ltd

PLEAELEU (UM) LTd Unit 11 Kings Park Industrial Estate Primrose Hill - KINGS LANGLEY Hertfordshire – WD4 8ST - UK Tel : + 44 (0) 1923.274477 Fax : + 44 (0) 1923.270264 E-mail : sales@omerin.co.uk

Power output according to pipe temperature



		FSO 10	FSO 20	FSO 30	FSO 40
		FSO: 9.7 x 3.8 mm			
tolerance	Dimensions es +/- 0.3 mm	FSO/T: 10.65 x 4.35 mm			
			FSO/TP: 12.25 x 6.35 mm		
Р	ower at 10°C	10 W/m	20 W/m	30 W/m	40W/m
surface	Permissible température	Unenergized circuit : max. + 65°C Energized circuit : max. + 50°C			
Max.	Max. circuit length				
16A	-20°C	180 m	90 m	70 m	50 m
TOA	10°C	200 m	120 m	80 m	70 m
20A	-20°C	230 m	120 m	90 m	65 m
ZUA	10°C	230 m	140 m	110 m	80 m
Ingress pr	otection code	IP 54 with our kits			
Min. b	ending radius	6 x the thickness of cable			

Decimies 16 Decimies 10 IDSTEIN - GERMANY Tel: + 49 (0) 6126.94.31-0 Fax: + 49 (0) 6126.83.999 E-mail: omeringmbh@omerin.com



TEMPERATURE MAINTENANCE SYSTEMS

www.flexelec.com

FST - FST/T - FST/I - FST/TF - FST/TF Self-regulating cables



Characteristics

- · Can be cut to length on site.
- · Will not self-destruct by overheating.
- Power supply 230 V.
- Available as 10, 15, 25, 30 or 40 W/m at + 10°C.
- FST : self-regulating cables thermoplastic insulation.
- FST/T : with tinned copper braid.

for mechanical protection and earthing.

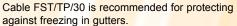
- FST/I : with stainless steel braid
 - for mechanical protection and earthing.
- FST/TP : with tinned copper braid and outer
- thermoplastic anticorrosion sheath.
 FST/TF : with tinned copper braid and outer
 - fluoropolymer sheath, ideal for the chemical industry

where corrosive products may be present.

· Special production on request.

Applications

Self-regulating cables of the FST range are used to protect against freezing or to maintain moderate temperatures.



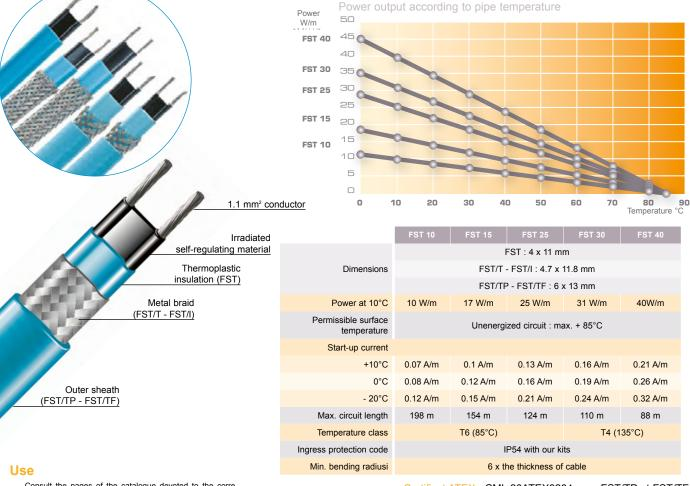
Cables of type FST/TP and FST/TF can, with the appropriate accessories, be used in an explosive atmosphere.

To ensure that these heating elements enjoy a long service life, we recommend using a control device.



Standards

CEI 62395-1 CEI 62395-2



Consult the pages of the catalogue devoted to the corresponding general operating principles, general instructions for use and accessories.

Certificat ATEX: CML 20ATEX3204 pour FST/TP et FST/TF Certificat IECEx: CML 20.0130 pour FST/TP et FST/TF

E-mail : flexelec@omerin.com

FLEXELEC Dept
OMERIN ASIA Pte Ltd
51 Goldhill Plaza #08-11
SINGAPORE 308900
Tel: + 65.6255.4778
Fax: + 65.6255.4779

E-mail: sales@omerin.com.sq

FLEXELEC (UK) Ltd
Unit 11 Kings Park Industrial Estate
Primrose Hill - KINGS LANGLEY
Hertfordshire - WD4 8ST - UK
Tel : + 44 (0) 1923.270477
Fax : + 44 (0) 1923.270264
E-mail : sales@omerin.co.uk

FLEXELEC Dept
OMERIN GmbH
Buchwiese 16
D-65510 IDSTEIN - GERMANY
Tel: + 49 (0) 6126.94.31-0
Fax: + 49 (0) 6126.83.999

E-mail: omeringmbh@omerin.com



TEMPERATURE MAINTENANCE SYSTEMS

www.flexelec.com

FSX - FSX/T - FSX/I - FSX/TF **Self-regulating cables**

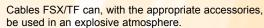


Characteristics

- Available as 15, 30, 45, 60 or 75 W/m at + 10°C.
- · Can be cut to length on site.
- · Will not self-destruct by overheating.
- · Power supply 230 V.
- FSX : self-regulating cables, fluoropolymer insulation.
- · FSX/T : with tinned copper braid.
 - for mechanical protection and earthing.
- FSX/I : with stainless steel braid .
 - for mechanical protection and earthing.
- FSX/TF : with tinned copper braid and outer fluoropolymer
 - sheath, ideal for the chemical industry where corrosive substances can be present
- · Special production on request.

Applications

FSX self-regulating cables are recommended to protect against freezing or to maintain high temperatures.

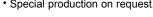


To ensure that these heating elements enjoy a long service life, we recommend using a control device.

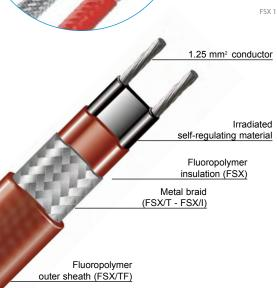


Standards

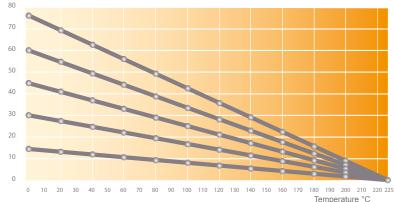
CEI 62395-1 NF EN 60079-30-1 CEI 62395-2 NF EN 60079-7 NF EN IEC 60079-0 CAN/CSA-C22.2 n°130-03







Power output according to pipe temperature



	FSX 15	FSX 30	FSX 45	FSX 60	FSX 75	
		FS	X: 4,5 x 10,5			
Dimensions	FSX/T - FSX/I : 5 x 11,5 mm					
	FSX/TF : 6 x 13 mm					
Power at 10°C	15 W/m	75 W/m				
Permissible surface temperature	Unenergized circuit : + 225°C					
Max. circuit Length	154 m	76 m	52 m			
Temperature class	T3 (200°C) T2 (300°C					
Ingress protection code	IP54 with our kits					
Min. bending radius	6 x the thickness of cable					

Consult the pages of the catalogue devoted to the corresponding general operating principles, general instructions for use and accessories.

FLEXELEC S.A.S

10, rue des frères Lumière Z.A. du Bois Rond 69720 ST BONNET DE MURE - FRANCE Tél : + 33 (0)4.72.48.30.90

E-mail : flexelec@omerin.com

FLEXELEC Dept OMERIN ASIA Pte Ltd

51 Goldhill Plaza #08-11 SINGAPORE 308900 Tel: + 65.6255.4778 Fax: + 65.6255.4779 E-mail: sales@omerin.com.sg FLEXELEC (UK) Ltd

Unit 11 Kings Park Industrial Estate Primrose Hill - KINGS LANGLEY Hertfordshire – WD4 8ST - UK Tel : + 44 (0) 1923.270264 Fast + 44 (0) 1923.270264 E-mail: sales@omerin.co.uk

FLEXELEC Dept OMERIN GmbH

> D-65510 IDSTEIN - GERMANY Tel: + 49 (0) 6126.94.31-0 Fax: + 49 (0) 6126.83.999 E-mail: omeringmbh@omerin.com

ATEX certificate: CML 20ATEX3203 pour FSX/TF

IECEx certificate: CML 20.0129 pour FSX/TF

flexelection of the course of

TEMPERATURE MAINTENANCE SYSTEMS

www.flexelec.com

FTC Constant power cables for gutters

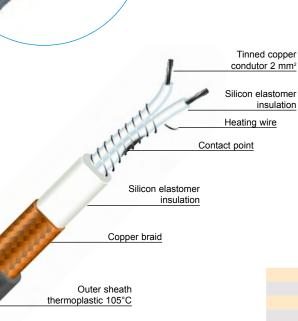




Characteristics

- · Hard-wearing and flexible.
- · Can be cut to length on site.
- · Extremely simple termination.
- · Cold tail incorporated: no extra connection necessary.
- Available as 30 and 40 W/m.
- · Power supply 230 V.
- Copper braid and thermoplastic outer sheath to protect against LIV rays
- · Special production on request.





Applications

The FTC is a constant power cable designed to protect drainpipes and gutters against freezing.

It also guards against the consequences of two phenomena that occur in winter:

- Gutters obstructed by snowfalls: when snow on the roof melts, water cannot drain away properly and may infiltrate the facades of the building.
- Icicles hanging from gutters can be dangerous when they fall off.

Placed in the bottom of gutters and in drainpipes, the cable maintains a drainage channel for the water and prevents ice from forming.

To ensure that these heating elements enjoy a long service life, we recommend using a control device

Standards

CEI 62395-1 CEI 62395-2

CEI 62395-2

Installation

There are two ways of fitting the cable in the gutter or drainpipe:

- Thoroughly degrease and dry the support and lay the cable, covering it completely with FTAL aluminium adhesive tape.
- Glue the cable into the bottom of the gutter every meter or so using SILT 100 silicon adhesive.

In drainpipes, hold the cable in place with an FX/CRT hook.

Controlling the installation with an FX/CDM2 or FX/CDM3 hygrothermostat will lead to significant energy savings.

Heating wire

Dimensions Power

Permissible surface temperature

Max. circuit length

Distance between 2 consecutive contact points

Ingress protection code
Min. bending radius

FTC

Nickel-Copper or Nickel-Chrome

8 x 11 mm

30 or 40 W/m From - 30°C to + 90°C

120 m in 30 W/m - 100 m in 40 W/m

700 mm

IP54 with our kits
6 x the thickness of the cable

Use

Consult the pages of the catalogue devoted to the corresponding general operating principles, general instructions for use and accessories.

FLEXELEC S.A.S 10, rue des frères Lumière Z.A. du Bois Rond 69720 ST BONNET DE MURE - FRANCE Tél : + 33 (0)4.72.48.30.90

Tél: + 33 (0)4.72.48.30.90
E-mail: flexelec@omerin.com

FLEXELEC Dept
OMERIN ASIA Pte Ltd
51 Goldhill Plaza #08-11

SINGAPORE 308900
Tel: + 65.6255.4778
Fax: + 65.6255.4779
E-mail: sales@omerin.com.sg

FLEXELEC (UK) Ltd Unit 11 Kings Park Industrial Estate Primrose Hill - KINGS LANGLEY Hertfordshire – WD4 8ST - UK Tel : + 44 (0) 1923.274477 Fax : + 44 (0) 1923.270264 E-mail : sales@omerin.co.uk



TEMPERATURE MAINTENANCE SYSTEMS

www.flexelec.com





FTP - FTP/T - FTP/I - FTP/TP **PVC** insulated constant power cables

Characteristics

- · Hard-wearing and flexible.
- · Can be cut to length on site.
- · Extremely simple termination.
- · Cold tail incorporated: no extra connection necessary.
- Available as 10, 15 and 20 W/m.
- Power supply 230 V as standard (115 V and 400 V on request).
- : PVC insulated constant power cables.
- FTP/T : with tinned copper braid.
 - for mechanical protection and earthing.
- FTP/I : with stainless steel braid .
 - for mechanical protection and earthing.
- FTP/TP : with copper braid and PVC outer sheath to protect

against corrosion.

Applications

FTP cables are particularly suitable for protecting against freezing and maintaining low temperatures. Of constant power cables for industrial use, this PVC insulated version is the most economical.

The FTP 10 (10 W/m) is recommended for plastic

1 m 0.8 m

0.7 m

To ensure that these heating elements enjoy a long ser vice life, we recommend using a control device.

170 m

150 m

140 m



60°C

50°C

40°C

Standards

CEI 62395-1

CEI 62395-2

 Special production on request. 		
opedial production on request.	Power	
1. 1.	10 W/m	
	15 W/m	
	20 W/m	
	Tinned copper conductor 2 mm²	
	Silicon elastomer insulation	
W. W.	Contact point	
He	ating wire	
PVC insulation 105°C (FTP)		
Metal braid (FTP/T - FTP/I)		
Outer PVC sheath 105°C	Heatir	na
(FTP/TP)	Tieaui	ıy
	Dime	ns

	FTP
Heating wire	Nickel-Copper or Nickel-Chrome
	FTP : 5 x 8 mm
Dimensions	FTP/T - FTP/I : 5.5 x 8.5 mm
	FTP/TP: 7 x 10 mm
Power	10, 15 or 20 W/m
Permissible surface temperature	de - 30°C to + 90°C
Ingress protection code	IP54 with our kits
Min. bending radius	6 x the thickness of cable

Consult the pages of the catalogue devoted to the corresponding general operating principles, general instructions for use and accessories.

FLEXELEC S.A.S

10, rue des frères Lumière Z.A. du Bois Rond 69720 ST BONNET DE MURE - FRANCE Tél : + 33 (0)4.72.48.30.90

E-mail : flexelec@omerin.com

FLEXELEC Dept OMERIN ASIA Pte Ltd

51 Goldhill Plaza #08-11 SINGAPORE 308900 Tel: + 65.6255.4778 Fax: + 65.6255.4779 E-mail: sales@omerin.com.sq PLEAELEU (UM) LTd Unit 11 Kings Park Industrial Estate Primrose Hill - KINGS LANGLEY Hertfordshire – WD4 8ST - UK Tel : + 44 (0) 1923.274477 Fax : + 44 (0) 1923.270264 E-mail : sales@omerin.co.uk

FLEXELEC (UK) Ltd

FLEXELEC Dept OMERIN GmbH D-65510 IDSTEIN - GERMANY Tel: + 49 (0) 6126.94.31-0 Fax: + 49 (0) 6126.83.999 E-mail: omeringmbh@omerin.com



TEMPERATURE MAINTENANCE SYSTEMS

www.flexelec.com

FTP0 - FTP0/T - FTP0/TP **PVC** insulated constant power cables for refrigeration

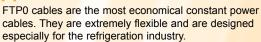




Characteristics

- · Can be cut to length on site.
- · Extremely simple termination.
- · Cold tail incorporated: no extra connection necessary.
- · Available as 10 and 15 W/m.
- Power supply 230 V.
- FTP0 : PVC insulated constant power cables.
- FTP0/T : with tinned copper braid.
 - for mechanical protection and earthing.
- FTP0/TP: with copper braid and PVC outer sheath
 - to protect against corrosion.
- · Special production on request.

Applications



FTP0 10 (10 W/m) is recommended for plastic piping.

To ensure that these heating elements enjoy a long service life, we recommend using a control device

Standards

CEI 62395-1 CEI 62395-2



Tinned copper conductor 0.75 mm² Silicon elastomer Insulation Contact point Heating wire

PVC insulation 105°C (FTP0)

Metal braid (FTP0/T)

Outer sheath PVC insulation 105°C (FTP0/TP) Heating wire

Dimensions

Power Permissible surface temperature

Max. circuit length

Distance between 2 consecutive contact points Ingress protection code

Min. bending radius

FTPO

Nickel-Copper or Nickel-Chrome

FTP0:5x7mm FTP0/T: 5.5 x 7.5 mm FTP0/TP: 7 x 9 mm

10 W/m or 15 W/m from -30°C to +90°C

10 W/m : 120 m 15 W/m: 80 m 10 W/m : 1 m 15 W/m : 0.9 m IP54 with our kits 6 x the thickness of cable

Consult the pages of the catalogue devoted to the corresponding general operating principles, general instructions for use and accessories.

> FLEXELEC S.A.S 10, rue des frères Lumière Z.A. du Bois Rond 69720 ST BONNET DE MURE - FRANCE Tél : + 33 (0)4.72.48.30.90

FLEXELEC Dept OMERIN ASIA Pte Ltd 51 Goldhill Plaza #08-11 SINGAPORE 308900 Tel: + 65.6255.4778 Fax: + 65.6255.4779

FLEXELEC (UK) Ltd PLEABLEC (UK) LTG
Unit 11 Kings Park Industrial Estate
Primrose Hill - KINGS LANGLEY
Hertfordshire – WD4 8ST - UK
Tel : + 44 (0) 1923.274477
Fax : + 44 (0) 1923.270264
E-mail : sales@omerin.co.uk FLEXELEC Dept OMERIN GmbH OMERIN GIIDH Buchwiese 16 D-65510 IDSTEIN - GERMANY Tel: + 49 (0) 6126.94.31-0 Fax: + 49 (0) 6126.83.999

E-mail: omeringmbh@omerin.com

E-mail: sales@omerin.com.sq

E-mail : flexelec@omerin.com



TEMPERATURE MAINTENANCE SYSTEMS

www.flexelec.com

FTSH - FTSH/T - FTSH/I - FTSH/TS - FTSH/TF Silicon elastomer insulated constant power cables





- · Welded contact points.
- · Hard-wearing and flexible.
- · Can be cut to length on site.
- · Extremely simple termination.
- · Cold tail incorporated: no extra connection necessary.
- Available as 20, 30, 40 or 50 W/m.
- Power supply: 230 V as standard (115 V and 400 V on request).
- : silicon elastomer insulated constant power cables.
- FTSH/T : with tinned copper braid.

for mechanical protection and earthing.

: with stainless steel braid . FTSH/I

for mechanical protection and earthing.

• FTSH/TS : with tinned copper braid and silicon elastomer

outer sheat

FTSH/TF : with tinned copper braid and fluoropolymer

anti-corrosion outer sheat.

· Special production on request.

Applications

FTSH cables are particularly suitable for maintaining temperatures of up to + 150°C.

Its great flexiblity down to - 70°C means that this version is ideal for heat tracing in industrial refrigeration or in countries with very harsh climates.

To ensure that these heating elements enjoy a long service life, we recommend using a control device.



Standards

CEI 62395-1 CEI 62395-2

Power	Distance between 2 consecutive contact points	Max. circuit length	Max.maintenance temperature
20 W/m	0.7 m	140 m	150°C
30 W/m	0.7 m	120 m	140°C
40 W/m	0.6 m	100 m	120°C
50 W/m	0.6 m	80 m	90°C

Tinned copper condutor 2 mm² Silicon elastomer insulation Welded contact point Heating wire Silicon elastomer insulation (FTSH)

Metal braid (FTSH/T, FTSH/I)

> Silicon elastomer (FTSH/TS Fluoropolymer (FTSH/TF) outer sheat

	FTSH
Heating wire	Nickel-Copper or Nickel-Chrome
	FTSH: 6 x 10 mm
Dimensions	FTSH/T - FTSH/I : 6.5 x 10.5 mm
Dimensions	FTSH/TF: 7 x 10 mm
	FTSH/TS: 8 x 11 mm
Power	20, 30, 40 or 50 W/m
Permissible surface temperature	from - 70°C to + 200°C
Ingress protection code	IP54 with our kits
Min. bending radius	6 x the thickness of cable

Consult the pages of the catalogue devoted to the corresponding general operating principles, general instructions for use and accessories.

FLEXELEC S.A.S

10, rue des frères Lumière Z.A. du Bois Rond 69720 ST BONNET DE MURE - FRANCE Tél : + 33 (0)4.72.48.30.90

E-mail : flexelec@omerin.com

FLEXELEC Dept OMERIN ASIA Pte Ltd

51 Goldhill Plaza #08-11 SINGAPORE 308900 Tel: + 65.6255.4778 Fax: + 65.6255.4779 E-mail: sales@omerin.com.sq

FLEXELEC (UK) Ltd

Unit 11 Kings Park Industrial Estate Primrose Hill - KINGS LANGLEY Hertfordshire – WD4 8ST - UK Tel : + 44 (0) 1923.270264 Fast + 44 (0) 1923.270264 E-mail: sales@omerin.co.uk

FLEXELEC Dept OMERIN GmbH D-65510 IDSTEIN - GERMANY Tel: + 49 (0) 6126.94.31-0 Fax: + 49 (0) 6126.83.999

E-mail: omeringmbh@omerin.com



TEMPERATURE MAINTENANCE SYSTEMS

www.flexelec.com

FTS0 - FTS0/T - FTS0/TS Silicon elastomer insulated constant power cables for refrigeration



Characteristics

- · Can be cut to length on site.
- · Extremely simple termination.
- · Cold tail incorporated: no extra connection necessary.
- · Available as 25, 40 or 50 W/m.
- Power supply: 230 V (24 V and 115 V on request).
- : silicon elastomer insulated constant power cables.
- FTS0/T : with tinned copper braid.
 - for mechanical protection and earthing.
- FTS0/TS: with tinned copper braid and
 - silicon elastomer insulated outer sheat.
- · Special production on request.

Applications

FTS0 cables are designed for use in industrial refrigeration. Their great flexibility means that they can be incorporated into cold room doors.

They must not be used for temperature maintenance

To ensure that these heating elements enjoy a long service life, we recommend using a control device.



Standards

CEI 62395-1 CEI 62395-2

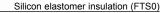


Tinned copper conductor 0.75 mm²

Silicon elastomer insulation

Contact Point

Heating wire



Tinned copper braid (FTS0/T)

Silicon elastomer insulated

outer sheat (FTS0/TS)

Heating wire Dimensions Permissible surface temperature Max. circuit length Distance between 2 consecutive contact points Ingress protection code Min. bending radius

FTS0 25	FTS0 40	FTS0 50
Nicke	l-Copper or Nickel-Ch	nrome
	FTS0:5 x 7 mm	
F	TS0/T : 5.5 x 7.5 mn	n
F	TS0/TS: 7.5 x 9.5 m	m
25 W/m	40 W/m	50 W/m
fr	rom - 70°C to + 200°C	
65 m	50 m	44 m
	0.5 m	
	IP54 with our kits	
6 2	x the thickness of cal	ole

Consult the pages of the catalogue devoted to the corresponding general operating principles, general instructions for use and accessories.

E-mail : flexelec@omerin.com

FLEXELEC Dept OMERIN ASIA Pte Ltd

51 Goldhill Plaza #08-11 SINGAPORE 308900 Tel: + 65.6255.4778 Fax: + 65.6255.4779 E-mail: sales@omerin.com.sq

FLEXELEC (UK) Ltd PLEABLEC (UK) LTG
Unit 11 Kings Park Industrial Estate
Primrose Hill - KINGS LANGLEY
Hertfordshire – WD4 8ST - UK
Tel : + 44 (0) 1923.274477
Fax : + 44 (0) 1923.270264
E-mail : sales@omerin.co.uk

FLEXELEC Dept OMERIN GmbH



TEMPERATURE MAINTENANCE SYSTEMS

www.flexelec.com

FTSL/TF - FTSL/TS

Constant power cable with self-limiting effect

Characteristics

- · Welded contact points.
- · Hard-wearing and flexible.
- · Can be cut to length on site.
- · Extremely simple termination.
- · Cold tail incorporated: no extra connection necessary.
- Available as 55, 75, 95 or 115 W/m at +20°C.
- Power supply 230 V and 400 V as standard.
- FTSL/TS : with tinned copper braid and silicon elastomer outer sheat.
- FTSL/TF : with tinned copper braid and
 - fluoropolymer anti-corrosion outer sheat.
- · Special production on request.

Applications

FTSL cables are particularly suitable for maintaining temperatures of up to + 135°C.

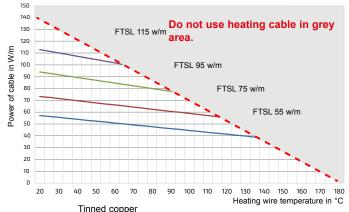
Its great flexiblity up to - 70°C means that this version is ideal for heat tracing.

To ensure that these heating elements enjoy a long service life, we recommend using a control device.



Standards

CEI 62395-1 CEI 62395-2



condutor 2 mm²

Silicon elastomer insulated

Welded contact point

The curve above presents the power in w/m in comparison to the heating wire temperature.

The heating cable must be covered 100% with an adhesive aluminium and installed on a metalic support. Consult our technical department for any informations.

Heating wire with autolimited effect

Silicon elastomer insulated

Metal braid

55 W/m 2.0 m 2.75 m 135°C 54 m 75 W/m 2.75 m 115°C 46 m 1.6 m 95 W/m 1.4 m 2.0 m 90°C 41 m 115 W/m 60°C 1.0 m 1.5 m 37 m

Silicon elastomer (FTSL/TS Fluoropolymer (FTSL/TF) Outer sheat

Consult the pages of the catalogue devoted to the corresponding general operating principles, general instructions for use and accessories.

FLEXELEC S.A.S

10, rue des frères Lumière Z.A. du Bois Rond 69720 ST BONNET DE MURE - FRANCE Tél : + 33 (0)4.72.48.30.90

E-mail : flexelec@omerin.com

FLEXELEC Dept OMERIN ASIA Pte Ltd

51 Goldhill Plaza #08-11 SINGAPORE 308900 Tel: + 65.6255.4778 Fax: + 65.6255.4779 E-mail: sales@omerin.com.sg

FLEXELEC (UK) Ltd

Unit 11 Kings Park Industrial Estate Primrose Hill - KINGS LANGLEY Hertfordshire – WD4 8ST - UK Tel : + 44 (0) 1923.270264 Fast + 44 (0) 1923.270264 E-mail: sales@omerin.co.uk

Heating wire

Dimensions

temperature

Permissible surface

Min. bending radius

Ingress protection code

FLEXELEC Dept OMERIN GmbH

D-65510 IDSTEIN - GERMANY Tel: + 49 (0) 6126.94.31-0 Fax: + 49 (0) 6126.83.999 E-mail: omeringmbh@omerin.com

Nickel FTSL/TF: 8.4 x 11.9 mm

FTSL/TS: 8.6 x 12.2 mm

from - 70°C to + 200°C

IP54 with our kits

6 x the thickness of cable



TEMPERATURE MAINTENANCE SYSTEMS

www.flexelec.com

FTSM - FTSM/T Silicon elastomer insulated constant power cable "micro"size for refrigeration

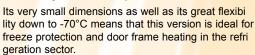


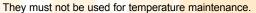
Characteristics

- · Very small diameter.
- · Round shape.
- · High flexibility
- · Can be cut to length on site..
- · Extremely simple termination.
- · Cold tail incorporated: no extra connection necessary.
- Available as 10, 20, 30 et 40 W/m (others on request).
- Power supply: 230 V as standard (others on request).
- FTSM : silicon elastomer insulated constant power cable
- FTSM/T : with tinned copper braid
 - for mechanical protection and earthing.

Applications

FTSM cables are particularly suitable for applications in the refrigeration industry.



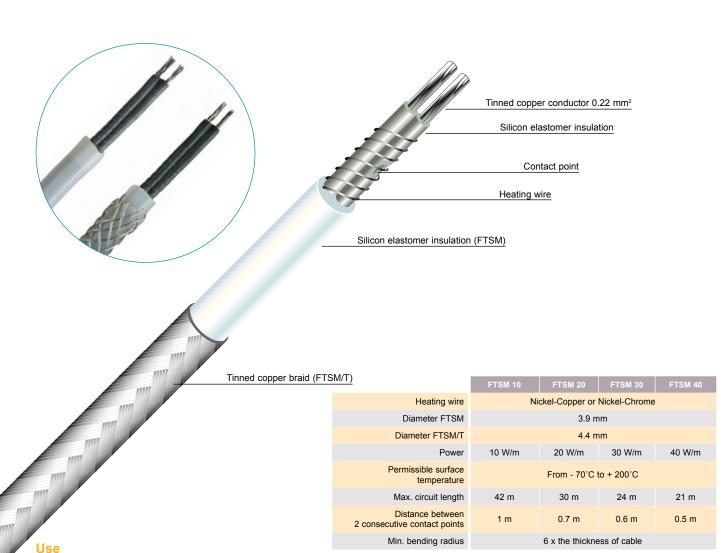


To ensure that these heating elements enjoy a long service life, we recommend using a control device.



Standards

CEI 62395-1 CFI 62395-2



Consult the pages of the catalogue devoted to the corresponding general operating principles, general instructions for use and accessories.

FLEXELEC S.A.S 10, rue des frères Lumière Z.A. du Bois Rond

69720 ST BONNET DE MURE - FRANCE Tél : + 33 (0)4.72.48.30.90

E-mail : flexelec@omerin.com

FLEXELEC Dept OMERIN ASIA Pte Ltd

51 Goldhill Plaza #08-11 SINGAPORE 308900 Tel: + 65.6255.4778 Fax: + 65.6255.4779 E-mail: sales@omerin.com.sq

FLEXELEC (UK) Ltd

PLEABLEC (UK) LTG
Unit 11 Kings Park Industrial Estate
Primrose Hill - KINGS LANGLEY
Hertfordshire – WD4 8ST - UK
Tel : + 44 (0) 1923.274477
Fax : + 44 (0) 1923.270264
E-mail : sales@omerin.co.uk

FLEXELEC Dept OMERIN GmbH



TEMPERATURE MAINTENANCE SYSTEMS

www.flexelec.com

FTS3/IS - FTS3/IF **High power constant power cables**



Characteristics

- · Welded contact points.
- · Can be cut to length on site.
- · Extremely simple termination.
- · Cold tail incorporated: no extra connection necessary.
- Available as 100 W/m.
- Power supply 230 V or 400 V (option 750 V)
- FTS3/IS : Stainless steel braid and silicon elastomer outer sheath.
- FTS3/IF : Stainless steel braid and fluoropolymer outer sheath.
- · Special production on request.

Applications

FTS3/IS and FTS3/IF cables are designed for protecting railway lines, points and power rails from freezing or for keeping them clear of snow.

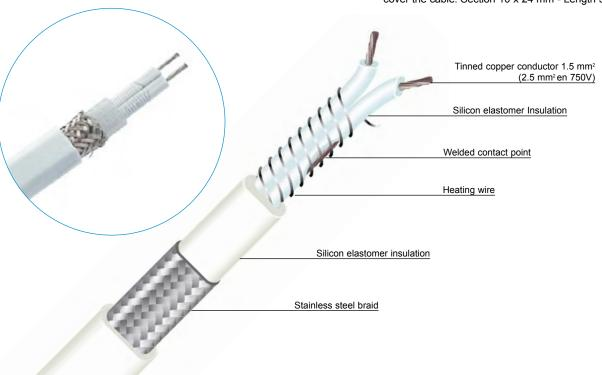
To ensure that these heating elements enjoy a long service life, we recommend using a control device.

Standards

CEI 62395-1 NF EN 60077-1 CEI 62395-2 NF EN 60077-2

Fitting:

As a fitting accessory, we offer a U-shaped composite profile to cover the cable. Section 10 x 24 mm - Length 3 m.



Silicon elastomer (FTS3/IS) Fluoropolymer (FTS3/IF) outer sheath

Heating wire Dimensions Power

Permissible surface temperature

Max. circuit length Distance between 2

consecutive contact points Ingress protection code

Min. bending radius

Nickel-Copper or Nickel-Chrome FTS3/IS: 9 x 16 mm - FTS3/IF: 7.6 x 13.6 mm 100 W/m (up to 150W/m in 750v)

from - 70°C to + 200°C

40 m

0.35 m in 230 or 750v 0.50 m in 400v

IP54 with our kits 6 x the thickness of cable

Consult the pages of the catalogue devoted to the corresponding general operating principles, general instructions for use and accessories.

FLEXELEC S.A.S

10, rue des frères Lumière Z.A. du Bois Rond 69720 ST BONNET DE MURE - FRANCE Tél : + 33 (0)4.72.48.30.90

E-mail : flexelec@omerin.com

FLEXELEC Dept OMERIN ASIA Pte Ltd

51 Goldhill Plaza #08-11 SINGAPORE 308900 Tel: + 65.6255.4778 Fax: + 65.6255.4779 E-mail: sales@omerin.com.sg

FLEXELEC (UK) Ltd

PLEAELEU (UM) LTd Unit 11 Kings Park Industrial Estate Primrose Hill - KINGS LANGLEY Hertfordshire – WD4 8ST - UK Tel : + 44 (0) 1923.274477 Fax : + 44 (0) 1923.270264 E-mail : sales@omerin.co.uk

FLEXELEC Dept OMERIN GmbH

D-65510 IDSTEIN - GERMANY Tel: + 49 (0) 6126.94.31-0 Fax: + 49 (0) 6126.83.999 E-mail: omeringmbh@omerin.com



TEMPERATURE MAINTENANCE SYSTEMS

www.flexelec.com

FTTH - FTTH/T - FTTH/I - FTTH/TF - FTTH/IS Fluoropolymer insulated constant power cables



Characteristics

- · Welded contact points.
- · Hard-wearing and flexible.
- · Can be cut to length on site.
- · Extremely simple termination.
- · Cold tail incorporated: no extra connection necessary.
- Available as 20, 30, 40 or 50 W/m.
- Power supply 230 V as standard (400 V on request).
- : fluoropolymer insulated constant power cables.
- FTTH/T : with tinned copper braid.
 - for mechanical protection and earthing.
- FTTH/I : with stainless steel braid .
 - for mechanical protection and earthing.
- FTTH/TF : with tinned copper braid and fluoropolymer anti-corrosion outer sheath.
- FTTH/IS : with stainless steel braid and
 - silicon elastomer outer sheath.
- · Special production on request.

Applications

The FTTH range is particularly suitable for maintaining temperatures up to + 150°C.

Their fluoropolymer insulation endows them

with the ability to withstand corrosive substances, making FTTH cables particularly well-suited for use in the chemical industry.

To ensure that these heating elements enjoy a long service life, we recommend using a control device.



Standards

CEI 62395-1 CEI 62395-2

Power	Distance between 2 consecutive contact points	Max. circuit length	Max. maintenance temperature
20 W/m	0.7 m	140 m	150°C
30 W/m	0.7 m	120 m	140°C
40 W/m	0.6 m	100 m	120°C
50 W/m	0.6 m	90 m	90°C

Tinned copper condutor 2 mm²

Silicon elastomer insulation

Welded contact point

Heating wire

Fluoropolymer insulation (FTTH)

Metal braid (FTTH/T - FTTH/I)

Silicon elastomer (FTTH/IS)
Fluoropolymer (FTTH/TF)
outer sheath

Heating wire	Nickel-Copper or Nickel-Chrome					
Dimensions	FTTH: 5 x 8 mm					
	FTTH/T - FTTH/I : 5.5 x 8.5 mm					
	FTTH/TF: 6 x 9 mm					
	FTTH/IS: 7 x 10 mm					
Power	20, 30, 40 or 50 W/m					
Permissible surface temperature	from - 70°C to + 200°C					
Ingress protection code	IP54 with our kits					
Min. bending radius	6 x the thickness of cable					

Consult the pages of the catalogue devoted to the corresponding general operating principles, general instructions for use and accessories.

E-mail : flexelec@omerin.com

FLEXELEC Dept OMERIN ASIA Pte Ltd 51 Goldhill Plaza #08-11 SINGAPORE 308900 Tel: + 65.6255.4778 Fax: + 65.6255.4779

E-mail: sales@omerin.com.sg

FLEXELEC (UK) Ltd PLEABLEC (UK) LTG
Unit 11 Kings Park Industrial Estate
Primrose Hill - KINGS LANGLEY
Hertfordshire – WD4 8ST - UK
Tel : + 44 (0) 1923.274477
Fax : + 44 (0) 1923.270264
E-mail : sales@omerin.co.uk

FLEXELEC Dept OMERIN GmbH



TEMPERATURE MAINTENANCE SYSTEMS

www.flexelec.com

FTX1

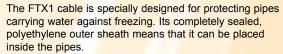
Polyethylene insulated constant power cables



Characteristics

- · Hard-wearing, flexible and sealed.
- · Can be cut to length on site.
- · Extremely simple termination.
- · Cold tail incorporated: no extra connection necessary.
- Available as 10 W/m.
- · Power supply 230 V.
- · Copper braid and polyethylene outer sheath.
- · Cable halogene free.
- · Special production on request.

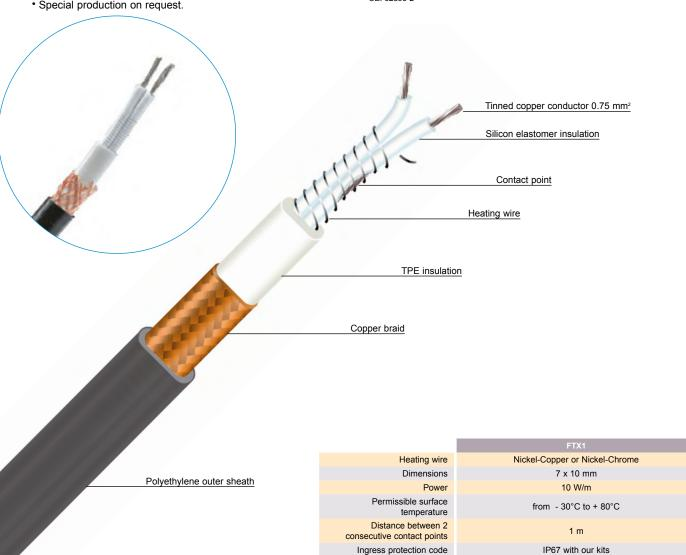
Applications



To ensure that these heating elements enjoy a long service life, we recommend using a control device.

Standards

CEI 62395-1 CEI 62395-2



Consult the pages of the catalogue devoted to the corresponding general operating principles, general instructions for use and accessories.

FLEXELEC S.A.S

10, rue des frères Lumière Z.A. du Bois Rond 69720 ST BONNET DE MURE - FRANCE Tél : + 33 (0)4.72.48.30.90

E-mail : flexelec@omerin.com

FLEXELEC Dept OMERIN ASIA Pte Ltd

OMERIN ASIA Pte Ltd 51 Goldhill Plaza #08-11 SINGAPORE 308900 Tel: + 65.6255.4778 Fax: + 65.6255.4779 E-mail: sales@omerin.com.sg

FLEXELEC (UK) Ltd

PLEAELEU (UM) LTd Unit 11 Kings Park Industrial Estate Primrose Hill - KINGS LANGLEY Hertfordshire – WD4 8ST - UK Tel : + 44 (0) 1923.274477 Fax : + 44 (0) 1923.270264 E-mail : sales@omerin.co.uk

Min. bending radius

FLEXELEC Dept OMERIN GmbH

OMERIN GmbH
Buchwiese 16
D-65510 IDSTEIN - GERMANY
Tel: + 49 (0) 6126.94.31-0
Fax: + 49 (0) 6126.83.999
E-mail: omeringmbh@omerin.com

6 x the thickness of cable



TEMPERATURE MAINTENANCE SYSTEMS

www.flexelec.com

C1FS/I - C2FS/I - C3FS/I Long cables and tapes

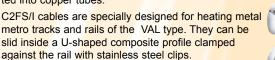
CE

Characteristics

- · Designed according to customer requirements.
- · For very long circuits.
- · Highly corrosion-resistant.
- · Connection via tubular connectors and heat-shrink sheath.
- · Stainless steel braid.
- · Mechanical protection and earthing.
- Fluoropolymer and silicon elastomer insulation.
- · Special production on request.

Applications

C1FS/I cables are specially designed for heating concrete tracks for VAL type metros. They can be terminated into copper tubes.

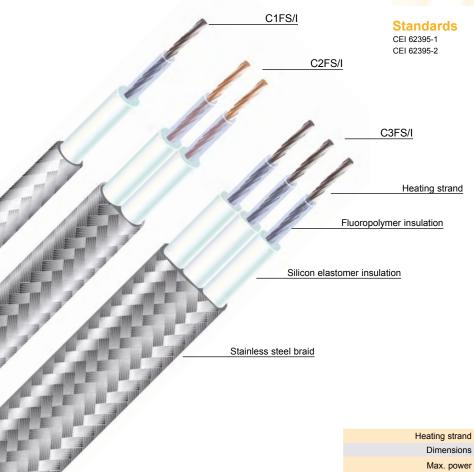


C3FS/I tapes are used when it is required to trace very long stretches, where a 400V, 3-phase power supply is available, for example in pits or tunnels.

To ensure that these heating elements enjoy a long service life, we recommend using a control device.



NF EN 60077-1 NF EN 60077-2





Max. voltage Permissible surface Tolerance Ingress protection code Min. bending radius

Nickel-Copper or Nickel-Chrome Ø 6.5 mm 5 x 9 mm 7 x 16 mm 40 W/m 60 W/m 80 W/m 750 V de - 70°C to + 200°C Resistance ± 10 % IP54 with our kits 6 x the diameter or the thickness

Use

Consult the pages of the catalogue devoted to the corresponding general operating principles, general instructions for use and accessories.

> FLEXELEC S.A.S 10, rue des frères Lumière Z.A. du Bois Rond 69720 ST BONNET DE MURE - FRANCE Tél : + 33 (0)4.72.48.30.90

E-mail : flexelec@omerin.com

FLEXELEC Dept OMERIN ASIA Pte Ltd

51 Goldhill Plaza #08-11 SINGAPORE 308900 Tel: + 65.6255.4778 Fax: + 65.6255.4779 E-mail: sales@omerin.com.sq

FLEXELEC (UK) Ltd PLEABLEC (UK) LTG
Unit 11 Kings Park Industrial Estate
Primrose Hill - KINGS LANGLEY
Hertfordshire – WD4 8ST - UK
Tel : + 44 (0) 1923.274477
Fax : + 44 (0) 1923.270264
E-mail : sales@omerin.co.uk

FLEXELEC Dept OMERIN GmbH



TEMPERATURE MAINTENANCE SYSTEMS

www.flexelec.com

C4FS/IS Long cables and tapes

CE

Characteristics

- · Designed according to customer requirements.
- · For very long circuits.
- · Highly corrosion-resistant.
- · Connection via tubular connectors and heat-shrink sheath.
- · Stainless steel braid.
- · Mechanical protection and earthing.
- Fluoropolymer and silicon elastomer insulation.
- · Special production on request.

Applications

C4FS/IS cables are used when it is required to trace very long stretches, where electrical supply is available only at one end, for example in case of pits,tunnels, heating tracks, pipes,...

Through their building, these heating cables allow a power modulation from single to double thanks to an adequat electrical coupling.




To ensure that these heating elements enjoy a long service life, we recommend using a control device.

Standards

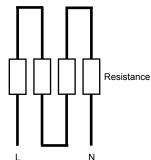
CEI 62395-1 CEI 62395-2

NF EN 60077-1 NF EN 60077-2



Example of electrical tracing typ 1 Resistance

Example of electrical tracing typ 2



Heating strand Dimensions Max. power Max. voltage Permissible surface temperature Tolerance Ingress protection code Min. bending radius

Nickel-Copper or Nickel-Chrome 6 x 16.8 mm 120 W/m 1000 V according to IEC 62395-1

From - 70°C to + 200°C

Resistance ± 10 % IP54 with our kits 6 x the thickness of cable

Use

Consult the pages of the catalogue devoted to the corresponding general operating principles, general instructions for use and accessories.

Silicon elastomer insulation

FLEXELEC S.A.S

10, rue des frères Lumière Z.A. du Bois Rond 69720 ST BONNET DE MURE - FRANCE Tél : + 33 (0)4.72.48.30.90

E-mail : flexelec@omerin.com

FLEXELEC Dept OMERIN ASIA Pte Ltd

51 Goldhill Plaza #08-11 SINGAPORE 308900 Tel: + 65.6255.4778 Fax: + 65.6255.4779 E-mail: sales@omerin.com.sg

FLEXELEC (UK) Ltd PLEAELEU (UM) LTd Unit 11 Kings Park Industrial Estate Primrose Hill - KINGS LANGLEY Hertfordshire – WD4 8ST - UK Tel : + 44 (0) 1923.274477 Fax : + 44 (0) 1923.270264 E-mail : sales@omerin.co.uk FLEXELEC Dept OMERIN GmbH D-65510 IDSTEIN - GERMANY Tel: + 49 (0) 6126.94.31-0 Fax: + 49 (0) 6126.83.999 E-mail: omeringmbh@omerin.com

TEMPERATURE MAINTENANCE SYSTEMS

www.flexelec.com

SR - SRHT Long cables and tapes

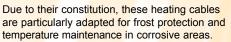
CE

Characteristics

- · Designed according to customer requirements.
- · For very long circuits.
- · Highly corrosion-resistant.
- · Very good resistance to mechanical stress.
- · Connection with specific accessories.
- · Nickel-copper braid, for mechanical protection and earthing.
- Fluoropolymer insulation.
- · Special production on request.

Applications

SR and SRHT cables are used when it is required to trace very long stretches, where power supply is available only at one end for example in pits, tunnels, heating tracks, pipes,...



To ensure that these heating elements enjoy a long ser vice life, we recommend using a control device.





Standards

CEI 62395-1 NF EN 60077-1 CEI 62395-2 NF EN 60077-2 CAN/CSA-C22.2 n°130-03 NF EN 60079-30-1 C22.2 N° 210 (cUL) NF EN IEC 60079-0 NF EN 60079-7

Resistance characteristics


The table below gives the resistance values in Ohm / m at the nominal voltage and for an ambient temperature of 20 ° C.

These values indicate the linear resistance for each conductor. Power supply variations and temperature coefficients may affect the given values.

The connection and use of these products are aimed to electrical professionals.

Contact our technical service for more informa-

Тур	Max. linear resistance per conductor at +20°C in Ohms/m
SR1 : 1 conductor SR2 : 2 conductors SR3 : 3 conductors	0,01939
	0,01512
	0,00955
	0,00600
	0,00348
	0,00243



іур	in Ohms/m
SR1 : 1 conductor SR2 : 2 conductors SR3 : 3 conductors	0,01939
	0,01512
	0,00955
	0,00600
	0,00348
	0,00243

Consult the pages of the catalogue devoted to the corresponding general operating principles, general instructions for use and accessories.

Heating strand Nickel-Copper or Nickel-Chrome SR1: Diameter 5 to 8 mm SR2: 6x9 to 10x15 mm SR3: 6x12 to 10x19 mm 40 W/m of cable (UL version) Max. power others contact us Max. voltage 600 V 1200 V Permissible surface From - 60°C From - 60°C temperature to + 200°C to + 260°C Resistance + 10 % Tolerance Min. bending radius 6 x the diameter or the thickness Ingress protection code IP54 to IP67 with our kits

FLEXELEC S.A.S

10, rue des frères Lumière Z.A. du Bois Rond 69720 ST BONNET DE MURE - FRANCE Tél : + 33 (0)4.72.48.30.90

E-mail : flexelec@omerin.com

FLEXELEC Dept OMERIN ASIA Pte Ltd

51 Goldhill Plaza #08-11 SINGAPORE 308900 Tel: + 65.6255.4778 Fax: + 65.6255.4779 E-mail: sales@omerin.com.sq

FLEXELEC (UK) Ltd PLEABLEC (UK) LTG
Unit 11 Kings Park Industrial Estate
Primrose Hill - KINGS LANGLEY
Hertfordshire – WD4 8ST - UK
Tel : + 44 (0) 1923.274477
Fax : + 44 (0) 1923.270264
E-mail : sales@omerin.co.uk FLEXELEC Dept OMERIN GmbH



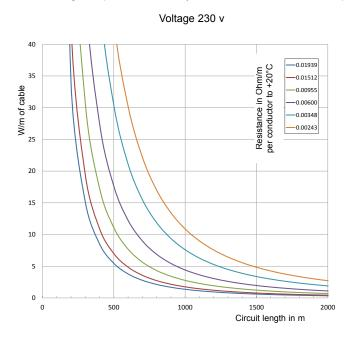
TEMPERATURE MAINTENANCE SYSTEMS

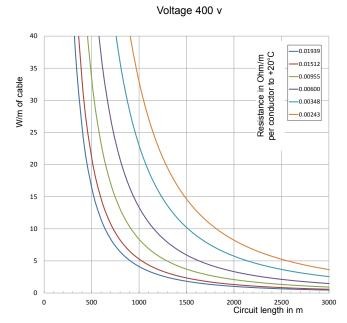
www.flexelec.com

SR - SRHT Long cables and tapes

Circuit lengths for 2 conductors serie coupling

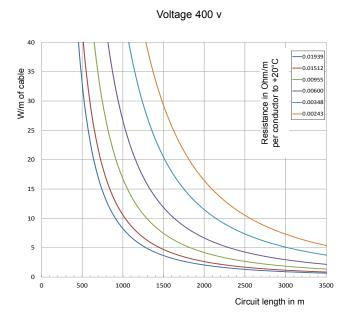
The graphs below indicate the nominal power at +20°C in function of the total length of cable installed at a rated voltage The lengths represent the totality of installed cables, in serie coupling under a single phase voltage, for SR1 and SR2 version.

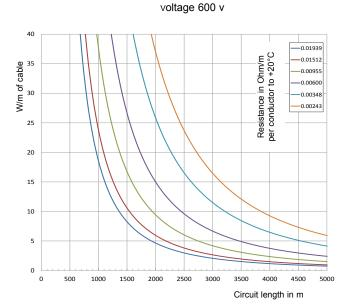




Circuit lengths for 3 conductors star coupling

The graphs below indicate the nominal power at +20°C in function of the total length of cable installed at a rated voltage The lengths represent the totality of installed cables, in star coupling at the end of the circuit with a 3-phase power-supply, for SR3 versions.





FLEXELEC S.A.S 10, rue des frères Lumière Z.A. du Bois Rond 69720 ST BONNET DE MURE - FRANCE Tél : + 33 (0)4.72.48.30.90

E-mail : flexelec@omerin.com

FLEXELEC Dept OMERIN ASIA Pte Ltd 51 Goldhill Plaza #08-11 SINGAPORE 308900 Tel: + 65.6255.4778 Fax: + 65.6255.4779 E-mail: sales@omerin.com.sg

FLEXELEC (UK) Ltd Unit 11 Kings Park Industrial Estate Primrose Hill - KINGS LANGLEY Hertfordshire – WD4 8ST - UK Tel : + 44 (0) 1923.270264 Fast + 44 (0) 1923.270264 E-mail: sales@omerin.co.uk

FLEXELEC Dept OMERIN GmbH D-65510 IDSTEIN - GERMANY Tel: + 49 (0) 6126.94.31-0 Fax: + 49 (0) 6126.83.999 E-mail: omeringmbh@omerin.com



TEMPERATURE MAINTENANCE SYSTEMS

www.flexelec.com

ZFE/CGE/ATEX - ZFA/CGA/ATEX **ATEX fluoropolymer insulated constant power cables**

ZFE/CGE/ATEX

Welde

Fluoropolymer insulation

Tinned copper braid

2 mm² conductor Silicon elastomer insulation

Heating wire

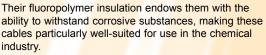
ZFA/CGA/ATEX

Characteristics

- · Welded contact points.
- · Can be cut to length on site.
- Extremely simple termination.
- · Cold tail incorporated: no extra connection necessary.
- Available as 10, 20, 30 or 40 W/m.
- · ZFA/CGA/ATEX also available as 50 W/m.
- Power supply 230 V as standard.
- ZFE/CGE/ATEX: PFE fluoropolymer insulated constant power cables with tinned copper braid and PFE fluoropolymer outer sheath.
- ZFA/CGA/ATEX : PFA fluoropolymer insulated constant power cables with tinned copper braid and PFA fluoropolymer outer sheath.
- · Special production on request.
- · Ingress protection code: IP54 with our kits

Applications


ZFE/CGE/ATEX and ZFA/CGA/ATEX cables are particularly suitable for maintaining temperatures of up to + 150°C.



These cables can be used in an explosive atmosphere with the appropriate accessories.

To ensure that these heating elements enjoy a long service life, we recommend using a control device.

ATEX certificate: LCIE N° 03ATEX6302X & II 2G/D



ricating wire										
ded contact point	ZFE/C	GE/ATE	ĸ						FA/CGA	/ATFX
Power (W/m)	10	10	20	20	30	30	40	40	50	50
Voltage (V)	230	400	230	400	230	400	230	400	230	400
Dimensions of the					5.0 >	¢ 7.3				
insulating sheath (mm)					4.6 >	k 7.5				
Max. permissible temp (°C)	170	-	145	-	115	-	75	-	-	-
when energised	-	-	-	-	-	-	-	-	-	-
Max. permissible temp (°C)	205									
when not energised	260									
Distance between 2	1.2	-	1	-	1	-	1	-	-	-
consecutive contact points (m)	1.2	2	1	1.5	1	1.2	1	1	1	1
Max. circuit	130	-	90	-	70	-	60	-	-	-
length (m)	190	220	120	170	100	160	90	150	75	135
Max. maintenance temperature for a given temperature class (°C)										
	T6 T5 T4 T3 T2									
10 W	45	45	60	60	95	95	160	160	160	215

30

Χ

Х

30

Х

Х

70

40

Х

70

40

Х

135

115

90

Consult the pages of the catalogue devoted to the corresponding general operating principles, general instructions for use and accessories.

Fluoropolymer Insulation

FLEXELEC S.A.S 10, rue des frères Lumière Z.A. du Bois Rond 69720 ST BONNET DE MURE - FRANCE Tél : + 33 (0)4.72.48.30.90

E-mail : flexelec@omerin.com

FLEXELEC Dept OMERIN ASIA Pte Ltd

51 Goldhill Plaza #08-11 SINGAPORE 308900 Tel: + 65.6255.4778 Fax: + 65.6255.4779 E-mail: sales@omerin.com.sq

FLEXELEC (UK) Ltd
Unit 11 Kings Park Industrial Estate
Primrose Hill - KINGS LANGLEY
Hertfordshire – WD4 8ST - UK
Tel : + 44 (0) 1923.274477
Fax : + 44 (0) 1923.270264
E-mail : sales@omerin.co.uk

Χ

Χ

Х

Х

Х

FLEXELEC Dept

OMERIN GmbH OMERIN GIIDH Buchwiese 16 D-65510 IDSTEIN - GERMANY Tel: + 49 (0) 6126.94.31-0 Fax: + 49 (0) 6126.83.999 E-mail: omeringmbh@omerin.com

135

115

90

135

115

90

190

170

145



TEMPERATURE MAINTENANCE SYSTEMS

www.flexelec.com

C2SSTS Long line heating cable

CE

Characteristics

- · Designed according to customer requirements.
- · For very long circuits.
- · Possible connection via tubular connectors and heat-shrink sheath.
- · Tinned copper braid for earthing.
- · Silicon elastomer insulation.
- · Ohmic value on request.

Applications

C2SSTS cables are used when it is required to trace very long stretches, where electrical supply is available only at one end, for example in case of pits,tunnels, heating tracks, pipes,...



To ensure that these heating elements enjoy a long service life, we recommend using a control device.



Standards

CEI 62395-1 CEI 62395-2 NF EN 60077-1 NF EN 60077-2



Silicon elastomer insulation

Heating strand Dimensions Max. power Max. voltage Permissible surface temperature Tolerance Ingress protection code Min. bending radius

Nickel-Copper or Nickel-Chrome 7 x 11 mm ± 1 mm 15 W/m 1000 V according to IEC 62395-1

From - 70°C to + 200°C

Resistance ± 10 % IP54 with our kits 6 x the thickness of cable

Use

Consult the pages of the catalogue devoted to the corresponding general operating principles, general instructions for use and accessories.

FLEXELEC S.A.S

10, rue des frères Lumière Z.A. du Bois Rond 69720 ST BONNET DE MURE - FRANCE Tél : + 33 (0)4.72.48.30.90

E-mail : flexelec@omerin.com

FLEXELEC Dept

OMERIN ASIA Pte Ltd 51 Goldhill Plaza #08-11 SINGAPORE 308900 Tel : + 65.6255.4778 Fax : + 65.6255.4779 E-mail : sales@omerin.com.sg

FLEXELEC (UK) Ltd PLEAELEU (UM) LTd Unit 11 Kings Park Industrial Estate Primrose Hill - KINGS LANGLEY Hertfordshire – WD4 8ST - UK Tel : + 44 (0) 1923.274477 Fax : + 44 (0) 1923.270264 E-mail : sales@omerin.co.uk



câbles et éléments chauffants souples systèmes de maintien en température



FLEXFLOOR®

UNDERFLOOR HEATING CABLES

KY - KYCY	CABLES FOR UNDERFLOOR HEATING	68
KYCYR	SERIE CABLES FOR UNDERFLOOR HEATING	69
KYX	SERIE CABLES FOR ROAD HEATING	70

FLEXFLOOR®



TEMPERATURE MAINTENANCE SYSTEMS

www.flexelec.com

KY - KYCY Underfloor heating cables



Characteristics

- · Hard-wearing and flexible.
- · Mechanical protection and earthing.
- KYCY sold by the meter or as a flex with 5 m of power cable at each end.
- **KY** : series cables, silicon elastomer insulated and PVC
- KYCY : series cables with an identical base to that of KY cables, with copper braided shielding and an extra
- PVC outer sheath. Special production on request.
- · Ingress protection code: IP54 terminated cable by ourself, KY cable IK07, KYCY cable IK08.

Applications

KYCY cables are particularly hard-wearing and are used for applications set in concrete slabs to protect against freezing or to maintain a tempera-

The cables must be set in accordance with the local regulations in force: in France these include DTU 65-7 published by AFNOR.

KY cables are for applications in which mechanical resistance is not so critical.

To ensure that these heating elements enjoy a long service life, we recommend using a control device



Standards

CEI 62395-1 NF P 52-302-1 + annex A1 CEI 62395-2 NF P 52-302-2 (DTU 65.7)

Minimum useable lengths (m)

	KY		күсү	
Resistance (Ω/m)	230 V	400 V	230 V	400 V
0.03	297	516	265	462
0.058	214	372	191	333
0.078	185	321	165	287
0.11	151	270	139	241
0.14	138	239	123	214
0.17	125	217	112	194
0.24	105	183	94	163
0.34	89	154	79	137
0.47	75	131	67	117
0.65	64	111	57	99
1	52	90	46	80
1.47	43	74	38	66
1.9	38	65	34	58
2.9	31	53	27	47
4	26	45	23	40
8	18.5	32	16.5	28.5
18	12.5	21	11	19

ΚY Heating wire coiled on a fibre glass core or heavy-duty strand **KYCY** Heating wire coiled on a fibre glass core or heavy-duty strand Silicon elastomer insulation PVC insulation 105°C Copper braided shielding PVC outer sheath 105°C

Heavy-duty strand or coiled heating wire Heating element Nickel-Copper or Nickel-Chrome Diameter 6 to 7 mm 4 to 5 mm Max. power Permissible surface up to + 80°C temperature 6 x the diameter Min. bending radius Resistance : - 5% / + 10%

Consult the pages of the catalogue devoted to the corresponding general operating principles, general instructions for use and accessories.

FLEXELEC S.A.S

10, rue des frères Lumière Z.A. du Bois Rond 69720 ST BONNET DE MURE - FRANCE Tél : + 33 (0)4.72.48.30.90

E-mail : flexelec@omerin.com

FLEXELEC Dept OMERIN ASIA Pte Ltd

51 Goldhill Plaza #08-11 SINGAPORE 308900 Tel: + 65.6255.4778 Fax: + 65.6255.4779 E-mail: sales@omerin.com.sg

FLEXELEC (UK) Ltd Unit 11 Kings Park Industrial Estate Primrose Hill - KINGS LANGLEY Hertfordshire – WD4 8ST - UK Tel : + 44 (0) 1923.270264 Fast + 44 (0) 1923.270264

OMERIN GmbH E-mail: sales@omerin.co.uk E-mail: omeringmbh@omerin.com

FLEXELEC Dept D-65510 IDSTEIN - GERMANY Tel: + 49 (0) 6126.94.31-0 Fax: + 49 (0) 6126.83.999

FLEXFLOOR®



TEMPERATURE MAINTENANCE SYSTEMS

www.flexelec.com

KYCYR

Series cables for underfloor heating

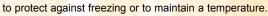


Characteristics

- · Hard-wearing and flexible.
- · For mechanical protection and earthing.
- 3 m power cable on one end only, integrated return conductor.
- Power supply: 230 V as standard.
- · Series resistance, silicon elastomer and PVC insulation, with copper braided shielding and an extra PVC outer sheath.
- · Special production on request.
- Ingress protection code: IP65 terminated cable by ourself, -IK08.

Applications

KYCYR heating cables are particularly hard-wearing and are used for applications set in concrete slabs



The cables must be set in accordance with the local regulations in force: in France these include DTU65-7 published by AFNOR.

To ensure that these heating elements enjoy a long service life, we recommend using a control device






Standards

CFI 62395-1

NF P 52-302-1 + annex A1 NF P 52-302-2 (DTU 65.7)



0.75 mm² conductor

Heavy-duty strand or coiled heating wire

PVC insulation 105°C

Thermoplastic polymer moulding

Standard 230 V models

20 W/m						
Length	Power	Resistance				
(m)	(W)	(Ω/m)				
10	200	27.0				
15	300	11.8				
20	400	6.7				
30	600	2.8				
40	800	1.65				
48	940	1.15				
55	1100	0.87				
75	1500	0.47				
90	1800	0.30				
113	2100	0.20				

10 W/m							
Length	Power	Resistance					
(m)	(W)	(Ω/m)					
13	100	41.0					
14	140	27.0					
15.5	206	16.0					
18	180	16.0					
20	160	16.0					
20	285	9.2					
21	210	11.8					
24	240	9.2					
28	280	6.7					
36	360	4.0					
44	430	2.8					
49	480	2.24					
57	560	1.65					
68	660	1.15					
78	780	0.87					
92	920	0.6					
104	1040	0.47					
128	1280	0.3					
155	1550	0.2					

Heating element

Diameter

Max. power Permissible surface temperature

Min. bending radius

Tolerance

Heavy-duty strand or coiled heating wire (Nickel-Copper or Nickel-Chrome)

7 to 8 mm

27 W/m

up to + 80°C

6 x the diameter Resistance : - 5% / + 10% Length ± 1 %

Consult the pages of the catalogue devoted to the corresponding general operating principles, general instructions for use and accessories.

> FLEXELEC S.A.S 10, rue des frères Lumière Z.A. du Bois Rond 69720 ST BONNET DE MURE - FRANCE Tél : + 33 (0)4.72.48.30.90

E-mail : flexelec@omerin.com

FLEXELEC Dept OMERIN ASIA Pte Ltd

51 Goldhill Plaza #08-11 SINGAPORE 308900 Tel: + 65.6255.4778 Fax: + 65.6255.4779 E-mail: sales@omerin.com.sg

FLEXELEC (UK) Ltd PLEABLEC (UK) LTG
Unit 11 Kings Park Industrial Estate
Primrose Hill - KINGS LANGLEY
Hertfordshire – WD4 8ST - UK
Tel : + 44 (0) 1923.274477
Fax : + 44 (0) 1923.270264
E-mail : sales@omerin.co.uk FLEXELEC Dept OMERIN GmbH

FLEXFLOOR®



TEMPERATURE MAINTENANCE SYSTEMS

www.flexelec.com

KYX Series cables for road heating

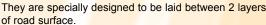


Characteristics

- · Hard-wearing and flexible.
- · Mechanical protection and earthing.
- · Will withstand at the temperature at which asphalt is laid.
- Series resistance: 0.058 at 1 $\,\Omega$ /m.
- · Silicon elastomer insulation, with copper braided shielding and an outer XLPE cross linked polyethylene sheath.
- · Special production on request.
- Ingress protection code : IP67 terminated cable by ourself -IK09.

Applications

KYX cables are used for heating floors, roads or access



Cables must be set in roads in accordance with local regulations.

To ensure that these heating elements enjoy a long service life, we recommend using a control device





Heating strand

Silicon elastomer

Copper braid

XLPE cross linked polyethylene

Heating strand Diameter Max. power Permissible continuous temperature Permissible peak temperature (10 min) Min. bending radius

Tolerance

Nickel-Copper or Nickel-Chrome 7 mm 30 W/m

up to + 90°C

up to + 250°C

6 x the diameter Resistance - 5% + 10%

Use

Consult the pages of the catalogue devoted to the corresponding general operating principles, general instructions for use and accessories.

FLEXELEC S.A.S

10, rue des frères Lumière Z.A. du Bois Rond 69720 ST BONNET DE MURE - FRANCE Tél : + 33 (0)4.72.48.30.90

E-mail : flexelec@omerin.com

FLEXELEC Dept

OMERIN ASIA Pte Ltd 51 Goldhill Plaza #08-11 SINGAPORE 308900 Tel: + 65.6255.4778 Fax: + 65.6255.4779 E-mail: sales@omerin.com.sg FLEXELEC (UK) Ltd

PLEAELEU (UM) LTd Unit 11 Kings Park Industrial Estate Primrose Hill - KINGS LANGLEY Hertfordshire – WD4 8ST - UK Tel : + 44 (0) 1923.274477 Fax : + 44 (0) 1923.270264 E-mail : sales@omerin.co.uk

FLEXELEC Dept OMERIN GmbH OMERIN GITIDI Buchwiese 16 D-65510 IDSTEIN - GERMANY Tel : + 49 (0) 6126.94.31-0 Fax : + 49 (0) 6126.83.999

E-mail: omeringmbh@omerin.com

FLEXFLOOR®

flexelection of the course of

TEMPERATURE MAINTENANCE SYSTEMS

www.flexelec.com

KYR Underfloor heating cables

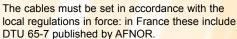
ϵ

Characteristics

- · Hard-wearing and flexible.
- · Mechanical protection and earthing.
- KYR: series cable with PVC insulation, Twisted coper wire, and PVC jacketing.

Applications

KYR cables are particularly hard-wearing and are used for applications set in concrete slabs to protect against freezing or to maintain a temperature.



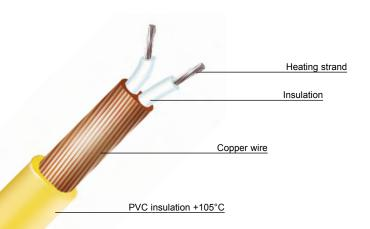
KYR cables are for applications in which mechanical resistance is not so critical.

To ensure that these heating elements enjoy a long service life, we recommend using a control device.



Standards

CEI 62395-1 NF P 52-302-1 + annex A1
CEI 62395-2 NF P 52-302-2 (DTU 65.7)



Minimum useable lengths (m)

3				
Oh	mic value	230 V	400 V	
Per resistive conductor	Per meter the 2 conductors in series		n) minimum length	
0.015	0.03	297	516	
0.029	0.058	214	371	
0.039	0.078	184	320	
0.055	0.11	155	270	
0.07	0.14	137	239	
0.085	0.17	125	217	
0.12	0.24	105	183	
0.17	0.34	88	153	
0.235	0.47	75	130	
0.325	0.65	64	111	
0.5	1	51	89	
0.735	1.47	42	74	
0.98	1.96	37	64	
1.45	2.9	30	53	
2	4	26	45	
4	8	18	32	

Heating strand
Dimensions
Max. power
Permissible surface temperature
Tolerance
Min. bending radius

Resistive alloy of Copper - Nickel - Chrome

8.5 mm x 5.5 mm

20 W/m

Up to + 80°C

Resistance: -5% / +10%

6 x the thickness

Hea

Consult the pages of the catalogue devoted to the corresponding general operating principles, general instructions for use and accessories.

FLEXELEC S.A.S 10, rue des frères Lumière Z.A. du Bois Rond 69720 ST BONNET DE MURE - FRANCE Tél: + 33 (0)4.72.48.30.90

Tél: + 33 (0)4.72.48.30.90 E-mail: flexelec@omerin.com FLEXELEC Dept
OMERIN ASIA Pte Ltd
51 Goldhill Plaza #08-11
SINGAPORE 308900
Tel: + 65.6255.4778
Fax: + 65.6255.4779

E-mail: sales@omerin.com.sq

FLEXELEC (UK) Ltd
Unit 11 Kings Park Industrial Estate
Primrose Hill - KINGS LANGLEY
Hertfordshire – WD4 8ST - UK
Tel : + 44 (0) 1923.274477
Fax : + 44 (0) 1923.270264
E-mail : sales@omerin.co.uk

FLEXELEC Dept
OMERIN GmbH
Buchwiese 16
D-65510 IDSTEIN - C
Tel: + 49 (0) 6126.94

OMERIN GmbH Buchwiese 16 D-65510 IDSTEIN - GERMANY Tel : + 49 (0) 6126,94.31-0 Fax : + 49 (0) 6126.83.999 E-mail : omeringmbh@omerin.com



Flexible heating cables and elements temperature maintenance systems



FLEXBELT®

HEATING BELTS

	FCHK HEATING BELTS FOR REFRIGERATION COMPRESSORS		
WITH INTEGRATED THERMOSTAT 73		FCHK HEATING BELTS FOR REFRIGERATION COMPRESSORS	

FLEXBELT®

TEMPERATURE MAINTENANCE SYSTEMS



www.flexelec.com

FCH Heating belts for refrigeration compressors

FL (E

Characteristics

- · Quick, safe and easy to fit.
- · Sealed silicon insulated heating element.
- · Metal braid for earthing.
- · Voltage 230 V as standard.
- Nu belts on request.
- · Special production on request.
- · Ingress protection code: IP54

Applications

FCH heating belts are fitted to refrigerating compressors to prevent the coolant from being absorbed by the oil.

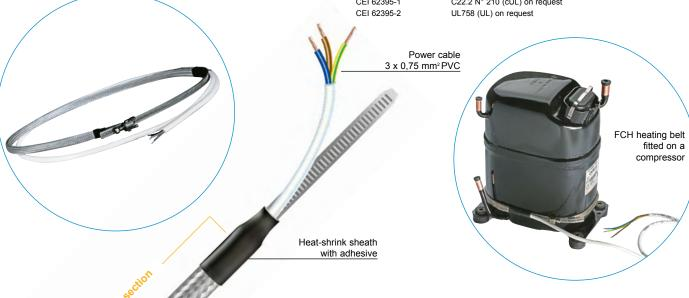
The lower the temperature, the quicker and the more complete the absorption, which can seriously damage the compressor, especially when starting up, through lack of

To ensure that these heating elements enjoy a long service life, we recommend using a control device

Standards

CEI 62395-1

C22.2 N° 210 (cUL) on request



Metal braid

Stainless steel cable clamp

Heating wire Heating element insulation Length of power cable Insulation resistance Tolerance

Nickel-Copper or Nickel-Chrome Silicon elastomer

1 m

100 MΩ min., 2500 V Power ± 10%

Standard models

	FCH-10	FCH-20	FCH-30	FCH-40	FCH-50	FCH-60
Power (W)	35	40	45	55	65	75
Min. clamping Ø (mm)	120	140	150	180	220	245
Max. clamping Ø (mm)	175	175	280	280	320	370

Heating belts are series resistors. Consult the pages of the catalogue devoted to the corresponding general operating principles, general instructions for use and accessories.

E-mail : flexelec@omerin.com

FLEXELEC Dept OMERIN ASIA Pte Ltd

51 Goldhill Plaza #08-11 SINGAPORE 308900 Tel: + 65.6255.4778 Fax: + 65.6255.4779 E-mail: sales@omerin.com.sq

FLEXELEC (UK) Ltd PLEABLEC (UK) LTG Unit 11 Kings Park Industrial Estate Primrose Hill - KINGS LANGLEY Hertfordshire – WD4 8ST - UK Tel : + 44 (0) 1923.274477 Fax : + 44 (0) 1923.270264 E-mail : sales@omerin.co.uk

FLEXELEC Dept OMERIN GmbH

OMERIN GmbH
Buchwiese 16
D-65510 IDSTEIN - GERMANY
Tel: + 49 (0) 6126.94.31-0
Fax: + 49 (0) 6126.83.999
E-mail: omeringmbh@omerin.com

FLEXBELT®



TEMPERATURE MAINTENANCE SYSTEMS


www.flexelec.com

FCHK Heating belts for refrigeration compressors with integrated thermostat



Characteristics

- · Quick, safe and easy to fit.
- · Sealed silicon insulated heating element.
- · Metal braid for earthing.
- · Voltage 230 V as standard.
- · Integrated thermostat.
- · Patented product.
- · Special production on request.





Applications

FCHK heating belts are fitted to refrigerating compressors to prevent the coolant from being absorbed by the oil.

The lower the temperature, the quicker and the more complete the absorption, which can seriously damage the compressor, especially when starting up, through lack of

The integrated thermostat on the crankcase heater makes it completely autonomous.

Standards

CEI 62395-1 CEI 62395-2



FCHK heating belt fitted on a compressor

Heating wire Heating element insulation Length of power cable Insulation resistance Tolerance

Nickel-Copper or Nickel-Chrome Silicon elastomer 1 m 100 MΩ min., 2500 V Power ± 10% Temperature on request

Standard models

	FCHK-10	FCHK-20	FCHK-30	FCHK-40	FCHK-50	FCHK-60
Power (W)	35	40	45	55	65	75
Min. clamping Ø (mm)	145	165	175	205	245	270
Max. clamping Ø (mm)	175	175	280	280	320	370

Use

Heating belts are series resistors. Consult the pages of the catalogue devoted to the corresponding general operating principles, general instructions for use and accessories.

FLEXELEC S.A.S

10, rue des frères Lumière Z.A. du Bois Rond 69720 ST BONNET DE MURE - FRANCE Tél : + 33 (0)4.72.48.30.90

E-mail : flexelec@omerin.com

FLEXELEC Dept

OMERIN ASIA Pte Ltd 51 Goldhill Plaza #08-11 SINGAPORE 308900 Tel: + 65.6255.4778 Fax: + 65.6255.4779 E-mail: sales@omerin.com.sg FLEXELEC (UK) Ltd

PLEAELEU (UM) LTd Unit 11 Kings Park Industrial Estate Primrose Hill - KINGS LANGLEY Hertfordshire – WD4 8ST - UK Tel : + 44 (0) 1923.274477 Fax : + 44 (0) 1923.270264 E-mail : sales@omerin.co.uk

FLEXELEC Dept OMERIN GmbH

OMERIN GITION Buchwiese 16 D-65510 IDSTEIN - GERMANY Tel: + 49 (0) 6126.94.31-0 Fax: + 49 (0) 6126.83.999 E-mail: omeringmbh@omerin.com



Flexible heating cables and elements temperature maintenance systems





HEATING MATS

A	ALUMINIUM HEATER MATS	75
T - TA - TV - TP	SILICON ELASTOMER HEATER MATS	76 - 77

FLEXMAT®

www.flexelec.com

TEMPERATURE MAINTENANCE SYSTEMS

Aluminium heater mats



Characteristics

- · Takes up little space.
- · Highly flexible.
- · Rectangular shapes.
- · Quick and easy to fit.
- · Any voltage on request.
- w mats on request.
- Length of power cable : 1 m as standard.
- · Special production on request.
- · Ingress protection code: IP54

Applications

Aluminium heater mats are used in many cases where large surfaces are to be heated and the power required is relatively low, for protecting against freezing or maintaining at temperatures up to + 80°C.

To ensure that these heating elements enjoy a long service life, we recommend using a control device.





Standards

CEI 62395-1 C22.2 N° 210 (cUL) on request CEI 62395-2 UL758 (UL) on request

Notes:

Options

- CLASS II insulation
- · Temperatur limit device.
- · Cut-outs.
- · Aluminium foil can be earthed.

Power cable

Aluminium foil

Aluminium foil

Heating wire Fiber glass core

PVC 105°C or silicon elastomer insulation

Adhesive backing

Heating wire Max.surface

Max.length Max. width

Thickness Max. power Permissible surface

température Max. maintenance temperature

Tolerance

Nickel-Copper or Nickel-Chrome

1.5 m²

3 m 1 m

~ 3 mm (thicker at connection point)

0.25 W/cm²

from - 60°C to + 110°C

+ 80°C

Power ± 10%

Use

Consult the pages of the catalogue devoted to the corresponding general operating principles, general instructions for use and accessories.

FLEXELEC S.A.S

10, rue des frères Lumière Z.A. du Bois Rond 69720 ST BONNET DE MURE - FRANCE Tél : + 33 (0)4.72.48.30.90

E-mail : flexelec@omerin.com

FLEXELEC Dept

PLEXELEC Dept OMERIN ASIA Pte Ltd 51 Goldhill Plaza #08-11 SINGAPORE 308900 Tel: + 65.6255.4778 Fax: + 65.6255.4779 E-mail: sales@omerin.com.sg

FLEXELEC (UK) Ltd

PLEAELEU (UM) LTd Unit 11 Kings Park Industrial Estate Primrose Hill - KINGS LANGLEY Hertfordshire – WD4 8ST - UK Tel : + 44 (0) 1923.274477 Fax : + 44 (0) 1923.270264 E-mail : sales@omerin.co.uk

FLEXELEC Dept OMERIN GmbH

OMERIN GmbH
Buchwiese 16
D-65510 IDSTEIN - GERMANY
Tel: + 49 (0) 6126.94.31-0
Fax: + 49 (0) 6126.83.999
E-mail: omeringmbh@omerin.com

FLEXMAT®

TEMPERATURE MAINTENANCE SYSTEMS

www.flexelec.com

T - TA - TV - TP Silicon elastomer heater mats



Characteristics

- · Takes up little space.
- · Highly flexible.
- A variety of shapes.
- · Quick and easy to fit.
- · Any voltage on request.
- · Length of power cable: 1 m as standard.
- T : silicon elastomer insulated mats.
- TA : with adhesive back for permanent fitting.
- TV : factory vulcanised on metal backing.
- TP : factory preformed version.
- Special production on request.
- EN 45545 certification on request.
- · Ingress protection code: IP53 (others on request).



Applications

Military: radars, missiles, temperature maintenance of electronic circuits or protective housings anticondensation for aiming devices, etc.

Office equipment: photocopiers, printers.

Rolling stock: rear-view mirrors, batteries, vehicle floors, driving cabs for locomotives, locks, tank wagons, etc.

Food service industry: electric hot-plates, double boilers, trays, etc.

Photography: developing and fixing trays.

Medical: X-rays, trays for wax impressions, apparatus for bacteria cultures or blood tests, transformation of cosmetic products, etc.

Various industries: substances in drums, heating trays, distillers, boilers, ultrasound vessels, tanks for electrolysis, process tanks, storage silos and vats, hoppers, conveyor belts, control desks, presses, repair kits for composite materials, etc.

Miscellaneous: photoelectric cells, decomposition toilets, various drying devices, etc.

To ensure that these heating elements enjoy a long service life, we recommend using a control device.

Standards

CEI 62395-1 CEI 62395-2 NF EN 45545-2 on request NF EN 60077-1 on request NF EN 60077-2 on request

Power cable

Silicon elastomer mat Heating wire Fiber glass core

Adhesive backing (optional)

Constitution

The heating part is made up of a nickel-chrome or nickel-copper alloy heating wire wound in a spiral around a slender fiber glass core.

This heating element is then placed between two layers of woven fiber glass impregnated with silicon elastomer

This material is an excellent electrical insulator (approx. 12 kV/mm), a good conductor of heat (7.10-4 W/ cm/K) and flexible. It can withstand continuous temperatures of around 200°C. The fiber glass weave endows the assembly with good mechanical resistance, while allowing it to remain very flexible.

Consult the pages of the catalogue devoted to the corresponding general operating principles, general instructions for use and accessories.

> FLEXELEC S.A.S 10, rue des frères Lumière Z.A. du Bois Rond 69720 ST BONNET DE MURE - FRANCE Tél : + 33 (0)4.72.48.30.90

E-mail : flexelec@omerin.com

FLEXELEC Dept OMERIN ASIA Pte Ltd. 51 Goldhill Plaza #08-11 SINGAPORE 308900 Tel: + 65.6255.4778 Fax: + 65.6255.4779

E-mail: sales@omerin.com.sq

FLEXELEC (UK) Ltd Unit 11 Kings Park Industrial Estate Primrose Hill - KINGS LANGLEY Hertfordshire - WD4 8ST - UK Tel : + 44 (0) 1923.270264 Fax: + 44 (0) 1923.270264

E-mail: sales@omerin.co.uk

FLEXELEC Dept OMERIN GmbH

Buchwiese 16 D-65510 IDSTEIN - GERMANY Tel: + 49 (0) 6126.94.31-0 Fax: + 49 (0) 6126.83.999 E-mail: omeringmbh@omerin.com

FLEXMAT®

TEMPERATURE MAINTENANCE SYSTEMS

www.flexelec.com

T - TA - TV - TP Silicon elastomer heater mats





Heating mats are manufactured to order and their sizes and shapes can be adapted to each situation.

They can be fixed using eyelets or hooks incorporated into the heating mat and, in some cases, vulcanized directly by us onto your metal parts. An adhesive backing can also be provided.

Other options such as double insulation, fuses, thermal cut-out devices or temperature sensors (PT100, PT1000, thermocouple,...) are available.

	T - TA - TV - TP	
Heating wire	Nickel-Copper or Nickel-Chrome	
Heating element insulation	Silicon elastomer	
Max. surface	1.5 m ²	
Max. length	3 m	
Max. width	dth 1 m	
Thickness	~ 3 mm (thicker at connection point)	
Max. power	0.5 W/cm ²	
Permissible surface temperature	From - 60°C to + 200°C	
Max. temperature maintenance	+ 160°C	
Tolerance	Power ± 10%	

Surface temperature according to power

	01101
Power W/cm²	Surface temperature (°C)
0.05	50
0.10	70
0.15	90
0.20	110
0.25	130
0.30	145
0.35	160
0.40	175
0.45	190
0.50	205
0.55	215
0.60	230
0.70	250
0.80	265
0.90	280
1.00	290
	·

For information, silicon elastomer will rapidly degrade beyond these values.

The above table gives surface temperatures for heating mats according to their power level in W/cm2, measured in the following conditions:

Heating mats placed on a 1.5mm thick horizontal aluminium plate in a calm atmosphere at +20°C. The plate is suspended in the air. Temperatures are recorded after stabilising.

Consult the pages of the catalogue devoted to the corresponding general operating principles, general instructions for use and accessories.

FLEXELEC S.A.S

10, rue des frères Lumière Z.A. du Bois Rond 69720 ST BONNET DE MURE - FRANCE Tél : + 33 (0)4.72.48.30.90

E-mail : flexelec@omerin.com

FLEXELEC Dept

OMERIN ASIA Pte Ltd 51 Goldhill Plaza #08-11 SINGAPORE 308900 Tel: + 65.6255.4778 Fax: + 65.6255.4779 E-mail: sales@omerin.com.sq

FLEXELEC (UK) Ltd

PLEAELEU (UM) LTd Unit 11 Kings Park Industrial Estate Primrose Hill - KINGS LANGLEY Hertfordshire – WD4 8ST - UK Tel : + 44 (0) 1923.274477 Fax : + 44 (0) 1923.270264 E-mail : sales@omerin.co.uk

FLEXELEC Dept OMERIN GmbH

OMERIN GmbH
Buchwiese 16
D-65510 IDSTEIN - GERMANY
Tel: + 49 (0) 6126.94.31-0
Fax: + 49 (0) 6126.83.999
E-mail: omeringmbh@omerin.com



Flexible heating cables and elements temperature maintenance systems





HEATING PLATES

PLA HEATING PLATES 79

FLEXPLATE®



TEMPERATURE MAINTENANCE SYSTEMS

www.flexelec.com

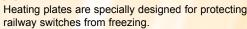
PLA **Heating plates**

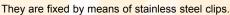


Characteristics

- Easy to fit.
- · Stands up well to the climatic, physical and chemical conditions encountered in the railway environment.
- · Special production on request.

Applications





Several plates can be connected in series (15 maximum). Connections between plates are made by meansof tubular connectors and heat-shrink sheaths.

To ensure that these heating elements enjoy a long service life, we recommend using a control device.

Standards

CEI 62395-1 NF EN 60077-1 CEI 62395-2 NF EN 60077-2

Fluoropolymer insulation

1 mm² conductor

Silicon elastomer insulation

1.5 mm stainless steel sheet

Moulded silicon elastomer

10 mm expansed silicon insulation

Heating wire
Length
Width
Thickness
Power
Permissible surface temperature
Insulation
Protection CLASS
Dielectric strength
Insulation resistance
Weight

PLA/100	PLA/120	PLA/200		
Nickel-Copper or Nickel-Chrome				
500	450 mm			
60 mm 75 mm		110 mm		
20 mm				
100 W	120 W	200 W		
de - 60°C to + 200°C				
CLASS II				
IP 66				
2500 V min.				
	100 M Ω min.			
Approx. 1 kg				

Consult the pages of the catalogue devoted to the corresponding general operating principles, general instructions for use and accessories.

FLEXELEC S.A.S

10, rue des frères Lumière Z.A. du Bois Rond 69720 ST BONNET DE MURE - FRANCE Tél : + 33 (0)4.72.48.30.90

E-mail : flexelec@omerin.com

FLEXELEC Dept

FLEXELEC Dept OMERIN ASIA Pte Ltd 51 Goldhill Plaza #08-11 SINGAPORE 308900 Tel: + 65.6255.4778 Fax: + 65.6255.4779 E-mail: sales@omerin.com.sg

FLEXELEC (UK) Ltd PLEAELEU (UM) LTd Unit 11 Kings Park Industrial Estate Primrose Hill - KINGS LANGLEY Hertfordshire – WD4 8ST - UK Tel : + 44 (0) 1923.274477 Fax : + 44 (0) 1923.270264 E-mail : sales@omerin.co.uk

FLEXELEC Dept OMERIN GmbH OMERIN GmbH
Buchwiese 16
D-65510 IDSTEIN - GERMANY
Tel: + 49 (0) 6126.94.31-0
Fax: + 49 (0) 6126.83.999
E-mail: omeringmbh@omerin.com



Flexible heating cables and elements temperature maintenance systems





DRUM HEATERS

FLEXDRUM®

TEMPERATURE MAINTENANCE SYSTEMS

www.flexelec.com

TCF - TCF/TV Silicon elastomer insulated drum heaters



Characteristics

- · Silicon elastomer insulated heating mats.
- · Damp-proof and splash-proof.
- · Double insulation.
- · Power supply: 230 V as standard.
- · Fixed by means of hooks and a stainless steel spring.
- · If an accurate temperature is necessary, use either a thermometer or a thermostat immersed in the liquid.
- TCF : Silicon elastomer insulated drum heater without thermostat.
- : with adjustable thermostat graduated from 0 to 11 (approx + 20°C to + 150°C).
- · Ingress protection code: TCF IP55, TCF/TV IP54.



TCF/TV

The graphs show the increase in temperature of a 200 liter drum filled with a liquid of density 1 and specific heat 1 Kcal/kg.°C

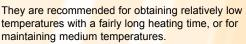
Heating element

Heating wire insulationt Second insulation Length of heating section Width Drum diameter (± 10 mm) Standard capacity (as a guide) Power Voltage Permissible surface temperature Length of power cable

Nickel-Copper or Nickel-Chrome heating wire Silicon elastomer Fiber glass mat impregnated with silicon elastomer 770 mm 935 mm 1280 mm 1660 mm 150 mm 350 mm 580 mm 296 mm 460 mm 30 L 60 I 120 I 200 I 300 W 500 W 750 W 1000 W 230 V up to + 200°C 2 m

Applications

TCF and TCF/TV drum heaters are specially designed to heat the contents of drums of 30, 60, 120 and 200 liter capacity from around the outside.



A typical example is heating fluids to reduce their viscosity ready for pumping or transfer operations: glucose, honey, fat, wax and oil.

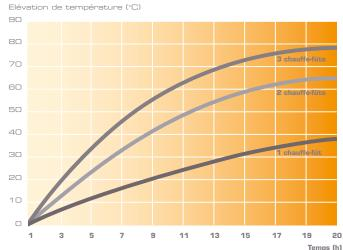
To reach the required temperature more quickly, drums can be heated or maintained at temperature with 1, 2 or 3 drum-heaters

To ensure that these heating elements enjoy a long service life, we recommend using a control device, especially for TCF drum-heaters.

Standards

CEI 62395-1 CEI 62395-2

Temperature increase with time



Use

Consult the pages of the catalogue devoted to the corresponding general operating principles, general instructions for use and accessories.

FLEXELEC S.A.S 10, rue des frères Lumière Z.A. du Bois Rond

69720 ST BONNET DE MURE - FRANCE Tél : + 33 (0)4.72.48.30.90

E-mail : flexelec@omerin.com

E-mail: sales@omerin.com.sg

E-mail: sales@omerin.co.uk

FLEXELEC (UK) Ltd Unit 11 Kings Park Industrial Estate Primrose Hill - KINGS LANGLEY Hertfordshire – WD4 8ST - UK Tel : + 44 (0) 1923.270264 Fast + 44 (0) 1923.270264

FLEXELEC Dept OMERIN GmbH D-65510 IDSTEIN - GERMANY Tel: + 49 (0) 6126.94.31-0 Fax: + 49 (0) 6126.83.999

E-mail: omeringmbh@omerin.com



Flexible heating cables and elements temperature maintenance systems





FLEXKIT®

ACCESSORIES


TERMINATION	CONNECTION KITS	83
MOUNTING	FITTING ACCESSORIES	84
FX/AT2 - FX/AT - FX/ST	THERMOSTATS	85
FX/TM3	ELECTRONIC THERMOSTATS	86
FX/CDM2	HYGROTHERMOSTATS	87
FX/CDM3	HYGROTHERMOSTATS	88
FX/DC1P	POWER MODULATORS	89



TEMPERATURE MAINTENANCE SYSTEMS

www.flexelec.com

Connection kits



FLEXELEC S.A.S 10, rue des frères Lumière Z.A. du Bois Rond 69720 ST BONNET DE MURE - FRANCE Tél : + 33 (0)4.72.48.30.90

E-mail : flexelec@omerin.com

FLEXELEC Dept
OMERIN ASIA Pte Ltd
51 Goldhill Plaza #08-11
SINGAPORE 308900
Tel: + 65.6255.4778
Fax: + 65.6255.4779
E-mail: sales@omerin.com.sg

FLEXELEC (UK) Ltd
Unit 11 Kings Park Industrial Estate
Primrose Hill - KINGS LANGLEY
Hertfordshire – WD4 85T - UK
Tel: + 44 (0) 1923.274477
Fax: + 44 (0) 1923.270264
E-mail: sales@omerin.co.uk

FLEXELEC Dept
OMERIN GmbH
Buchwiese 16
D-65510 IDSTEIN - GERMANY
Tel: + 49 (0) 6126.94.31-0
Fax: + 49 (0) 6126.83.999
E-mail: omeringmbh@omerin.com

TEMPERATURE MAINTENANCE SYSTEMS

www.flexelec.com

Fitting accessories



FX/JB

Junction box 85 x 85 x 45mm -IP 55 (IP 65 fitted with FX/G) -7 entries 20 mm for the connection or derivation of heating cables.



FX/JBG

Junction box 98 x 98 x 61mm – IP 55 (IP65 if equipped with the FLEXKIT FS/KIT/...) - 7 entries 5 mm. For the connection or derivation of heating cables: FSTTP, FSX, FSXT, FSXI, FSXTF.



FX/BOITIER/2

Junction box IP 65 (195 x 195 x 110 mm) for FX/CDM2, FX/CDM3 hygrothermostat, FX/DC1P power modulator, FX/TM3 thermostat.



FX/PBY

Pipe bracket with bending strip and screws for FLEXKIT FX/JB junction box or FLEXKIT FX/AT2 thermostat.



FX/PBA

Pipe bracket for FLEXKIT FX/AT, FX/BOITIER/2, FX/JB,FX/JBG, FX/JBE2, FX/ST.



SILT 25

Tube of silicon sealant 25 g



SILT 100

Tube of silicon sealant 100 g

FLEXELEC Dept OMERIN ASIA Pte Ltd

OMERIN ASIA Pte Ltd 51 Goldhill Plaza #08-11 SINGAPORE 308900 Tel: + 65.6255.4778 Fax: + 65.6255.4779 E-mail: sales@omerin.com.sg



Caps P

Silicon end-piece for FTP/FTTH



Silicon end-piece for FTSH



Aluminium adhesive tape. 50 mm wide, 50 m long



FX/G

Cable gland 20 mm



FX/GX

Cable gland for FTX1 cable



FX/ETIQ

Self-adhesive "ELECTRICAL HEAT TRACING" label



FX/JBE2

ATEX EEx "e" IIC – T6 junction box with 4 M20 outputs and 2 caps



FX/CRT

Hook to hold cable in place for drain



KYCY/FIXATION

Box of 25 m metal fixing strip



FIXATION/INOX

Box of 25 m stainless steel fixing

TEMPERATURE MAINTENANCE SYSTEMS

www.flexelec.com

FX/AT2 - FX/AT - FX/ST **Thermostats**







Applications

In order to maintain the right temperature, a control device will provide the following advantages:

- · the heating element is energised only when necessary.
- the heating element lifetime is increased.
- the heating element will not overheat.
- the energy consumed is kept to a minimum.

FX/AT2 ambient thermostat

To protect vessels and piping from freezing, this thermostat is preset at + 3°C.

FX/AT ambient thermostat

To protect vessels and piping from freezing, this thermostat can be set from - 5°C to + 40°C.

FX/ST bulb thermostat and capillary tube

The stainless steel bulb and capillary tube allow the temperature at the surface of the vessel or the piping to be read. Three temperature ranges from - 5°C to + 220°C (see below).

Standards

CEI 62395-2

	FX/ST t	hermostat		
	-	1	-	
10	1	7		
1	itt.	-		
		ì		
	9.9		/	

	ambient thermostat	ambient thermostat
Temperature range	preset to + 3°C	- 5°C to + 40°C
Current rating	5 A	16 A
Box protection level	IP 65	IP 65
Box dimensions	80 x 80 x 45 mm	125 x 125 x 75 mm
Accuracy	± 3°C	± 2.5°C
Differential	5°C	2.5°C
Connection	2 inputs with cable gland	
Voltage	age 220 V / 240 V	

1			
	FX/ST - 40	FX/ST - 120	FX/ST - 220
Temperature range	- 5°C to + 40°C	+ 20°C to + 120°C	+ 20°C to + 220°C
Accuracy	+ 4°C at + 40°C	+ 5°C at + 120°C	+ 10°C at + 220°C
Differential	2.5°C	5°C	7°C
Capillary tube length		1.2 m	
Bulb dimensions	155 mm x 0.6 mm	86 mm x 0.6 mm	211 mm x 0.3 mm
Max. bulb temperature	+ 77°C	+ 202°C	+ 262°C
Bulb and capillary tube material	Stainless steel		
Current rating	16 A		
Box material	Polycarbonate		
Protection level	IP 65		
Box dimensions	175 x 125 x 75 mm		
Max. box temperature	+ 50°C		
Voltage	220 V / 240 V		

Use

Consult the pages of the catalogue devoted to the corresponding general operating principles, general instructions for use and accessories.

FLEXELEC S.A.S

10, rue des frères Lumière Z.A. du Bois Rond 69720 ST BONNET DE MURE - FRANCE Tél : + 33 (0)4.72.48.30.90

E-mail : flexelec@omerin.com

FLEXELEC Dept

OMERIN ASIA Pte Ltd 51 Goldhill Plaza #08-11 SINGAPORE 308900 Tel : + 65.6255.4778 Fax : + 65.6255.4779 E-mail : sales@omerin.com.sg

FLEXELEC (UK) Ltd PLEAELEU (UM) LTd Unit 11 Kings Park Industrial Estate Primrose Hill - KINGS LANGLEY Hertfordshire – WD4 8ST - UK Tel : + 44 (0) 1923.274477 Fax : + 44 (0) 1923.270264 E-mail : sales@omerin.co.uk

FLEXELEC Dept OMERIN GmbH OMERIN GmbH Buchwiese 16 D-65510 IDSTEIN - GERMANY Tel: + 49 (0) 6126.94.31-0 Fax: + 49 (0) 6126.83.999 E-mail: omeringmbh@omerin.com

TEMPERATURE MAINTENANCE SYSTEMS



www.flexelec.com

FX/TM3

CE

Electronic thermostats with double digital display

Characteristics

- Current rating 8 A (resistive) by changeover contact.
- Power supply from 100 to 240 V 50/60 Hz.
- Accuracy +/- 1% of temperature range.
- Dimensions 70 x 87 x 61 mm, 4 DIN modules.
- Double temperature display (value and setup) at +/- 1°C.
- Adjustable differential from 1 to 30°C.
- Thermostat is fitted to a DIN rail (omega 3)
- The sensor can be extended and positioned 50m away from the thermostat (cable not included)
- Alarm up and down via free contact, current rating 8 A (resistive)
- Exposure temperature -5 to +55°C.
- · Screw terminals for conductors up to 2,5mm2.

Thermostat FX/TM3/140

- Temperature range: from 5°C to + 140°C.
- PTC sensor.
- Sensor length: 3 m (can be extended up to 50m with 2x1.5mm² cable).

Thermostat FX/TM3/200

- Temperature range: from 5°C to + 200°C.
- PT100 sensor.
- Sensor length: 3 m(can be extended up to 50m with 3x1.5mm²



Applications

The range of FX/TM3 electronic thermostats allow precise control of temperatures.

To maintain a desired temperature of the pipes, tank or other container and their contents, a control device provides the following advantages:

- the heating element is energised only when necessary.
- the heating element lifetime is increased.
- the heating element will not overheat.
- the energy consumed is kept to a minimum.

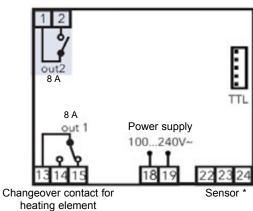
The FX/TM3 thermostat is fitted to a DIN rail (omega3) in an electrical cabinet or waterproof electrical junction box.

Standards

CEI 62395-2

Electrical connection diagram

Alarm



* PTC sensor



Use

Consult the pages of the catalogue devoted to the corresponding general operating principles, general instructions for use and accessories.

FLEXELEC Dept OMERIN ASIA Pte Ltd 51 Goldhill Plaza #08-11 SINGAPORE 308900 Tel: + 65.6255.4778 Fax: + 65.6255.4779

E-mail: sales@omerin.com.sq

FLEXELEC (UK) Ltd PLEABLEC (UK) LTG
Unit 11 Kings Park Industrial Estate
Primrose Hill - KINGS LANGLEY
Hertfordshire – WD4 8ST - UK
Tel : + 44 (0) 1923.274477
Fax : + 44 (0) 1923.270264
E-mail : sales@omerin.co.uk FLEXELEC Dept OMERIN GmbH

OMERIN GIIDH Buchwiese 16 D-65510 IDSTEIN - GERMANY Tel: + 49 (0) 6126.94.31-0 Fax: + 49 (0) 6126.83.999 E-mail: omeringmbh@omerin.com

flexelection of the second control of the se

TEMPERATURE MAINTENANCE SYSTEMS

www.flexelec.com

FX/CDM2 Hygrothermostat



Characteristics


Electronic regulator FX/CDM2:

- Power supply 230 V +/- 10%, 50/60 Hz.
- Current rating 16 A.
- · Fit on DIN rail.
- Dimensions: 86 x 52 x 59 mm (3 modules).
- · Ingress protection code IP20.
- Temperature range preset from 0 to +10°C.
- Heating time preset from 1 to 5 hours.
- Ambient temperature : -10 to +50°C.

For others characteristics, refer to instructions given with the product.











Option FX/BOITIER/2

• Box IP 65 (195 x 195 x 110 mm) for hygrothermostat

Applications

The FX/CDM2 hygrothermostat permanently checks for

the presence of snow or black ice in gutters or access ramps...

The heating cables are powered according to the outside temperature and the presence of humidity.

The energy required is calculated by an interval timer switch.

This regulator is particularly adapted for small installations and ensure an energy saving.

Usefull for gutter ice protection:

FX/CDM2 + FX/CDM2/TEMP + FX/CDM2/NEIGE

Usefull for access ramps ice protection:

FX/CDM2 + FX/CDM2/TEMP + FX/CDM2/PARK

Standards

CEI 62395-2

NF P 52-302-1 + annex A1

NF P 52-302-2 (DTU 65.7)

External temperature sensor FX/CDM2/TEMP:

- · Dimensions: box 86X45X35 mm, wall fixation.
- Power supply: By standard 2x1.5mm² conductor cable,(not supplied) from the electronic box to the sensor terminals (50 m maximum).

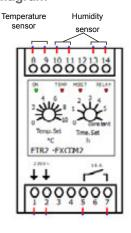
Humidity sensor FX/CDM2/NEIGE:

- · Use in case of ice protection of roof or gutter
- Dimensions of the box: 105 x 30 x 13 mm.
- · Ingress protection code IP68.
- Power supply by conductor cable (10m long, can be extended up to 50 m with 6x1.5mm² conductor).
- The sensor is automatically heated to transform snow into humidity.

Humidity sensor FX/CDM2/PARK:

- · Use in case of ice protection of access ramps.
- Dimensions Diam. 60 mm high 32mm.
- Ingress protection code IP68.
- Power supply by conductor cable (10m long, can be extended up to 50 m with 6x1.5mm² conductor).
- The sensor is automatically heated to transform snow into humidity.

Connection diagram



FLEXELEC S.A.S 10, rue des frères Lumière Z.A. du Bois Rond 69720 ST BONNET DE MURE - FRANCE Tél : + 33 (0)4.72.48.30.90 FLEXELEC (UK) Ltd Unit 11 Kings Park Industrial Estate Primrose Hill - KINGS LANGLEY Hertfordshire - WD4 8ST - UK Tel : + 44 (0) 1923.274477 Fax : + 44 (0) 1923.270264 E-mail : sales@omerin.co.uk FLEXELEC Dept
OMERIN GmbH
Buchwiese 16
D-65510 IDSTEIN - GERMANY
Tel: + 49 (0) 6126.94.31-0
Fax: + 49 (0) 6126.83.999
E-mail: omeringmbh@omerin.com

flexelection of the second control of the se

TEMPERATURE MAINTENANCE SYSTEMS

www.flexelec.com

FX/CDM3 Hygrothermostat



Characteristics

Electronic regulator with digital display FX/CDM3

- Power supply 230 V +/- 10%, 50/60 Hz.
- Current rating 16 A.
- · Fit on DIN rail.
- Dimensions: 106 x 90 x 58 mm (6 modules).
- · Ingress protection code IP20.
- · LCD display 2 lines of 16 characters.
- 3 adjustment buttons: MENU / VALUE / ENTER.
- Temperature range preset from 0 to +6°C.
- After run time preset from 10 min to 24 hours.
- · Temperature unit in °C or °F.
- · Operating time counter.
- Switching contact for alarm messages 230v 2A.
- Ambient temperature: -20 to +50°C.
- · Alarm messages on display.
- Program menu available in following languages: Deutsch, English, Français, Suomi, Svenska, Cesky, Dutch, Magyar, Italiano, Turkce and Polski.

For others characteristics, refer to instructions given with the product.



Option FX/BOITIER2

• Box IP 65 (195 x 195 x 110 mm) for hygrothermostat.

Applications

The **FX/CDM3** hygrothermostat is used to control permanently the presence of snow or black ice in gutters or access ramps, parking...

The heating cables are powered according to the outside temperature and the presence of humidity.

The energy required is calculated by an interval timer switch.

This regulator is particularly adapted for installations which need a precise management of energy.

Equiped with a switching contact for alarm messages, it allows a permanent control of your installations.

Use for freeze protection of gutter:

FX/CDM3 + FX/CDM3/TEMP + FX/CDM3/NEIGE

Use for freeze protection of access ramps:

FX/CDM3 + FX/CDM3/TEMP + FX/CDM3/PARK

Standards

CEI 62395-2 NF P 52-302-1 + annex A1

NF P 52-302-2 (DTU 65.7)

External temperature sensor FX/CDM3/TEMP:

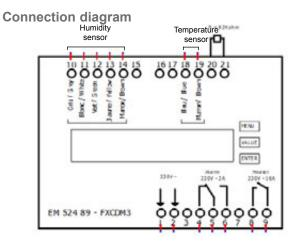
- · Dimensions: Dia. 9 mm, length 35 mm, wall fixation
- Power cable of 4m (can be extended up to 50 m with 2x1.5mm² cable).

Humidity sensor FX/CDM3/NEIGE:

- Use for freeze protection for roof and gutter.
- Dimensions: box 225 x 108 x 13 mm.
- Ingress protection code IP68.
- Length of conductor cable 4 m (can be extended up to 50 m with 5x1.5mm² cable).
- The sensor is automatically heated to transform snow into humidity.

Humidity sensor FX/CDM3/PARK:

- Use for freeze protection for of access ramps.
- Dimensions: Dia. 70 mm / high 40mm.
- Ingress protection code IP68.
- Power supply by 15m long cable (can be extended up to 50 m with 5x1.5mm² cable)
- The sensor is automatically heated to transform snow into humidity.



FLEXELEC S.A.S 10, rue des frères Lumière Z.A. du Bois Rond 69720 ST BONNET DE MURE - FRANCE Tél : + 33 (0)4.72.48.30.90 FLEXELEC Dept
OMERIN ASIA Pte Ltd
51 Goldhill Plaza #08-11
SINGAPORE 308900
Tel:+65.6255.4778
Fax:+65.6255.4779
E-mail:sales@omerin.com.sg

FLEXELEC (UK) Ltd Unit 11 Kings Park Industrial Estate Primrose Hill - KINGS LANGLEY Hertfordshire – WD4 8ST - UK Tel : + 44 (0) 1923.274477 Fax : + 44 (0) 1923.270264 E-mail : sales@omerin.co.uk FLEXELEC Dept OMERIN GmbH Buchwiese 16 D-65510 IDSTEIN - GERMANY Tel: + 49 (0) 6126.94.31-0 Fax: + 49 (0) 6126.83.999

E-mail: omeringmbh@omerin.com

TEMPERATURE MAINTENANCE SYSTEMS

www.flexelec.com

FX/DC1P **Power modulators**



Characteristics

• Principle: Analogue chrono-proportional.

FX/HOR

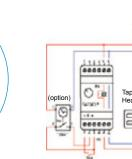
· Setting: Percentage 0 to 100 %. • Time base: 30 seconds fixed.

• Power supply: 230 V ± 10 %. • Output: 230 V, 20 A maximum. • Dimensions : 87 x 55 x 55 mm.

FX/DC1P

· Fit on DIN rail.

Schematic diagram



Tapes, Heating cables

Applications

The FX/DC1P power modulator is used to adjust the power of an installation to the real need.

It is particularly suited for heating cables used in hot water networks.

Operation

The power can be set from 0 to 100 %.

Power is modified by limiting the power supply time to the cable in a 30 second cycle.

Two controls are used to force the cycle to 100 % (impulse) or to 0 % (stop). For hot water, the sterilise function can be obtained with an external timer (option).

Option FX/BOITIER/2

The power modulator can be fitted in an IP 65 (195 x 195 x 110 mm).

External timer option FX/HOR

- · Weekly programm
- · Programming in 2 h segments
- · Output: 16 A rated contact
- · Vertical analogue face
- Power reserve 100 h
- · Dimensions:
- 1 x 17.5 mm module

Setting the modulator according to the power required

Use the FSH/TP 30 self-adjusting heating tape. The tables below give heat losses in W/m, and the modulator setting (the figure in brackets) for straight heat tracing along the piping. This setting is given as a guide only and must be adjusted according to the results obtained. For the sterilise function, please consult us.

	Vertic	al risers Aml	bient tempera	ture : 15°C	Insulation 0.0	42 W/m.°C		
Nominal diameter	1/2"							
Ext. diameter (mm)	21	27	34	42	48	60	76	89
Thermal lagging th. mm				Maintenance te	mperature 45°C			
9	14.07 (70)	17.05 (85)						
13	10.81 (55)	12.91 (65)	15.33 (80)	18.07 (90)				
19	8.43 (45)	9.91 (50)	11.61 (60)	13.52 (70)	14.93 (75)	17.75 (90)		
32	6.23 (30)	7.17 (35)	8.23 (40)	9.41 (50)	10.28 (50)	12.00 (60)	14.25 (70)	16.07 (80)
				Maintenance te	mperature 50°C			
9	16.41 (90)							
13	12.61 (70)	15.06 (80)						
19	9.84 (55)	11.56 (65)	13.54 (75)	15.77 (85)				
32	7.27 (40)	8.36 (45)	9.60 (50)	10.97 (60)	11.99 (65)	14.00 (75)	16.63 (90)	
	Maintenance temperature 55°C							
9								
13	14.41 (85)							
19	11.24 (65)	13.22 (80)	15.48 (90)					
32	8.30 (50)	9.56 (55)	10.97 (65)	12.54 (75)	13.70 (80)	15.99 (95)		
	Base	ment Aera A	mbient tempe	rature: 5°C	Insulation 0.0	36 W/mK		
Nominal diameter	1/2"							
Ext. diameter (mm)	21	27	34	42	48	60	76	89
Thermal lagging th. mm				Maintenance te	mperature 45°C			
25	8.17 (40)	9.50 (50)	11.00 (55)	12.69 (65)	13.94 (70)	16.42 (80)		
30	7.37 (35)	8.51 (45)	9.79 (50)	11.22 (55)	12.27 (60)	14.36 (70)	17.10 (85)	
40	6.34 (30)	7.23 (35)	8.23 (40)	9.33 (45)	10.15 (50)	11.75 (60)	13.84 (70)	15.52 (80)
50	5.68 (30)	6.43 (35)	7.26 (35)	8.17 (40)	8.84 (45)	10.15 (50)	11.85 (60)	13.22 (65)
				Maintenance te	mperature 50°C	1		
25	9.19 (50)	10.68 (60)	12.38 (70)	14.28 (80)	15.69 (85)			
30	8.29 (45)	9.57 (50)	11.01 (60)	12.62 (70)	13.81 (75)	16.15 (90)		
40	7.13 (40)	8.13 (45)	9.25 (50)	10.50 (60)	11.42 (60)	13.21 (70)	15.57 (85)	
50	6.39 (35)	7.23 (40)	8.16 (45)	9.19 (50)	9.94 (55)	11.42 (60)	13.33 (75)	14.87 (80)

FLEXELEC S.A.S 10, rue des frères Lumière Z.A. du Bois Rond 69720 ST BONNET DE MURE - FRANCE Tél : + 33 (0)4.72.48.30.90

E-mail : flexelec@omerin.com

FLEXELEC Dept OMERIN ASIA Pte Ltd 51 Goldhill Plaza #08-11 SINGAPORE 308900 Tel: + 65.6255.4778 Fax: + 65.6255.4779

E-mail: sales@omerin.com.sq

FLEXELEC (UK) Ltd PLEAELEU (UM) LTd Unit 11 Kings Park Industrial Estate Primrose Hill - KINGS LANGLEY Hertfordshire – WD4 8ST - UK Tel : + 44 (0) 1923.274477 Fax : + 44 (0) 1923.270264 E-mail : sales@omerin.co.uk FLEXELEC Dept OMERIN GmbH D-65510 IDSTEIN - GERMANY Tel: + 49 (0) 6126.94.31-0 Fax: + 49 (0) 6126.83.999 E-mail: omeringmbh@omerin.com

TECHNICAL GUIDE

GENERAL INSTALLATION

AND INSTRUCTIONS FOR USE OF ALL FLEXELEC PRODUCTS



BASIC RULES

Persons involved in the installation and testing of electrical trace heating systems shall be suitably trained in all special techniques required. Installations are intended to be carried out under the supervision of a qualified person.

Your temperature maintenance system will give trouble-free operation provided it is fitted in accordance with good engineering practice. You should fit and connect up the cables and flexible heating elements as indicated below. Read the instructions carefully: it will be more costly to have to carry our repair work afterwards than to "waste" time reading these instructions to the end and installing your system in keeping with the recommendations given.

It is prohibited to use the system in any way that does not respect the precautions for use.

Before beginning to fit the heating element, make sure that thermal insulation is fitted immediately afterwards: our products could be damaged by tools or solder, etc. falling on them if too much time elapses between these two operations.

Warning :

In no event should the heating element be held in the air or enclosed within insuating material while it is operating.

Do not energise the heating element before fitting it.

Do not immerse the heating element.

Do not fit the heating element if it is damaged.

Do not touch the heating element when it is energised.

Assembly and commissioning are subject to standards (BS 6351 Part3), safety instructions and accident prevention rules in force in each country. It is prohibited to modify the devices in any way.

Clean and wipe the outside of the part to be heated.

Also check that no sharp parts such as welds, welding flash, metal parts, etc. could damage the heating element.

The whole of the heating element must be in contact with the part to be heated.

In no circumstances should the heating element cross over or overlap itself. Cover the whole of the heating element and the part to be heated with thermal insulation of recommended thickness.

Stick the warning label on the thermal insulation .

The heating element should be energised only when fitting operations are finished.

Connect up to a suitable, properly protected electric power supply.

The electrical protection systems (fuses, circuit-breakers, etc.) must be provided on the site as per the applicable standards in force.

* SPECIAL INSTRUCTIONS

Ensure that the flexible heating element chosen is fully appropriate for the requirements of the installation. For this purpose, consult the FLEXELEC technical documents.

Check whether the project requires straight or spiral heat tracing and ifextra lengths need to be provided for valves, flanges, pumps, etc.

Heat loss calculations for flanges, valves, piping supports or otherelements may turn out to be complex because of difficulty in measuringthe exact heat transfer surfaces. Many accessories such as flanges andvalves are manufactured according to standards, while others, such asfilters or pumps differ from one manufacturer or application to another.

To determine heat losses, follow the recommendations below:

Туре	Diameter	Equivalent cable length
Flanges	≤ DN 200 > DN 200	0.3 m 1.0 m
Valves	≤ DN 200 > DN 200	1.0 m 3.0 m

Notes: The extra length of cable calculated in these 4 cases may not be used in full for practical reasons. All constant poPower cables or self-regulating heating tapes have maximum circuit lengths depending on their power rating and voltage. Consult the FLEXELEC technical documentation.

When fitting heating elements, do not:

- allow them to come into contact with sharp edges,
- apply excessive pulling force to them,
- allow them to be crushed in any way.

The cables must be terminated as soon as possible afterfitting to prevent damp entering by non-sealed ends.

- Inspect the heating elements and accessories as soon as you receive them to check that they have not been damaged during transit. It is recommended to carry out measurement of insulation resistance at this stage.
- For constant poPower cables, check that sufficient length has been provided to allow for the incorporated cold tails.
- Allow an extra 0.5 m of self-regulating heating cable to connect to another cable or for a branch joint.
 - · Always begin heat tracing at the power supply end.

In the case of an installation in an explosive atmosphere, please read carefully paragraph "INSTALLATION IN ATEX OR EXPLOSIVE ATMOSPHERE AREA".

* FITTING THERMOSTATS AND JUNCTION BOXES

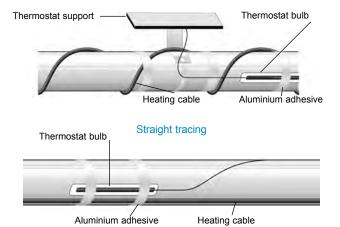
To protect against freezing, air thermostats are generally used. These must be fitted in the area most exposed to freezing and can be fixed to the piping or any other support. If they are fitted to piping the heating cable can be connected directly into the thermostat. Self-regulating heating cables can be connected directly to a junction box (a thermostat is not strictly necessary, but strongly recommended). Supports exist for fixing the junction box or thermostat onto the piping.

Bulb and capillary or temperature probe thermostats are normally used for production lines to control the surface temperature and must be fitted immediately adjacent to the power point. Supports exist for fixing the thermostat onto the piping.

First fix the thermostats and junction boxes in the planned locations. For bulb

thermostats, the bulb must always be fixed as shown below:

Spiral tracing



INSTRUCTIONS

FITTING HEATING CABLES

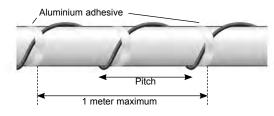
(the term "cables" also refers to other flexible heating elements). The first rule is never to cross heating cables or lay one on top of another. It is not essential to completely cover the heating element with aluminium adhesive, but this is recommended for the following reasons:

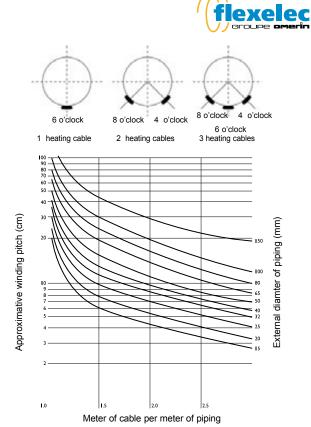
- The heating cable will not be trapped in the thermal insulation.
- Thermal efficiency will be improved through better contact between the heating cable and the piping.
- This eliminates the risk of hot spots on the heating cable.
- This type of fitting is strongly recommended on flanges, valves, taps, etc.

Straight tracing



Spiral tracing

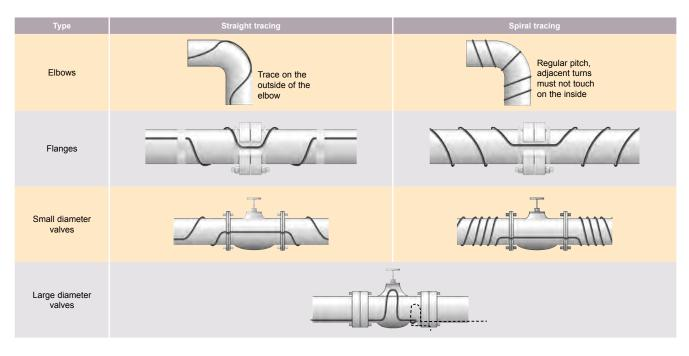




*TRACING PIPING EQUIPMENT: ELBOWS, FLANGES, VALVES AND PIPING SUPPORTS

Notes: - Inverting the screw pitch either side of the equipment makes it easier to remove.

- Ensure that the heating cable is properly in contact with the equipment.
- Smooth over any sharp edges as necessary (with an aluminium tape, for example).



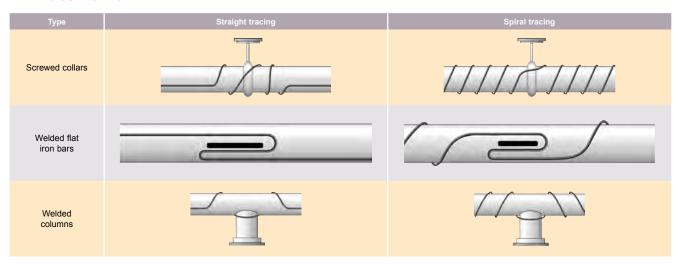
TECHNICAL GUIDE

GENERAL INSTALLATION

AND INSTRUCTIONS FOR USE OF ALL FLEXELEC PRODUCTS



PIPING SUPPORTS



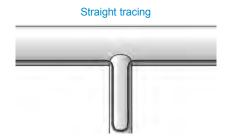
*TRACING A BRANCH JOINT

Branch joints or nozzles are often of a smaller diameter than the main pipe. Return tracing must therefore be avoided on long nozzles as these would increase the installed power to the point of multiplying it by two (straight tracing) and causing local overheating.

Short nozzles: 1.5 m maximum.

Long nozzles: greater than 1.5 m.

For long nozzles, break the circuit and fit a junction box to allow the heating circuit to branch off.





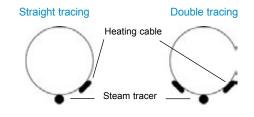
FITTING A HEATING CABLE TO PIPING WITH A STEAM TRACER


Check that the cable sheath will withstand the temperature of the steam. Never use spiral tracing, which would cause the cable to come into contact with the steam tracer.

Use single or double straight tracing.

*TRACING TWO PIPES SIDE BY SIDE

Never spiral the heating cable over the piping. Use double straight tracing.





INSTRUCTIONS



* INSPECTION

Before fitting the thermal insulation, perform the following inspections:

- · Throughout the cable installation process.
- · As soon as possible once the installation is finished and before connecting up to the electric power supply.
- If applicable, check that the metal sheath, braid, screen or equivalent electrically conductive covering of the trace heater is connected to an earth terminal.

Installation inspection

The following inspections must be made:

- The heating cables and temperature probes (if any) are in close contact with the piping; there is no air gap between these devices and the piping.
- · No cable loops are hanging in mid air.
- No heating cable is trapped under piping supports, thermostat supports or junction boxes, etc.
- No heating cable is crossed over or laid on top of another, or twisted about itself.
- All the heating cables are fixed to the piping with appropriate fixing materials.

Circuit continuity and insulation resistance inspection

The following procedure is designed to check that the various heating cables are operating properly.

- Constant poPower cables
- Check the resistance and continuity of the circuits using a multimeter.
- Check the insulation resistance les between the conductors and the earth using a 2500 V DC (500V DC min) megohmmeter.

Whatever the length of the cable, the minimum insulation resistance must be 10 megohms.

The results of the above tests must be recorded and stored.

· Self-regulating heating cables

Check the insulation resistance using a 2500 V DC (500V DC min) megohmmeter. Whatever the length of the cable, the minimum insulation resistance must be 10 megohms. (in case of Atex area the minimum value should be 20 megohms)

- 1 Between conductors and piping if the cable is not braided.
- 2 Between conductors and braid if any.
- 3 For cables with braid and sheath, perform 2 tests:
 - Test 1: between conductor and braid,
 - Test 2: between braid and metal piping
- 4 As before, record and store the test results.

MAINTENANCE

Visual inspection

Visually inspect the piping with tracers to check that neither the insulation nor the cable have been damaged.

Tracer inspection

The following inspection procedures must be carried out at least once a year (before winter) for installations protecting against freezing or twice a year for production installations.

Thermal insulation

- The heating cables must always be protected by thermal insulation...
- During inspection operations, be very careful not to damage the heating cables.
- The thermal insulation must always have the same temperature limit as the heating cables.
- The heating cables must never be trapped within the thermal insulation.
- The thermal insulation must be appropriate for the environmental conditions prevailing.
- Apply labels warning that electrical heat tracing is in use on the outside
 of the thermal insulation at intervals which make it possible for them to
 be seen clearly, wherever the person working on the piping may be. Do
 not forget to place them on both sides of the thermal insulation.

Repair / Modification / Trouble shooting / Others issues

In case you do not find the appropriate information, please contact the technical service on www.flexelec.com .

Before any inspection work, switch off the electric power supply

- Remove the lid from junction boxes and thermostats.• Disconnect the heating cable from the electric power supply.
- Check, as described above, the insulation resistance rating and, for constant power cables, the resistance rating. Make a note of these figures and store them.
- Compare these figures with those from the previous inspection. If they
 are the same, reconnect the heating cable and replace the junction bolids.
- With the thermostat still electrically insulated, carry out the inspection as above. Check that the power cables are properly connected to the right terminal block. Using a multimeter, check that the thermostat cuts off power to the heating cables by lowering and raising the temperature setpoint to minimum and then to maximum.
- If the thermostat operates, do not forget to put the setpoint back to the initial temperature.
- Replace the thermostat lic
- Visually inspect the installation in order to detect any damage to piping or insulation.

INSTALLATION IN ATEX OR EXPLOSIVE ATMOSPHERE AREA

In case of installation of ATEX products, the following conditions are imperative:.

- The personnel involved in the installation and controls must have the appropriate qualification.
- Use the products and accessories in line with the installation requirement.
- The equipment must be certified and suitable for the installation area.
- Documents must be kept for the entire life of the product.

PIPING QUESTIONNAIRES

THESE QUESTIONNAIRES ARE INTENDED TO HELP YOU TO CHOOSE THE RIGHT PRODUCT





A

Temperature maintenance

Temperature maintenance is the operation which aims to keep the temperature of a device constant. This implies that the products and their containments must already be at this same temperature.

If this is not the case, then the application comprises a heating dimension, and part B of the questionnaire must also be completed.

Temperature to be maintained				°C
Min. ambient temperature				°C
Nominal Diameter	mm	OR	outside diameter of the piping	mm
Length of piping				m
Piping material The material that the piping is made of is is since it will influence the choice of power r				
Max. surface temperature of the The max. temperature of the piping is som for example if there are high temperature s	etimes a decisive criterion,			°C
Type of substance being conve This is important, as it must be ensured the the insulation of the heating cable will not	at, in the event of leakage			
Thickness of the insulation				mm
Type of insulation				
Thermal conductivity of the insu	ulation			W/m.K
Max. temperature acceptable for	or the insulation	°C		
Available voltage				V
Safe area		OR	ATEX hazardous area (indicate the temperature class)	
Network geometry: nozzles, "T"	', any diagram			
Others flanges, pumps, valves, max. or min. temp	perature acceptable by the flui	id, etc		

PHOTOCOPY - FILL IN - FAX with your name, address, phone n°, email

		пп	
	ea	ш	n I n
		ш	alla:

Heating may be static or invo	ve a flow.		
Fluid density			kg/dm³
Specific heat of the fluid			kJ/kg.K
Initial temperature			°C
Temperature to be reached			°C
Min. ambient temperature			°C
Time allowed for heating			h
Fluid flow rate			kg/h
Inside diameter	mm OR	Piping thickness	mm
Specific heat of the piping ma	terial		kJ/kg.K

VESSEL - HOPPER QUESTIONNAIRES

THESE QUESTIONNAIRES ARE INTENDED TO HELP YOU TO CHOOSE THE RIGHT PRODUCT





Temperature maintenance

Temperature maintenance is the operation which aims to keep the temperature of a device constant. This implies that the products and their containments must already be at this same temperature.

If this is not the case, then the application comprises a heating dimension, and part B of the questionnaire must also be completed.

Temperature to be maintained	°C
Min. ambient temperature	°C
Outside diameter of the vessel or dimension of the edges if rectangular	mm
Height or length of the vessel	mm
Cylindrical height available for tracing	mm
Bottom: flat, rounded, etc.	
Feet: number, insulation, etc.	
Vessel material The material that the vessel is made of is important information since it will influence the choice of power rating of the cable or braid	
Max. surface temperature of the vessel The max. temperature of the vessel can be a decisive criterion, for example if there are steam cleaning cycles.	°C
Type of substance contained This is important, as it must be ensured that, in the event of leakage, the insulation of the heating cable will not be chemically attacked.	
Thickness of the insulating lagging	mm
Type of insulating lagging	
Thermal conductivity of the insulation	W/m.K
Max. temperature acceptable for the insulation	°C
Available voltage	V
Safe area OR ATEX hazardous area (indicate the temperature class)	
Obstacle on the surface of the vessel: nozzles, feet, any diagrams	
Other flanges, pumps, valves, max. or min. temperature acceptable by the fluid, etc	

Heating

Fluid density	kg/dm³
Specific heat of the fluid	kJ/kg.K
Initial temperature	°C
Temperature to be reached	°C
Min. ambient temperature	°C
Time allowed for heating	h
Fluid flow rate	kg/h
Max. vessel capacity	kg or m ³
Max. fill rate	%
Vessel thickness	mm
Specific heat of the vessel material	kJ/kg.K

PRODUCTS QUESTIONNAIRES

IN ORDER TO DETERMINE A SPECIAL PRODUCT MADE TO THE MEASUREMENTS YOU REQUIRE, ANSWERS TO THE FOLLOWING QUESTIONS ARE NECESSARY. THESE WILL BE USED TO DEFINE THE BEST PRODUCT FOR YOUR NEEDS.





Cords

Linear ohmic value	ohm/m
Type of insulation PVC/Silicon elastomer/Fluoropolymer	
Outside diameter	mm
OR	
Final circuit length	m
Power	W
Voltage	V
Type of insulation PVC/Silicon elastomer/Fluoropolymer	

address, phone n°,

PHOTOCOPY - FILL IN - FAX with your name,

Length	mm
Width	mm
Other geometry details diagram and dimensions	
Power	W
Voltage	V
Power cable length	mm
Location of power cable diagram and dimensions	

OPTIONS	
Adhesive surface for permanent fitting (YES / NO)	
Type of removable fitting Hook + spring / Velcro / Eyelets + silicon tape	
Location for thermostat sensor (YES: state diameter / NO)	
Temperature limiter (60°C / 80°C / 150°C / NO)	
PT 100, J Thermocouple (YES / NO)	
Location of options diagram and dimensions	

Cables - Tapes

Total length	mm
Heating length	mm
Power	W
Voltage	V
Nature of insulation	
Braid	
Braid material tinned copper, stainless steel, glass silk	
Outside diameter	mm
Number of power cables	1 or 2
Length of power cables	mm
Type of insulation for the connection between heating and cold part(s) (sleeving, moulding, etc.)	
Other	

D

There are so many different types of pipe that these questions are only a basis to help us define the product.

Please contact us to provide us with more complete information.

Nominal inside diameter	
standard : maximum = 25 mm	
Total hose length	

Operating temperature	°C
Max. operating	
temperature	°C
Voltage	V
Power	W

Power	W
Sensor type	
(P = PT 100, N = NiCr-Ni or F = Fe-CuNi)	
May pressure	har

Other

FLEXELEC S.A.S

FLEACLEU S.A.S.
10, rue des frères Lumière
Z.A. du Bois Rond
69720 ST BONNET DE MURE - FRANCE
Tel : + 33 (0)4.72.48.30.90
Fax : + 33 (0)4.78.40.82.81
E-mail : flexelec@omerin.com

PLEXELEC Dept
OMERIN ASIA Pte Ltd
51 Goldhill Plaza #08-12/01
SINGAPORE 308900
Tel: + 65.6255.4778
Fax: + 65.6255.4779
E-mail: sales@omerin.com.sg

FLEXELEC (UK) Ltd
Unit 11 Kings Park Industrial Estate
Primrose Hill - KINGS LANGLEY
Hertfordshir - WD4 8ST - UK
Tel: + 44 (0) 1923.274477
Fax: + 44 (0) 1923.270264
E-mail: sales@omerin.co.uk

Type de connections

FLEXELEC Dept

OMERIN GmbH OMERIN GmbH
Bushwiese 16
D-65510 IDSTEIN - GERMANY
Tel: + 49 (0) 6126.94.31-0
Fax: + 49 (0) 6126.83.999
E-mail: omeringmbh@omerin.com

mm m

TECHNICAL GUIDE

OPERATING PRINCIPLES

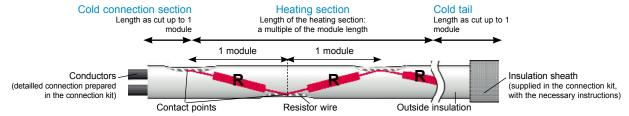


CONSTANT POWER CABLES

A constant power cable is a succession of identical resistors R connected in parallel, which makes it possible to have the same power dissipation on each of these sections.

These resistors are made up of a heating wire coiled around insulated conductor cables, with which it comes into contact at each contact point. These sections, between 2 consecutive contact points, are known as modules.

This is why the cable can only heat between 2 contact points, as shown in the following diagram:

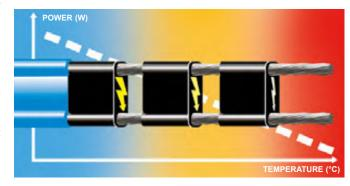


* SELF-REGULATING CABLES

Between the conductors, the dark material which makes up the heating element is a polymer enriched with carbon as a conductor. The resistivity of this material varies with temperature because of the dilation of the internal structures which reduce the space available for the current to pass.

Consequently, when the temperature rises, the power dissipated by the cable decreases. This is the phenomenon referred to as self-regulation. This prevents overheating which could damage the cable and allows the part of the cable placed in a colder environment to produce more energy in that zone.

When in operation, the cable will therefore always reach a balance between the power it dissipates and the losses due to the outside environment. However, it is impossible to accurately determine at what temperature the surface of the cable will stabilise, because of the complexity and variability of its environment . Similarly, in order to keep control over the installation and to make significant energy savings, it is always recommended to adjust these cables by means of a thermostat.



NB: unlike the other heating elements, it is impossible to check that a self-regulating cable is operating correctly by measuring resistance with an ohmmeter. This can be done instead by measuring the voltage/current.

* SERIES RESISTORS

A series resistor is an element with an electric current running between its two ends. It dissipates an amount of power governed by Ohm's law (cf. formula). As a result, any change in length, voltage or current is extremely tricky and means that we have to perform a new, in-depth study.

For series resistors sold by their Ohm/m rating (semi-finished products ordered by the metre or kilometre), a prior study is absolutely essential to at least be sure that the final cut length will produce a maximum power level that is in keeping with the recommendations of our technical documentation.

For finished products sold by their wattage (ordered individually), the power supply voltage must be strictly respected and the length never modified

TECHHNICAL FORMULAE

OHM'S LAW:

The formulae linking the electrical variables of a purely resistive element are as follows:

$$\begin{array}{ll} U=RxI=P/I=\sqrt[4]{PxR}) & Where: \\ I=U/R=\sqrt[4]{(P/R)}=P/U & U: voltage in Volt (V) \\ R=U/I=P/I^2=U^2/P & I: current in Amps (A) \\ R=ux_1=I^2xR=U^2/R & R: resistance in Ohm (\Omega) \\ R: power in Watt (W) & R: resistance in Ohm (R) \\ R: resistance in Ohm (R) \\ R: resistance in Ohm (R) & R: resistance in Ohm (R) \\ R: re$$

WINDING PITCH:

The winding pitch is the distance between two successive turns of a cable wound round a cylindrical support. This winding should be used when the linear power obtained by straight tracing is insufficient or when very uniform heating is required.

$$P = \frac{p \times D \times L}{\sqrt{T^2 - L^2}} \qquad T = \sqrt{\frac{(p \times D \times L)^2}{P^2} + L^2} + L^2 \qquad \begin{array}{l} \text{All measurement in mm} : \\ P : \text{winding pitch in mm} \\ D : \text{outside diameter of the support} \\ L : \text{Total length of the piping} \end{array}$$

USUAL METAL PIPE DIAMETERS

Nominal diameter DN (inches)	1/4	3/8	1/2	3/4	1	11/4	11/2	2	21/2	3	31/2	4	5	6	8	10	12
Outside diameter D (mm)	13.71	17.14	21.34	26.67	33.4	42.16	48.26	60.32	73.02	88.9	101.6	114.3	141.3	168.27	219.07	273.05	323.85

LOSSES PER m OF PIPING: HEAT LOSSES TO BE COMPENSATED FOR IN ORDER TO MAINTAIN A TEMPERATURE

о - р х (Тг	
$\frac{1}{1}$ x Ln	D + 2 x e
2 x 1	

/here :		
Ambient temperature	Та	°C
Maintenance temperature	Tm	°C
Outside dia. of piping	D	mm
Thickness of heat lagging	е	mm
Heat lagging lambda	1	W/m.K
Theoretical losses	Q	W/m

IMPORTANT: this is a theoretical calculation and must be weighted using a safety coefficient which depends on how the installation will be used. Please consult us to evaluate this coefficient.

Total length of the cable



LOSSES in W/m FOR INSULATED PIPING

Thermal	al T								Dir	nensio	n o <u>f the</u>	pi <u>pino</u>									
insulation	dT in	ND (mm)	8	15	20	25	32	40	50	65	80	100	150	200	250	300	350	400	450	500	600
thickness (mm)	°C	Out.D (mm	14	21	27	34	42	48	60	76	89	114	168	219	273	324	356	406	457	508	610
(******)	20		6.2	7.2	8.5	10	12	14	16	19	23	28.8	41.1	52.6	64.7	76.1	83.3	94.6	106	117	140
10	30		9.4	11	13	15	19	21	25	29	35	43.8	62.5	80	98.5	116	127	144	161	178	213
	40		13	15	18	21	25	28	34	40	47.3	59.2	84.5	108	133	157	171	195	218	241	287
	20		4	4.6	5.3	6.2	7.3	8	9.5	11	13	16	22.5	28.5	34.9	40.9	44.7	50.7	56.7	62.6	74.6
20	30		6.2	7	8.1	9.4	11	12	15	17	19.8	24.4	34.2	43.4	53.2	62.3	68	77.1	86.2	95.3	113
20	40		8.3	9.5	11	13	15	17	20	23	26.7	33	46.3	58.7	71.9	84.2	92	104	117	129	153
	60		13	15	17	20	23	26	30	35	41.2	50.9	71.4	90.5	111	130	142	161	180	199	237
	20		3.6	4.1	4.6	5.3	6.2	6.9	8.1	9.3	10.9	13.4	18.6	23.5	28.7	33.5	36.5	41.4	46.2	51.1	60.7
	30		5.4	6.2	7.1	8.1	9.5	10	12	14	16.6	20.3	28.3	35.7	43.6	51	55.6	63	70.3	77.7	92.4
25	40		7.4	8.4	9.5	11	13	14	17	19	22.4	27.5	38.2	48.3	59	69	75.2	85.2	95.1	105	125
	60		11	13	15	17	20	22	26	30	34.5	42.4	59	74.5	90.9	106	116	131	147	162	193
	80		16	18	20	23	27	30	35	41	47.4	58.2	81	102	125	146	159	180	201	222	265
	100		20 3.3	23 3.7	26 4.2	32 4.8	30 5.5	39 6.1	45 7.1	53 8.1	61.2 9.5	75.2 11.6	105 15.9	132	161 24.4	189 28.5	206 31	233 35.1	260 39.2	287 43.2	342
	20 30		5	5.6	6.3	7.3	8.4	9.2	11	12	14.4	17.6	24.3	30.5	37.1	43.3	47.2	53.4	59.6	65.8	51.3 78.1
	40		6.7	7.6	8.6	9.8	11	13	15	17	19.5	23.8	32.8	41.3	50.2	58.6	63.8	72.2	80.6	88.9	106
	60		10	12	13	15	18	19	23	26	30	36.6	50.6	63.6	77.4	90.4	98.4	111	124	137	163
	80		14	16	18	21	24	26	31	36	41.2	50.3	69.4	87.3	106	124	135	153	171	188	224
30	100		18	21	23	27	31	34	40	46	53.2	65	89.7	113	137	160	175	197	220	243	289
	120		23	26	29	33	39	42	49	57	65.9	80.4	111	140	170	198	216	244	273	301	358
	140		27	31	35	40	46	51	59	68	79.3	96.8	134	168	204	239	260	294	328	362	430
	160		32	36	41	47	55	60	70	80	93.3	114	157	198	241	281	306	346	386	426	506
	180		37	42	48	55	63	69	81	93	108	132	182	229	279	325	354	401	447	494	586
	20		2.8	3.2	3.6	4	4.6	5	5.8	6.6	7.6	9.2	12.6	15.7	19	22.1	24	27.1	30.2	33.3	39.4
	30		4.3	4.8	5.4	6.1	7	7.7	8.9	10	11.6	14.1	19.1	23.9	28.9	33.6	36.6	41.3	45.9	50.6	60
	40		5.8	6.5	7.3	8.3	9.5	10	12	14	15.7	19	25.9	32.3	39.1	45.5	49.4	55.8	62.1	68.5	81.1
	60		9	10	11	13	15	16	19	21	24.3	29.3	39.9	49.8	60.3	70.1	76.2	86	95.8	106	125
40	80		12	14	16	18	20	22	25	29	33.3	40.2	54.8	68.4	82.7	96.2	105	118	132	145	172
	100		16	18	20	23	26	28	33	37	43	52	70.8	88.3	107	124	135	152	170	187	222
	120		20	22	25	28	32	35	41	46	53.3	64.4	87.6	109	132	154	167	189	210	232	275
	140 160		24 28	27 31	30 35	34 40	39 46	42 50	49 57	56 66	64.1 75.4	77.4 91.1	105 124	132 155	159 187	185 218	201	227 267	253 298	279 328	330 339
	180		32	36	41	46	53	58	67	76	87.3	106	144	179	217	252	274	310	345	380	450
	20		2.6	2.8	3.2	3.6	4.1	4.4	5	5.7	6.5	7.8	10.5	13.1	15.7	18.2	19.8	22.3	24.7	27.2	32.2
	30		3.9	4.3	4.8	5.4	6.2	6.7	7.7	8.7	9.9	11.9	16	19.9	23.9	27.7	30.1	33.9	37.6	41.4	48.9
	40		5.3	5.9	6.5	7.3	8.4	9.1	10	12	13.4	16.1	21.7	26.9	32.3	37.5	40.7	45.8	50.9	56	66.2
	60		8.1	9	10	11	13	14	16	18	20.7	24.8	33.4	41.4	49.9	57.8	62.7	70.6	78.5	86.3	102
	80		11	12	14	16	18	19	22	25	28.5	34.1	45.9	56.8	68.4	79.3	86.1	96.9	108	119	140
50	100		14	16	18	20	23	25	28	32	36.7	44	59.2	73.4	88.3	102	111	125	139	153	181
	120		18	20	22	25	28	31	35	40	45.5	54.5	73.3	90.9	109	127	138	155	172	190	224
	140		22	24	27	30	34	37	42	48	54.7	65.6	88.2	109	132	153	166	186	207	228	269
	160		25	28	31	35	40	43	50	56	64.4	77.2	104	129	155	180	195	220	244	268	317
	180		29	33	36	41	46	50	58	65	74.6	89.4	120	149	179	208	226	254	282	311	367
	20		2.1	2.3	2.6	2.8	3.2	3.4	3.8	4.3	4.8	5.7	7.4	9	10.7	12.3	13.3	14.9	16.4	18	21.1
	30		3.2	3.5	3.9	4.3	4.8	5.2	5.8	6.5	7.3	8.6	11.3	13.7	16.3	18.7	20.2	22.6	25	27.4	32.1
	40		4.4	4.8	5.2	5.8	6.5	7	7.9	8.8	9.9	11.6	15.2	18.5	22	25.3	27.3	30.6	33.8	37	43.5
	60		6.7	7.4	8.1	9	10	11	12	14	15.3	17.9	23.5	28.6	34	39	42.1	47.1	52.1	57.1	67
80	80		9.2	10	11	12	14	15	17	19	20.9	24.6	32.2	39.2	46.6	53.5	57.8	64.7	71.5	78.3	92
	100		12	13	14	16	18	19	22	24	27	31.8	41.6	50.6	60.2	69.1	74.6	83.5	92.3	101	119
	120		15	16	18	20	22	24	27	30	33.5	39.3	51.5	62.7	74.5	85.5	92.4	103	114	125	147
	140		18 21	19	21	24	27	28	32	36	40.3	47.3	61.9	75.4	89.6	103	111	124	138	151	177
	160 180		24	23 27	25	28	31 36	33	38	42	47.4	55.7 64.5	72.9	88.8	106	121	131	146	162	177	208
	180		24	21	29	32	30	39	44	49	54.9	04.5	04.4	103	122	140	152	170	188	205	241

*CONVERTING BETWEEN THE METRIC SYSTEM AND THE IMPERIAL SYSTEM

88 101 1				
Multiply		by		to obtain
Unit	x	Coefficient	=	Unit
millimetres	х	0.03937	=	inches
millimetres	х	39.37	=	mils
metres	х	39.37	=	inches
metres	х	3.28	=	feet
inches	x	25.4	=	millimetres
feet	х	0.3048	=	metres
mils	х	0.0254	=	millimetres
kilograms	x	2.205	=	pounds
pounds	х	0.4536	=	kilograms

Multiply		by		to obtain
Unit	x	Coefficient	=	Unit
Ω / km	х	0.3048	=	Ω / 1000 feet
Ω / 1000 feet	Х	3.281	=	Ω / km
pounds / 1000 feet	х	1.488	=	kilograms/km
square inches	х	645.2	=	square millimetres
square millimetres	х	1.273	=	circular mms
square millimetres	х	1973.5	=	circular mils
square mils	х	1.273	=	circular mils
circular mms	х	1550	=	circular mils
circular mils	Х	0.7854	=	square millimetres



BEHAVIOUR WITH COMMMON CHEMICALS

A Excellent B Good		Fluoropolymer		ner
C Average		Š		tou
D Not good		00	PVC	las
Unknown 1 At 20°C		Ē	ĺΔ	icon elastome
2 Up to 50°C		표		<u>8</u>
3 For O-ring		Ħ		S
Acetaldehyde		Α	D	A
Acetamide		Α	D	В
Acetic acid	20%	A	D	C B
	80%	A	D	В
	glacial	Α	D	В
Acetic anhydride		A	D	В
Acetone Acetylene		A	A1	В
Aluminium fluoride		Α	A2	В
Aluminium hydroxide		A	A2	-
Aluminium sulphate Alums		A	A2	A A1
Ammonia	10%	Α	B1	-
Ammonia ahydrous		Α	A2	С
Ammonia liquid Ammonium carbonate		A	A1 A2	- C
Ammonium chloride		A	A2	C
Ammonium hydroxide		Α	Α	Α
Ammonium nitrate	Dibasic	A	A2	C
Ammonium phosphate	Monobasic	A2	A2	A
	Tribasic	A	A	A
Ammonium sulphate		Α	A2	Α
Ammonium thoisulphate Amyl alcohol		A	A2	- D
Amyl chloride		A	D	D
Aniline		Α	C1	В
Aqua regal				
(80 % HCI + 20 % HNO3)		Α	C1	D
Arsenic acid Arsenic salts		A	A1 A	Α
Asphalt		A1	A2	- D
ASTM n°1oil		-	-	В
ASTM n°2 oil		-	-	В
ASTM n°3 oil Barium carbonate		A	- A2	С
Barium chloride		A	A1	A
Barium hydroxide		Α	A2	Α
Barium sulphate		Α	B1	Α
Barium sulfide Beer		A	A2 A2	A
Beet sugar liquids		A1	A2	A
Benzaldehyde		A1	D	D
Benzel oblorido		Α	C1	D D
Benzyl chloride Borax (Sodium borate)		A	A1	В
Boric acid		Α	A2	Α
Bromine		Α	C1	D
Butyl alcohol		A A2	C1	D B
Butyl ether		A1	A2	D
Butyric acid		A2	B1	D
Calcium bisulfate Calcium chloride		A	В	A
Calcium hydroxide		A	В	A
Calcium hypochlorite		Α	В1	В
On the Paracid	20%	Α	A	В
Carbolic acid Carbon dioxyde		A	D A1	D B
Carbon monoxide		Α	A2	A2
Carbon oxide		Α	A2	A2
Carbon tetrachloride		A	-	D D
Carbon tetrachloride dry Caustic potash		A	A1	С
Caustic soda				
	20%	Α	Α	A2
	50% 80%	A A1	A	A1 A1
Chloracetic acid	00%	A	B1	D
Chlorine		Α	A2	D
Chlorine anhydrous liquid		A	D D	D D
Chlorine dry Chlorobenzene		В	D	D
Chlorobromomethane		Α	D	D
Chloroform		A1	D	D
Chlorosulfonic acid Chromic acid		Α	D	D
Omornio aciu	5%	Α	A2	С
	10%	Α	A2	С
	30%	A	A1	С
Citric acid	50%	A	D B2	C A
Coconut oil		A	A1	A
Cod liver oil		Α	A1	В
Copper chloride Copper cyanide		A	A1 A2	A1 A
Copper cyanide Copper nitrate		A	A2 A2	- -
Copper sulphate				
	5 %	Α	A2	Α
Com oil	> 5 %	A	A2 B	A
Cottonseed oil		A	B2	A
Cresylic acid		Α	D	D
Cyclohexane		A	D	D
Cyclohexanone		A	D B1	D D

Dichlorobenzene Diethylamine		A D	D	D
Diethylanaghael		A2	D C1	B B1
Diethyleneglycol		A2 A	D	D
Dimethylaniline Dimethylformamide		D	D	C
Diphenyloxide		A1	D	С
Distilled water		Α	A2	С
Ethane		Α	A1	D
Ethanol		Α	С	В
Ethanolamine		A1	D	В
Ether		Α	D	D
Ethyl alcohol		A	С	В
Ethyl bromide Ethyl chloride		A	D	D
Ethylene chlorhydrine		Α	D	С
Ethylene diamine		Α	D	A
Ethylene dichloride		Α	D	D
Ethylene glycol		Α	Α	Α
Ethylene oxide		Α	D	D
Fatty acids		Α	Α	С
Ferric chloride		Α	Α	В
Ferric sulphate		Α	Α	В
Ferrous chloride		Α	A	-
Ferrous sulphate		Α	Α	-
Formaldehyde	40%	Α	Α	_
	100%	A	A	В
Formic acid	10070	A	A1	В
Freon 11		Α	A2	D
Freon 12		Α	A2	D
Freon 22		Α	Α	D
Freon 113		Α	В	D
Freon TF		-	В	D
Fuel oil		В	A2	D
Furane (resin)		Α	Α	D
Furfural		A	D	D
Gasoline		В	A	D
Gelatine Glucose		A	B A2	A
Glycerine		A	A	A
Grease		A	A	D
Hexane		A	B1	D
Hexyl alcohol		Α	A2	В
Hydraulic oil		Α	Α	В
Hydrobromic acid				
	20%	-	B2	D
	100%	Α	A1	D
Hydrochloric acid				
	20%	Α	A2	D
	37%	A	В	В
Hydrogyopio goid	100%	A	D B	D
Hydrocyanic acid Hydrofluoric acid		A	ь	С
Try arona on a dota	20%	Α	В	D
	50%	Α	B1	D
	75%	Α	С	D
	100%	Α	С	D
Hydrogen		Α	A2	С
Hydrogen (dry)		Α	A2	С
Hydrogen gas		Α	A2	С
Hydrogen peroxide	10%	Α	A1	Α
	30%	Α	A1	В
	50%	A	A1	В
Hudragan gulphida	100%	A	A B1	B
Hydrogen sulphide Isobutyl alcohol		A2	A1	A
Isooctane		A	A1	D
Isopropyl ether		A1	В	D
Isopropyl alcohol		A2	A1	A
Jet fuel		Α	С	D
Kerosene		Α	A2	D
Lacquers		Α	D	D
Lactic acid		Α	B1	Α
Lard		Α	A1	В
Lead nitrate		A1	A2	B1
Lead sulfamate		В	В	В
Linseed oil		Α	A2	Α
Magnesium Carbonate		A1	В	A
Magnesium bydrovide		A	B A2	A
Magnesium pitrate		A	A2	-
Magnesium nitrate Magnesium sulphate		A	A1	Α
		A	A2	В
Malic acid		A	С	A1
		A	A	-
Manganese sulphate		В	Α	Α
Manganese sulphate Mercuric chloride		Α	Α	-
Manganese sulphate Mercuric chloride Mercuric cyanide		Α	В	D
Manganese sulphate Mercuric chloride Mercuric cyanide Mercury Methane			A1	Α
Manganese sulphate Mercuric chloride Mercuric cyanide Mercury Methane Methyl alcohol		Α		D
Manganese sulphate Mercuric chloride Mercuric cyanide Mercury Methane Methyl alcohol Methyl chloride		Α	D	
Manganese sulphate Mercuric chloride Mercuric cyanide Mercury Methane Methyl alcohol Methyl ethyl ketone			D	D
Manganese sulphate Mercuric chloride Mercury Methane Methane Methyl alcohol Methyl chloride Methyl ethyl ketone Methyl methacrylate		A A	D A	С
Manganese sulphate Mercuric chloride Mercuric cyanide Mercury Methane Methyl alcohol Methyl chloride Methyl ethyl ketone Methyl methacrylate Methylen chloride		A A - A	D A D	C -
Manganese sulphate Mercuric chloride Mercuric cyanide Mercury Methane Methyl alcohol Methyl chloride Methyl ethyl ketone Methyl methacrylate Methylichloride Methylichloride Methylichloride Methylichloride		A A - A A	D A D	C - D
Manganese sulphate Mercuric chloride Mercury Methane Methyl alcohol Methyl chloride Methyl thethyl ketone Methyl methacrylate Methyl wethyl ketone Methyl in the		A - A A A	D A D D	C - D A
Manganese sulphate Mercuric chloride Mercuric cyanide Mercury Methane Methyl alcohol Methyl chloride Methyl ethyl ketone Methyl ethyl ketone Methylehacrylate Methylène chloride Methylisobutylketone Milk Mineral oils		A A A A A	D A D D A2 B	C - D A C
Manganese sulphate Mercuric chloride Mercuric cyanide Mercury Methane Methyl alcohol Methyl chloride Methyl ethyl ketone Methyl methacrylate Methylichoride Methyl methacrylate Methylichoride Methylichoride Methylichoride		A A A A A	D A D D A2 B	C - D A C A
Manganese sulphate Mercuric chloride Mercury Methane Methyl alcohol Methyl chloride Methyl the thyl ketone Methyl ethyl ketone Methyl ethyl ketone Methyl isobutylketone Milk Mineral oils Monobasic Monochiorobenzene		A A A A A A B	D A D D A2 B A	C - D A C A D
Manganese sulphate Mercuric chloride Mercuric cyanide Mercury Methane Methyl alcohol Methyl chloride Methyl ethyl ketone Methyl ethyl ketone Methylehacrylate Methylène chloride Methylisobutylketone Milk Mineral oils Monobasic Monochlorobenzene Monoethanolamine		A A A A A A B	D A D D A2 B A D	C - D A C A
Malic acid Manganese sulphate Mercuric chloride Mercuric cyanide Mercury Methane Methyl alcohol Methyl chloride Methyl ethyl ketone Methyl methacrylate Methylisobutylketone Milk Mineral oils Monobasic Monochorobenzene Monoethanolamine Mustard Naphta		A A A A A A B	D A D D A2 B A	C - D A C A D
Manganese sulphate Mercuric chloride Mercuric cyanide Mercury Methane Methyl alcohol Methyl chloride Methyl ethyl ketone Methyl ethyl ketone Methylehacrylate Methylène chloride Methylisobutylketone Milk Mineral oils Monobasic Monochlorobenzene Monoethanolamine		A A A A A A B A1 A	D A D D A2 B A D D	C - D A C A D B -
Manganese sulphate Mercuric chloride Mercury Methane Methyl alcohol Methyl chloride Methyl the thyl ketone Methyl ethyl ketone Methyl enloride Methyl isobutylketone Milk Mineral oils Monobasic Monochlorobenzene Monoethanolamine Mustard Naphta		A A A A B A1 A B	D A D D A2 B A D D B	C - D A C A D B - D

Nickel nitrate		A2	Α	- A
Nickel sulphate Nitric Acid		Α	Α	А
	5 - 10 %	Α	A1	С
	20%	Α	A1	D
	50% concentrated	A	B1 B1	D D
Nitrobenzene	Concentrated	A	D	D
Oelic Acid		Α	C2	D
Olive oil		A1	С	D
Oxalic acid		A1	В	В
Ozone Palmitic acid		A A2	B B1	A D
Paraffin		A	В	-
Peanut oil		Α	A1	Α
Pentane		Α	Α	D
Petrol		A A2	В	D
Petroleum Phenol		AZ	D	D
· Honor	10%	Α	C1	D
Phosphoric acid				
	≤ 40 %	Α	В	С
Phosphorus trichloride	> 40 %	A A2	B D	D
Phtalic anhydride		A	D	-
Pine oil		Α	D	D
Pitric acid		Α	D	D
Potassium bichromate		Α	Α	Α
Potassium bromide Potassium carbonate		A	A	A1
Potassium chloride		Α	A	Α
Potassium cyanide solutions		Α	Α	Α
Potassium hydroxide		Α	A1	С
Potassium nitrate		Α	Α	Α
Potassium permanganate		Α	A1	-
Potassium sulphate Propane liquid		A	A2 A1	A D
Propyl alcohol		A	A1	A
Propylene glycol		Α	C1	Α
Pyridine		Α	D	D
Salted water		Α	В	В
Salycilic acid		A2 A	B1 A2	- A1
Sea water Silicone oil		A	A	C
Silver nitrate		Α	A1	A
Soap solutions		Α	Α	Α
Soda (sodium carbonate)		Α	A2	Α
Sodium bicarbonate Sodium carbonate		A	A2 A2	A
Sodium chloride		A	A2	A
Sodium cyanide		Α	A2	Α
Sodium fluoride		A1	A2	-
Sodium hydroxide	200/	^		42
	20% 50%	A	A	A2 A1
	80%	A1	Α	A1
Sodium hypochlorite		Α	В	В
Sodium nitrate		Α	A2	D
Sodium peroxide		Α	B2	D
Sodium phosphate Sodium silicate		A	A1 A2	D A
Sodium sulphate		A	A2	A
Sodium sulfide		Α	A2	Α
Sodium thoisulphate		Α	A2	Α
Soybean oil		A	A1	A
Styrene Styrene		A	B2 D	B
Sugar liquids		Α	-	A
Sulphuric acid				
	< 10 %	Α	A1	С
	10 - 75 %	Α	A1	D
	75 - 100 % concentrated cold	A	D	D D
	concentrated hot	A	D	D
Sulfurous acid		Α	A2	D
Sulphur chloride		Α	C1	С
Sulphur trioxide Synthetic hydraulic oil		A	A	В
Synthetic hydraulic oil Tannic acid		A	A A1	B
Tartric acid		Α	A1	A
Tetrachloroethylene		Α	D	D
Toluene		Α	D	D
Tribasic Trichloroethylene		A	A	A D
Trichloroethylene Tricresilphosphate		A	D	C
Triethylamine		A	В	-
Turpentine		Α	D	D
Unleaded petrol		Α	C2	D
Vinegar Vinyl chloride		A A2	B D	Α
Vinyl chloride Water	<80°C	A	В	В
			l	



*LEGAL UNITS IN THE INTERNATIONAL MEASUREMENT SYSTEM (SI)

Variables		Unit	Customary units		
	Names Symbols		Names	Names and	SI value
	Length		and symbols metre (m)	symbols	
	Wavelength	1	metre (m)		
RY	Wavenumber	s	metre to the power minus one (m ⁻¹)		
GEOMETRY	Surface area	A	square metre (m²)	are (a) hectare (ha)	10 ² 10 ⁴
3E	Cross section	s	square metre (m²)	barn (b)	10 ⁻²⁸
	Volume	V	cubic meter (m³)	litre (L or I)	10 ⁻³
	Plane angle	a	radian (rad)		
	Solid angle	sr	steradian (sr)	. "	
	Mass	m	kilogram (kg)	tonne (t)	10³
	Atomic mass	m _a	kilogram (kg)	4 (4)	10-6
	Mass per unit length	r	kilograms par metre (kg/m)	tex (tex)	10™
MASS	Surface density	$r_{_A}$	kilogramme par mètre carré (kg/m²)		
ΑĀ	Density	r	kilograms par cubic metre (kg/m³)		
	Volume per unit mass	٧	cubic metre per kilogram (m³/kg)		
	Concentration	$r_{_{B}}$	kilograms per cubic metre (kg/m³)		
TIME	Time	t	second (s)		
₽	Frequency	f	hertz (Hz)		
	Velocity	٧	metre per second (m/s)		
	Angular velocity	W	radian per second (rad/s)		
	Acceleration	а	metre per second squared (m/s²)	gal (Gal)	10-2
	Angular acceleration	а	radian per second squared (rad/s²)		
	Force	F	newton (N)		
	Moment of force	М	newton-metre (N.m)		
m	Surface voltage	g	newtons per metre (N/m)		
MECHANICS	Work, energy, quantity of heat	W	joule (J)		
关	Radiant intensity	- 1	watts per steradian (W/sr)		
MEC	Power, radiant flux thermal flux	P F	watt (W)		
	Strain	s	pascal (Pa)	bar (bar)	10⁵
	Pressure	r			
	Dynamic viscosity	h	pascal-second (p.s) ou poiseuille	poise (P)	10-1
	Kinetic viscosity	٧	square metre per second (m²/s)	stockes (St)	10-4

	Variables		Unit	Customary units	
	Names Symbols		Names and symbols	Names and symbols	
	Electric current I		ampere (A)	biot (bi)	10
	Electromotive force	Е	volt (V)		
	Potential difference, voltage				
	Electrical resistance	R	ohm (W)		
~	Electric field strength	Ε	volt per metre (V/m)		
É	Electrical conductance	G	siemens (S)	mho	1
ELECTRICITY	Amount of electricity, electrical charge	Q	coulomb (C)		
H	Electrical capacity	С	farad (F)		
	Self-induction	L	henry (H)		
	Magnetic flux induction		weber (Wb)	maxwell (Mx, M)	10⁴
	Magnetic induction B		tesla (T)	Gamma (g) Gauss (Gs, G)	10 ⁻⁹ 10 ⁴
	Magnetic field strength	Н	ampere per metre (A/m)		
	Magnetomotive force F		ampere (A)		
	Temperature T		kelvin(K) degree Celsius (°C)		
HEAT	Heat capacity entropy	C S	joule per kelvin (J/K)		
出	Specific heat capacity, specific entropy	C S	joule per kilogram kelvin (J/(kg.K))		
	Thermal conductivity	1	watt per metre-kelvin (W/(m.K))		
₽ N	Activity	Α	becquerel (Bq)		
SIN	Exposure	Х	coulomb per kilogram (C/kg)		
NO	Absorbed dose	D	gray (Gy)	rad(rd)	10-2
≥ ₹	Dose equivalent	Н	sievert (Sv)	rem (rem)	10-2
PHYSICAL IONISING CHEMISTRYRADIATION	Quantity of matter	n	mole (mol)		
	Light intensity	- 1	candela (cd)		
	Luminous flux	F	lumen (lm)		
SS	Illuminance	Е	lux (lx)		
OPTICS	Luminance	L	candela per square metre (cd/m²)		
	Optical system vergence		metre to the power minus one (m ⁻¹)		

MAIN CONVERSION FACTORS

Unit	Conversion factor	Unit	Conversion factor
Length (conversion in	nto metres)		
angström (Ä)	1x 10 ₋₁₀	mile	1.609344 x 10₃
light year	9.46073 x 10 ₁₅	mile (nautical mile)	1.852 x 10₃
fermi (fm)	1 x 10 ₋₁₅	pica	4.2175 x 10 ₋₃
foot (ft)	3.048 x 10.1	point (US)	3.515 x 10 ₄
inch (in)	2.54 x 10 ₋₂	rod	5.029 2
micron (m)	1 x 10-6	sigma (s)	1 x 10 ₋₁₂
mil	2.54 x 10 ₋₅	yard (yd)	9.144 x 10-1
Area (conversions inte	o square metres)		
are (a)	1 x 10 ₂	rood	1.01171 x 10₃
circular mil	5.067075 x 10 ₋₁₀	acre	4.04686 x 10 ₃
Volume (conversion i	nto cubic metres)		
barrel (US)	1.58987 x 10 ₋₁	gill (UK)	1.42065 x 10 ₋₄
board foot	2.36 x 10 ₋₃	gill [US](gi)	1.18294 x 10 ₋₄
bushel (UK)	3.63687 x 10.2	liquid pint [US](liq pt)	4.73176 x 10 ₋₄
bushel [US](bu)	3.52391 x 10 ₋₂	liquid quart [US](liq qt)	9.46352 x 10 ₋₄
dry barrel [US](bbl)	1.15627 x 10-1	litre (L, I)	1 x 10-
dry pint [US](dry pt)	5.50610 x 10 ₋₄	minim [UK](min)	5.91939 x 104
dry quart [US](dry qt)	1.10122 x 10 ₋₃	minim [US](min)	6.16115 x 104
fluid ounce [UK](fl oz)	2.84130 x 10 ₋₅	peck (UK)	9.0922 x 10-
fluid ounce [US](fl oz)	2.95735 x 10 ₋₅	peck (US)	8.809768 x 10
gallon [UK](gal)	4.54609 x 10 ₋₃	quart [UK](qt)	1.13652 x 10
gallon [US](gal)	3.78541 x 10 ₋₃		
Plane angle (convers	ion into radians)		
degree (°)	1.745329 x 10 ₋₂	minute (')	2.908882 x 10-4
grade (gr)	1.570796 x 10 ₋₂	second (")	4.848137 x 10-
Time (conversion into	seconds)		
hour (h)	3.6 x 10₃	minute (min)	60
day (d, j)	8.64 x 10 ₄		
Mass (conversion inte	o kilograms)		
cental	4.53592 x 10	ton (ton)	1.016047 x 10s
long ton (US)	1.016047 x 10₃	tonne (t)	1 x 10
ounce (oz)	2.834952 x 10 ₋₂	troy ounce	3.11035 x 10-
pound (lb)	4.535924 x 10 ₋₁	troy pound	3. 73242 x 10-
quintal (q)	1 x 10 ₂	unité de masse atomique (u)	9.07185 x 10a
short ton (sh tn)	1.66054 x 10 ₋₂₇		
Velocity (conversion i	nto metres per se	cond)	
International knot, knot	5.144 44 x 10 ₋₁		

Unit Co	onversion factor	Unit C	onversion factor
Force (conversion into i	newtons)		
dyne (dyn)	1 x 10 ^{.5}	pound-force (lbf)	4.44822
kilogram-force (kgf)	9.80665	poundal (pdl)	1.38255 x 10 ⁻¹
pound (p)	9.80665 x 10 ⁻³		
Work, energy (conversion	on into joules)		
british thermal unit (Btu) (Intern Table)	1.055056 x 10 ³	kilogrammetre (kgm)	9.80665
calorie I.T. (cal I.T)	4.186 8	therm	1.055056 x 108
calorie 15°C (cal15)	4.185 5	thermie (th)	4.1855 x 10 ⁶
electronvolt (eV)	1.60218 x 10 ⁻¹⁹	thermochemical calorie (calth)	4.184
frigorie (fg)	- 4.1855 x 10 ³	watthour (Wh)	3.6 x 10 ³
Power (conversion into	watts)		
metric horse power	7.354 99 x 10 ²	var (var)	
mechanical horse power [UK]	7.457 0 x 10 ²		
Strain and pressure (co	nversion into p	ascals)	
normal atmosphere (atm)	1.013 25 x 10 ⁵	inch of mercury (inHg)	3.386 39 x 10 ³
technical atmosphere (at)	9.806 65 x 10 ⁴	millimetre of water (mmH20)	9.806 65
bar (bar)	1 x 10 ⁵	millimetre of mercury (mmHg)	1.333224 x 10 ²
foot of water (ftH20)	2.989 07 x 10 ³	pound-force per square inch (psi)	6.894 757 x 10 ³
inch of water (inH20)	2.490 89 x 10 ²	torr (Torr)	1.333 224 x 10 ²
Magnetomotive force (c	onversion into	amperes)	
gilbert (Gb)	7.957 7 x 10 ⁻¹		
Quantity of electricity,	electrical charg	ge (conversion into could	ombs)
ampere-hour (Ah)	3.6 x 10 ³	franklin (Fr)	3.335 64 x 10 ⁻¹⁰
farafay (F)	9.648 70 x 10 ⁴		
Activity (conversion into	becquerels)		
curie (Ci)	3.7 x 10 ¹⁰		
Exposure (conversion in	ito coulombs p	er kilogram)	
röntgen (R)	2.58 x 10 ⁻⁴		



LIQUIDS HEATING (NOTES AND FORMULAE)

PHYSICAL CHARACTERISTICS OF THE MAIN LIQUIDS

LIQUIDS	DENSITY	Solidific. TEMP.	Boiling TEMP.	Ср	Heat of vaporis.
	kg/dm3	°C	°C	K.Cal/kg/°C	K.Cal/kg
Acetone	0,814	- 95	57	0,53	124,5
Acetic acid	1,07	17	118	0,51	117
Hychloridric acid	1,2	-114	83	0,60	97,5
Formic acid	1,23	8,4	100,7	0,39	120
Nitric acid	1,52	-42	86	0,66	115
Sulfuric acid at 66° B	1,80	10	330	0,33	123
Ethyl alcohol	0,80	-130	78	0,68	210
Methyl alcohol	0,80	-97,8	65	0,60	269
Ammonia	0,82	-78	-33,4	1,1	327
Benzene	0,87	5	80	0,45	-94
Beer	1	2		1	
Bromine	3	-7	58,8	0,11	43,7
Chloroform	1,48	-63	61	0,23	60
Methyl chloride	1,33	-96	40	0,60	95
Water	1	0	100	1	539
Turpentine	0,86			0,42	
Ether	0,74	-117	35	0,54	90
Freon 12	1,33		-30	0,20	40
Glycerine	1,27	17	290	0,58	
Mineral oil	0,84			0,50	
Paraffin oil	0,88			0,52	
Castor oil	0,96			0,43	68
Milk	1,03			0,94	
Methacrylate	0,9			0,25	
Mercury	13,6	-39	358	0,033	73
Paraffin	0,8			0,45	
Tetrachlorethylene	1,6	-20	120	0,22	52
Petroleum	0,89			0,50	
Phenol	1,08	41	182	0,56	
Carbon disulphide	1,27	-108	46	0,23	90
Carbon tetrachloride	1,63	-23	76,8	0,21	45
Toluene	0,87	-95	110,6	0,39	
Trichlorethylene	1,49	-73	87	0,23	57,3
Wine	0,99			0,90	
Vinegar	1,02			0,92	
Honey	1,395 to 1,445			0,6 to 0,65 (liquid) 0,65 to 0,70 (solid)	

Metals, liquids, air

	ТЕМР.	Thermal conductivity coefficient 1		Average specific heat		
	°C	Kcal.h	W	Kcal./Kg		
		m°C	m°C	- °C	J/Kg°C	
Metals						
Pure aluminium	20°	197	228	0,22	921	
Steel (c =1,5)	20°	45	52	0,115	481	
Pure copper	20°	332	385	0,094	393	
Brass	20°	63	73	0,092	385	
Zinc						
Various material						
Asbestos	20°	0,13	0,15	0,20	837	
Asphalt	20°	0,80	0,93	0,22	921	
Concrete (2000 Kg/m³)	20°	0,80	0,93	0,22	921	
Bitumen	20°	0,14	0,16	0,15	628	
Solid bricks	20°	0,42	0,49	0,215	900	
_		à 0,60	à 0,70			
Cement mortar	20°	0,44	0,51	0,22	921	
Plaster rendering (1200 Kg/m³)	20°	0,37	0,43	0,273	1143	
Liquids						
Alcohol	20°	0,15	0,17	0,56	2344	
		at 0,20	at 0,23			
Benzol	20°	0,12	0,14	0,42	1758	
Heavy fuel	20°	0,116	0,135	0,48	2010	
Petroleum	20°	0,13	0,15	0,50	2093	
Water	0°	0,477	0,553	1,005	4207	
	20°	0,505	0,586	0,999	4182	
	60°	0,562	0,652	0,998	4177	
Light fuel oil						
(domestic) d = 0,846	20°			0,48		
Steam						
Saturated water at constant pressure	100 to 270°	-	-	0,4639	1942	
	100 to 440°	-	-	0,4713	1973	
	110 to 620°	-	-	0,4717	1975	
Superheated steam						
46	150°	-	-	0,16	1925	
1 bar	250°	-	-	0,468	1959	
1 bar	350° 450°	-	-	0,477	1997 2034	
1 bar	450° 550°	-	-	0,486 0,495	2034	
4 bars	150°	-	-		2193	
4 bars	350°		-	0,524 0,490	2193	
4 bars	550°			0,490	2168	
Air	330	_	_	0,510	2100	
Air à	20°	0,0216	0,025	0,240	1005	
	50°	0.0232	0.027	0.241	1008	
	100°	0,0259	0,030	0,242	1013	
	200°	0,0314	0,036	0,244	1021	
	250°	0,0336	0,039	0,245	1026	
Polyol d = 1,1				0,525	2200	
Isocyanate d = 1,1				0,332	1390	

Notes:

Aqueous solutions have a specific heat that varies between that of water for very weak concentrations and the specific heat of the substance for strong concentrations.

All oils have a specific heat of approximately 0.5.

Boiling temperature and solidification temperature vary with pressure. Heat of vaporisation varies with temperature.

For water, Régnault's formula is applied: L = 606,5 - 0,695 T, which gives for T= 100°: 537 Kcal/kg.

* SPECIFIC WEIGHTS AND DENSITIES OF GASES

in g/dm³, AS COMPARED WITH AIR AT 0°C and 760 mm Hg

GAZ	Specific weight	Density	GAZ	Specific weight	Density	GAZ
Acetylene	1,173	0,906	Chlorine	3,219	2,49	Krypton
Hydrobromic acid	3,5035	2,71	Ethyl chloride	2,87	2,219	Methane
Hydrochloric acid	1,6393	1,268	Methyl chloride	0,991	0,766	Neon
Hydrofluoric acid	0,922	0,713	Nitrosyl chloride	2,9863	2,31	Carbonyl chloride
Hydriodic acid	5,688	4,4	Cyanogen	2,3348	1,806	Nitrous oxide
Hydroselenic acid	3,67	2,84	Dimethylamine	0,6804	0,526	Nitric oxide
Hydrogen sulphide	1,5378	1,1895	Ethane	1,3566	1,057	Carbon monoxide
Air*	1,2928	1	Ethylene	1,264	0,975	Oxygen
Allylene	1,786	1,381	Fluorine	1,635	1,264	Carbon oxygen sulphid
Ammoniac	0,7718	0,597	Silicon tetrafluoride	4,684	3,62	Ozone
Carbon dioxide*	1,9779	1,53	Producer gas	1,141	0,893	Chlorine dioxide
Sulphur dioxide	2,9269	2,264	Natural das (processed)	0,74	0,57	Phosgene
Argon	1,7828	1,38	Helium	0,1768	0,1368	Propane
Nitrogen	1,2515	0,968	Hydrogen	0,08982	0,06948	Nitrogen protoxide
Nitrogen dioxide	1,3402	1,0367	Arsine	3,484	2,695	Carbon disulphide
Bromine	7,5887	5,87	Hydrogen phosphide	1,529	1,18	Xenon
n-Butane	2,5985	2,01	Hydride-silicon	1,44	1,11	

3,6431

0,7168

0,8713

4,47

1,9781

1.340

1,2514

1.4289

2,71

2.1434

3,01

4,5313

1,966

1,9779

3,4

5,8564

2,818

0,554

0,674

3,46

1,53

1.036

0,968

1.1053

2,10

1.658

2,33

3,505

1,52

1,53

2,63

4,53



GENERAL CONDITIONS OF SALE

1. APPLICATION OF THE GENERAL CONDITIONS OF SALE - CONTESTABILITY

In accordance with the provisions of the Law of 2 August 2005, these FLEXELEC Conditions of Sale are integral together with the current price list and relevant regulations or recommendations, as circulated periodically and available to every customer in conjunction with his order requirements. These General Conditions of Sale shall be forwarded or the current presented to each purchaser to enable that party to place an

Consequently, the act of placing an order implies the purchaser's full, unreserved adherence to these General Conditions of Sale to the exclusion of all other documents such as brochures and catalogues issued by the vendor, which are only of an indicative

Unless formally accepted in writing by the vendor, no special condition may prevail over the General Conditions of Sale. In the absence of express acceptance, no contrary condition may be raised in objection by the purchaser, regardless of the time when it may have been brought to its knowledge. Should the vendor not avail itself of any one of these General Conditions of Sale at a given time, this may not be interpreted

as constituting renunciation of availing itself of any of the aforementioned conditions whatsoever at a later date

2. ORDERS
Orders are final only when they have been confirmed in writing by the vendor in the form of an acknowledgement of receipt, unless otherwise stipulated.

thiese subjusted. The vendor is only bound by orders taken by its representatives or employees subject to signed, written confirmation.

Benefit from the order is personal to the purchaser and may not

be transferred without the vendor's agreement.

3. CHANGING AN ORDER

Any change or cancellation of an order requested by the purchaser may be taken into consideration only if it is received in writing prior to shipment of the products.

At the vendor's discretion, amendments or cancellations shall give rise to additional invoicing or the payment of penalties equal to 25 % of the amount of the initial order. If the vendor does not accept the change or cancellation, any

advance payments made will not be returned.

4 DELIVERY - GOODS DELIVERED

4. DELIVERY - GOODS DELIVERED

The vendor reserves the right to make any modifications that he deems appropriate for his goods at any time, and reserves the right to modify the models defined in his brochures or catalogues without providing prior notice and without any obligation to modify products either delivered previously or for which the models into prefix in the products. which an order is pending.

5.1. TERMS

Delivery is carried out either by directly delivering the product to the purchaser, or by delivering it to a forwarding agent or carrier at the vendor's warehouses. The purchaser undertakes to take delivery within 8 days

of notice of the goods' availability being provided. Once this period has elapsed, the vendor may either consider the order to be cancelled and the sale to be unilaterally terminated by the purchaser, or storage costs will be taken into account.

5.2. DELIVERY TIMES

Deliveries are made only depending on availability and following the sequence in which orders arrive. The vendor is allowed to make either full or partial deliveries.

The delivery times are indicated as precisely as possible, but depend on what options the vendor has in terms of procurement and transport.

Should deliveries take longer than the delivery time stated, this shall not give rise to damages, deductions or the cancellation of orders in progress. Nevertheless if, one month after the indicative delivery date, the goods have not been delivered for any reason other than force majeure, the sale may then to any teason order train to the majerue, the sale may trent be cancelled at the request of either party; the purchaser shall have his advance payment returned, but shall not be eligible for any other compensation or damages.

The following are considered to be cases of force majeure which release the vendor from his obligation to deliver: war, the following the considered to the case of the considered to the case of the considered to the case of the case of

which release the vendor from his obligation to deliver. wat, riots, fires, strikes, accidents, or it being impossible for the vendor to obtain procure supplies.

The vendor shall, within an appropriate time, keep the purchaser abheast of the cases and events listed above. In any case, delivery within the delivery times may be made only out if the purchaser has furfilled his obligations towards the

vendor, for whatever reason.

5.3. COSTS

For all deliveries in metropolitan France, the goods are deliverable carriage-paid for any shipment over the value of 750 € before tax.

750 € before tax.

For shipments under the value of 750 € H.T., before tax, the goods shall be delivered carriage paid in advance. International sales shall be subject to the Incoterm selected and specified by the parties. Should no Incoterm have been selected, the sales are deemed to be EX WORKS.

5.4. RISKS

Goods travel at the recipient's risk, that party being responsible for making any observations required in the event of damage or short shipment as well as for confirming reservations stated via a deed prepared out of court or via a registered letter with acknowledgement of receipt from the carrier within three days of receipt of the merchandise.

6. RECEPTION

Without prejudice to the provisions to be made in relation to the carrier, compliants regarding conspicuous defects, or non-compliance of the goods delivered with the goods ordered or the dispatch note, must be made in writing within 48 hours of the arrival of the goods.

It will be the purchaser's responsibility to provide any supporting documentation regarding the real nature of thedefects or anomalies noted. That party shall grant the vendor every leeway

for the purpose of assessing these defects and setting them right, and shall refrain from intervening himself, or from asking any third party to intervene for this purpose. For goods sold in packaging, the weights and measurements upon departure shall

be valid for ascertaining the quantities delivered.
The lengths invoiced shall be the ones actually delivered. When they are subject to special manufacturing, they may differ from the quantities ordered by 10% without this providing grounds for being contested by the purchaser.

7. REPLACEMENT

7.1. TERMS

Non-compliant or spoilt goods can be replaced.
Returns shall be subject to formal prior agreement between

the vendor and the purchaser.

Any goods returned without this agreement would be held for the purchaser and would not lead to a credit being drawn up. The costs and risks involved in such a return shall always be borne by the purchaser.

Merchandise that is returned shall be accompanied by a return slip attached to the package and such merchandise must be in the condition it was in when delivered.

7.2. CONSEQUENCES

In the event of a conspicuous defect or non-compliance of the goods delivered, duly noted by the vendor under the conditions set out hereinabove, the purchaser may obtain a free replacement, or a refund for the goods at the vendor's discretion, to the exclusion of any compensation or damages

8. WARRANTY FOR CONCEALED DEFECTS

8.1. SCOPE

Goods are guaranteed against concealed defects in pursuance of Article 1641 and subsequent articles in the Civil Code for a period of one month counting from the delivery date.

The vendor's warrantee is limited to defects that are inherent to the goods sold and which existed on the day on which they were sold. The vendor's liability cannot be invoked in the event of abnormal use of the goods or failure to follow safety rules, or abnormal use of the goods or failure to follow safety rules, and notably responsibility transfers to the end user in the case of orders where installation and end use do not follow the FLEXELEC recommendations for installation and use. Under this warranty, the only obligation incumbent on the vendor shall be free replacement or repair (vendor's choice) of a product or component recognised as being defective by his departments. To benefit from the warranty, all products must be submitted to the vendor's after-sales service beforehand, which must provide its approval for any replacement to be provided. Any carriage costs shall be borne by the purchaser

8.2. EXCLUSIONS

8.2. EXCLUSIONS
The warranty shall not apply to conspicuous defects.
Faults and deterioration due to normal wear and tear or an external accident (incorrect assembly or installation, poor storage conditions, abnormal use, etc.), or due to a modification of the goods which was neither foreseen or specified by the vendor shall also be excluded.

With the exception of orders with particular specifications where the prices are determined by quotation, FLEXELEC products are subject to the list price currently in force as confirmed by simple notification. Prices are net, before tax. Unless otherwise agreed, any request for the provision of additional services such as studies, engineering, test reports, actions acceptance, approval procedures or miscellaneous certificates shall be subject to additional invoicing by the vendor which is separate from the cost of the products sold. The payment currency shall be the Euro unless otherwise stipulated.

Any tax, duty or other provision of service to be paid for in pursuance of French regulations or the regulations of an importing country or a transit country shall be borne by the

Unless the vendor provides written agreement, carriage costs shall always be borne by the purchase

10. INVOICING

An invoice shall be drawn up for each delivery and issued when it is made, unless a summary invoice which refers to several delivery slips that have been issued is drawn up.

11. PAYMENT

11.1. TERMS

Unless otherwise agreed, payments shall be made within 30 days of the invoice date.

In the event of deferred payment, for the purposes of this article, a payment does not constitute the mere presentation of a commercial paper or cheque implying an obligation to pay, but settlement thereof by the agreed deadline.

11.2. ADVANCE PAYMENT

The vendor reserves the option of making the order subject to an advance payment.

11.3. LATE PAYMENT OR NON-PAYMENT

In the event of late payment, the vendor may suspend all orders in progress without prejudice to any other course

Any sum not paid by the due date featured on the invoice shall lead to the application of penalties to a sum equal to one and a half times the legal interest rate.
These penalties shall be payable when the vendor so

requests.

In the event of non-payment, if forty-eight hours elapse after

notice has been provided without any result, the sale shall automatically be cancelled should the vendor deem fit to do automatically be cancelled should the vendor deem fit to do so. The vendor may institute summary proceedings to request the return of the goods, without prejudice to any other damages. Cancellation shall apply not only to the assimilable to order in question but also to any prior orders that are unpaid, whether or not deliveries have been made or are being delivered, and whether or not payment for them is due.

In the event of payment using a commercial paper, failure

to return the paper shall be considered to constitute refusal of acceptance comparable to failure to pay. Likewise, when payment is staggered, non-payment of a single installment shall lead to all of the debt becoming immediately payable without need to provide notice of this.

In all the above cases, the sums that may be due for other deliveries, or for any other reason, shall become payable immediately if the vendor does not opt to cancel the relevant orders.

The purchaser shall provide compensation for all expenses incurred due to the disputed recovery of sums owed, including the professional fees for legal officials.
Under no circumstances may payments be suspended or be

subject to any compensation whatsoever without the vendor's prior agreement in writing. Any partial payment shall be attributed firstly to the non-preferential part of the debt, and then to the sums that have been outstanding for the longest.

11.4 REQUIREMENT OF GUARANTEES OR PAYMENT

The vendor reserves the option of requiring guarantees, a cash payment, or payment via a bill payable on sight before executing the orders received, notably for international

12. TRANSFER OF RISKS

The transfer of risks for products, even for a sale that is agreed to on a carriage-paid basis, shall occur as of shipment from the vendor's warehouse.

In particular, this means that merchandise shall travel at the purchaser's risk, with that party being responsible for stating any reservations or instituting any proceedings against the carriers responsible in the event of damage, losses or short shipment.

13. RETENTION OF OWNERSHIP

The goods covered by this contract are sold subject to retention of ownership: transfer of ownership is conditional on the purchaser providing full payment of the price by the agreed deadline.

In the event of failure to pay by the deadline, the vendor shall take the merchandise of which he remains the owner back into his possession and may, at his discretion, choose to terminate the contract via a registered letter sent to the purchaser.

The purchaser shall refrain from any conversion, incorporation or assembly of the merchandise before paying for it.

The purchaser must retain the merchandise sold subject to retention of ownership in such a manner that it cannot get mixed up with merchandise of the same nature from other vendors

14. PACKAGING

Unless otherwise agreed, consignment of the cable drums is invoiced for at the same time as the cables (based on the professional rate in force). A refund is provided for this subject to deduction of a fixed fee if the cable drums are returned carriage-paid and in good condition within a maximum period of 3 months. Beyond this period, the vendor may apply a rental fee of 2.5 % of the price per month.

Packaging and cable drums bearing the vendor's trademark may only be used for his products and may not be used for anyone else's products under any circumstances. Any breach of this rule shall render the party responsible subject to prosecution and the payment of damages.

15. INDUSTRIAL PROPERTY

All equipment, models, plans, specifications, technical documents, assembly instructions, user manuals and other items of information provided by the vendor shall remain his property at all times.

The purchaser may not claim any ownership whatsoever over the equipment, models, plans and specifications and other items of information and may not use them outside the context of the sales contract under any circumstances.

The purchaser shall refrain from reproducing the Vendor's

All the industrial property rights relating to results stemming from the execution of the order shall remain the vendor's property without any time limits or geographical limits.

16. CONFIDENTIALITY

The Purchaser shall consider any information given, technical formula, or concept it may obtain knowledge contract to be strictly confidential and shall refrain from divulging

For the purposes of applying this clause, the purchaser shall be responsible both for himself and his employees. However the purchaser shall not be held responsible for any disclosure if the items divulged were in the public domain or if he had knowledge or them or obtained them from a third party by legitimate means. Likewise, the vendor undertakes to keep any information he may have had available in the course of executing this contract strictly confidential and not to divulge it to anyone whatsoever either during execution of the agreement or following its completion.

17. COMPETENCE - APPLICABLE LAW

In the event of litigation of any sort or a dispute regarding the formation or execution of the order, the courts at Thiers - France alone shall be competent, unless the vendor prefers to submit his case to any other competent jurisdiction.

This clause applies even in the case of summary proceedings,

incidental claims, or in the event of there being several defenders or the introduction of third parties, regardless of the method and terms of payment, no clauses assigning jurisdiction which may exist in purchasers' documents being able stand in the way of the application of this clause. The applicable law is French law..



FLEXIBLE HEATING CABLES AND ELEMENTS

TEMPERATURE MAINTENANCE SYSTEMS



headquarters and main factory

10, rue des frères Lumière - Z.A. du Bois Rond 69720 ST BONNET DE MURE - FRANCE Tel.: + 33 (0)4.72.48.30.90 E-mail: flexelec@omerin.com www.flexelec.com

PLEXELEC Dept
OMERIN ASIA Pte Ltd
51 Goldhill Plaza #08-11
SINGAPORE 308900
Tel.: + 65.6255.4778
Fax: + 65.6255.4779 E-mail: sales@omerin.com.sg

FLEXELEC (UK) Ltd
Unit 11 Kings Park Industrial Estate
Primrose Hill - KINGS LANGLEY
Hertfordshire - WD4 8ST - UK
Tel.: + 44 (0) 1923.274477
Fax: + 44 (0) 1923.270264
E-mail: sales@omerin.co.uk

FLEXELEC Dept
OMERIN GmbH Buchwiese 16
D-65510 IDSTEIN - GERMANY
Tel.: + 49 (0) 6126.94.31-0
Fax:+ 49 (0) 6126.83.99 E-mail: omeringmbh@omerin.com